

Credit Card Transaction Report

Revenue
56.5M

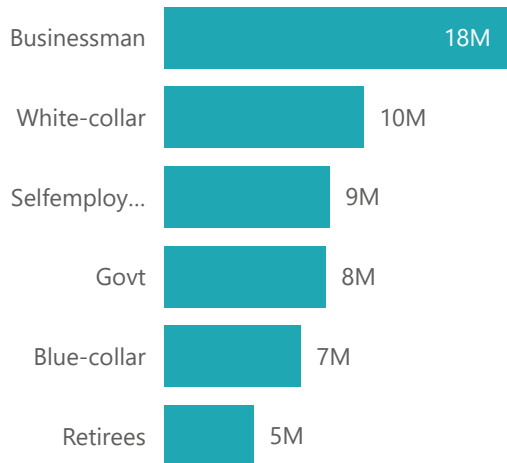
Amount
45.5M

Interest
8.0M

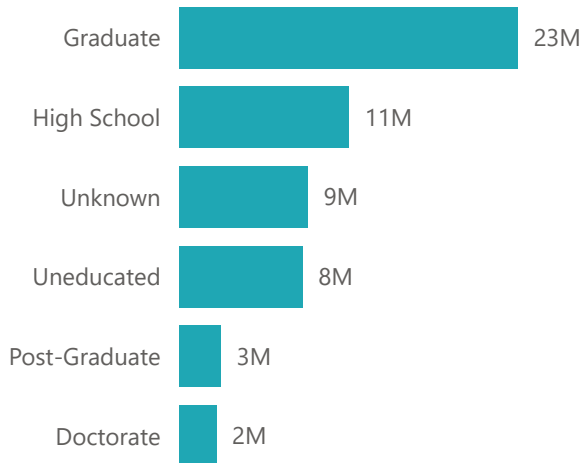
Count
667.2K

card_category	Sum of Revenue	Sum of total_trans_amt	Sum of interest_earned
Blue	47188612	37840749	6614173
Silver	5659109	4647596	821923
Gold	2533682	2091362	384755
Platinum	1135608	953314	161629
Total	56517011	45533021	7982480

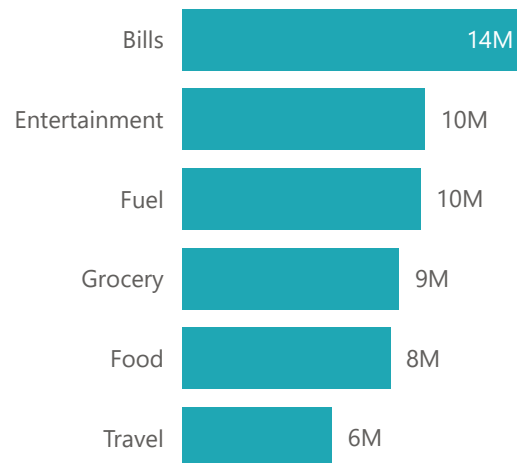
Revenue by Customer Job



Revenue by Education



Revenue by Expenditure Type



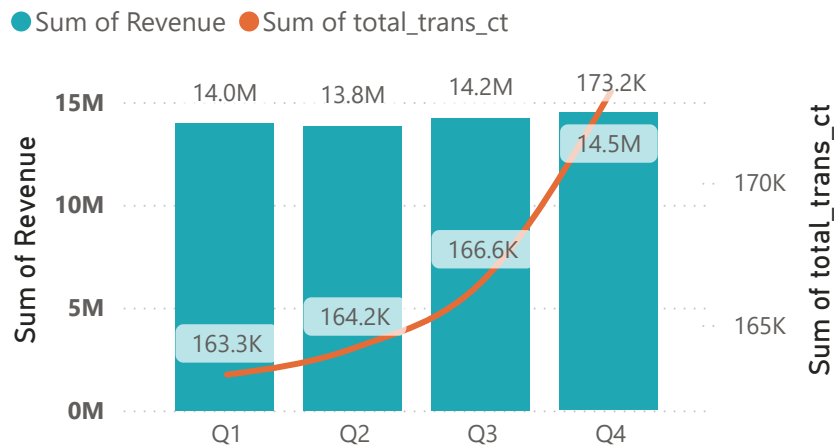
Q4

Q3

Q2

Q1

Qtr Revenue and total trans count



week_start_date

All

F

M

Gold

Silver

Blue

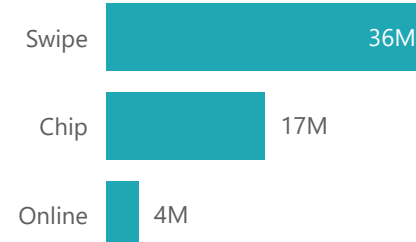
Platinu...

Low

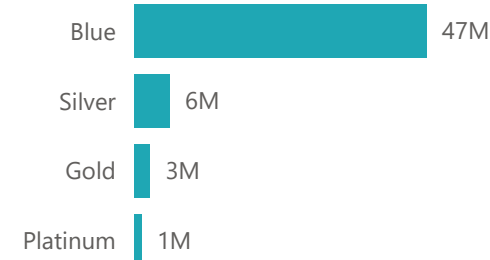
Med

High

Revenue by Use Chip



Revenue by Card Category



Credit Card Customer Report

Q4

Q3

Q2

Q1

week_start_date

All

Revenue

56.5M

Income

587.6M

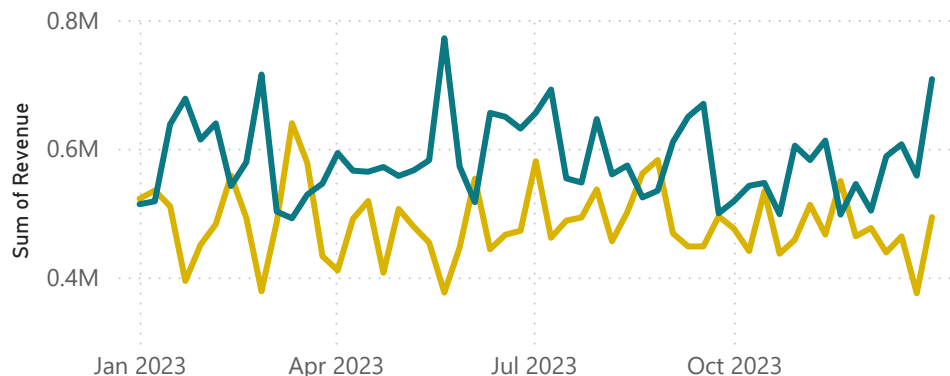
Interest

8.0M

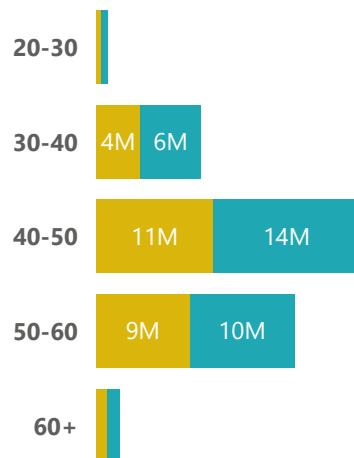
CSS

3.19

Revenue by Week



Revenue by Age



M

31M

F

26M

Swipe

Online

Chip

Gold

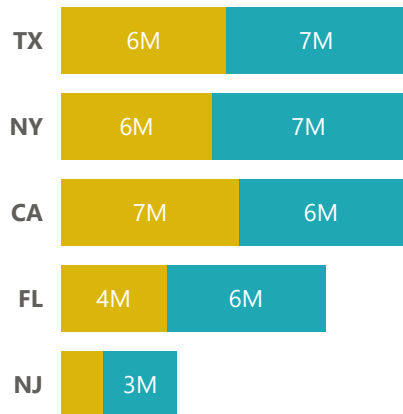
Silver

Blue

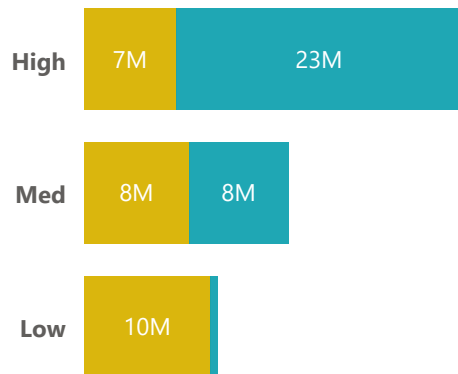
Platinum

customer_job	Sum of Revenue	Sum of income	Sum of interest_earned
Businessman	17697472	190350431	2584604
White-collar	10283124	105618475	1464691
Govt	8335534	90834727	1182231
Selfemployed	8542826	77659931	1141510
Blue-collar	7040606	73516911	967751
Retirees	4617448	49619308	641692
Total	56517011	587599783	7982480

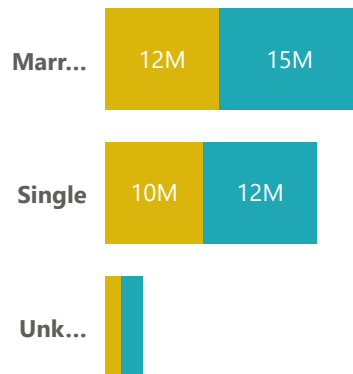
Top 5 States



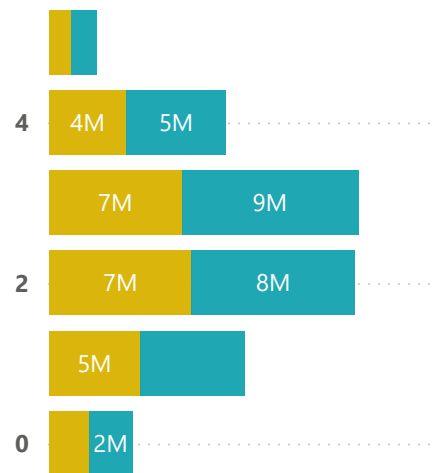
Revenue by Income



Revenue by Martial Status



Revenue by Dependent



Revenue by Education

