

# ROAD ACCIDENT ANALYSIS

Road Surface Conditions

All

Weather Conditions

All

Total CY Casualties

195.7K

-11.9%

Total CY Accidents

144.4K

-11.7%

CY fatal casualties

1549

-35.6%

CY serious casualties

18.8K

-14.5%

CY slight casualties

124.1K

-10.8%

Casualties by Vehicle Type



Agricultural

399



Bike

15610



Bus

6573



Car

155804



Other

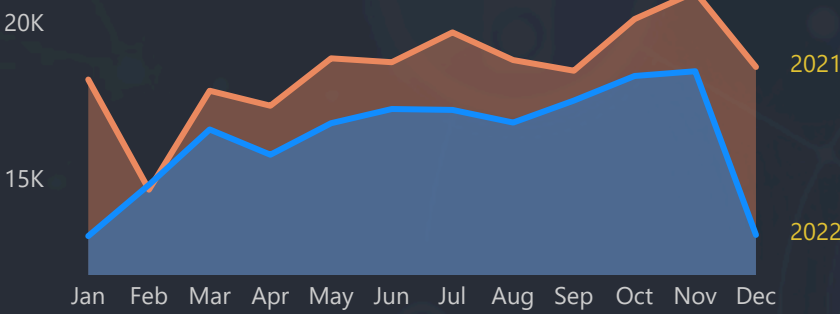
1446



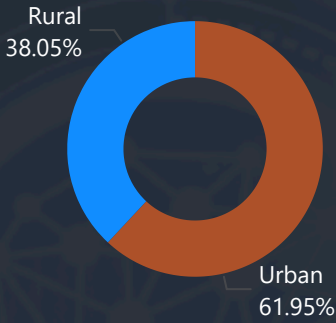
Van

15905

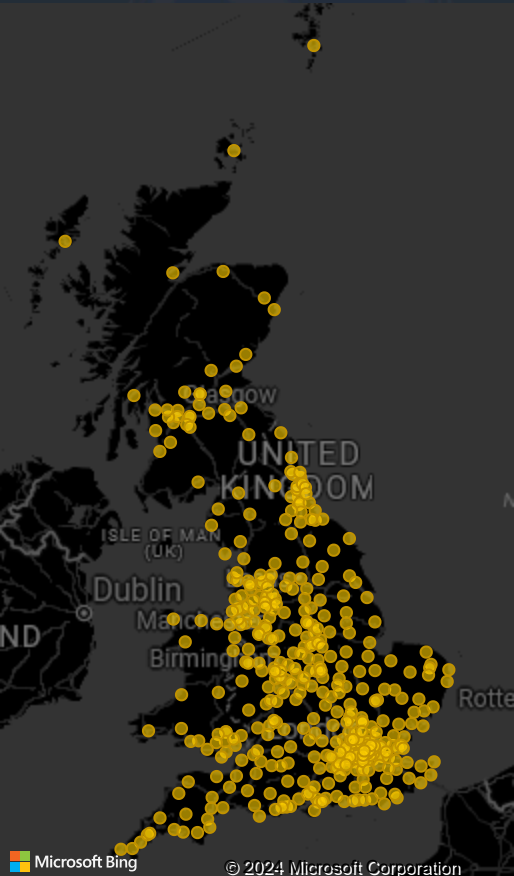
CY Casualties Vs PY Casualties Monthly Trends



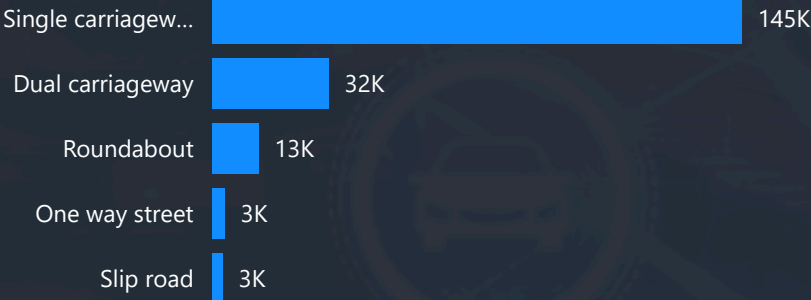
CY casualties by Urban/Rural



Casualties By Location



Casualties by Road Type



CY casualties by Light Conditions

