

2019 Nigerian Presidential Election Analysis

Key Insights & Voting Patterns

By Udochi Ogbonna



Introduction

- **Objective:** To provide insights into the 2019 Nigerian Presidential Election.
- **Overview:** Summary of key metrics including total votes, turnout, and geopolitical voting patterns.
- **Purpose:** To enhance understanding and foster informed discussions among stakeholders.

Election Summary

- **Key Parties & Results:**

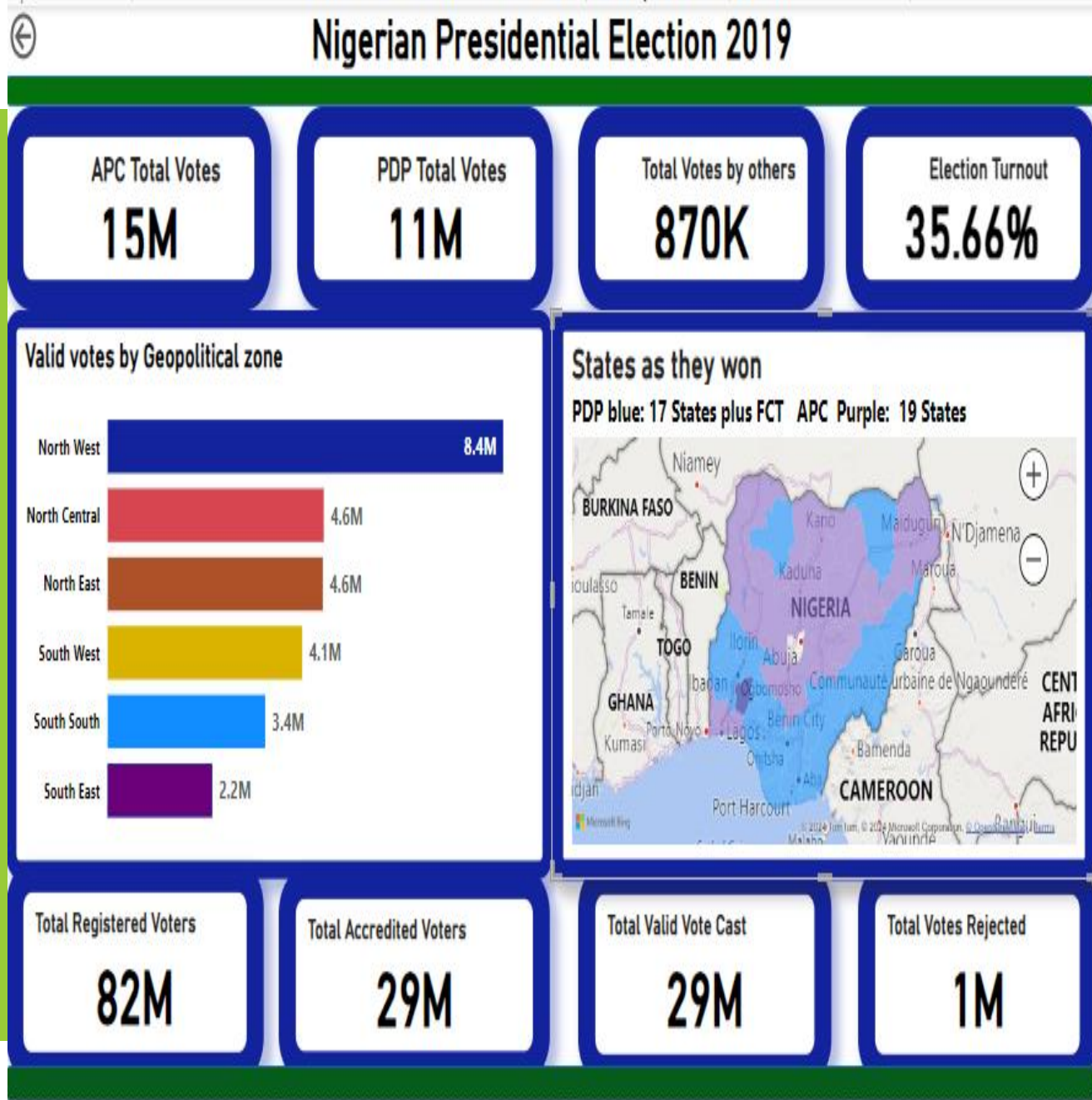
APC (All Progressive Congress): 15 million votes (Winner)

PDP (People's Democratic Party): 11 million votes

Other Parties: 870,000 votes

- **Total Votes Cast: 29 million (valid)**

Election Summary on Dashboard



Election Summary on Dashboard

Nigerian Presidential Election 2019

APC TOTAL VOTES

15,191,847

PDP TOTAL VOTES

11,262,978

OTHER TOTAL VOTES

869,758

TOTAL REJECTED VOTES

1,289,607

TOTAL REGISTERED VOTERS

82,344,107

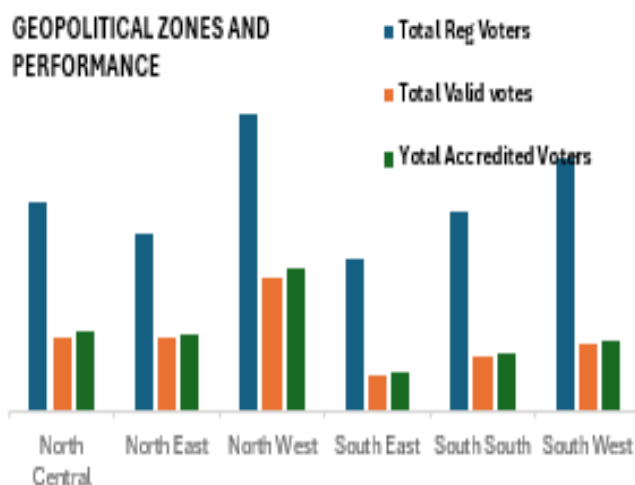
TOTAL ACCREDITED VOTERS

29,364,209

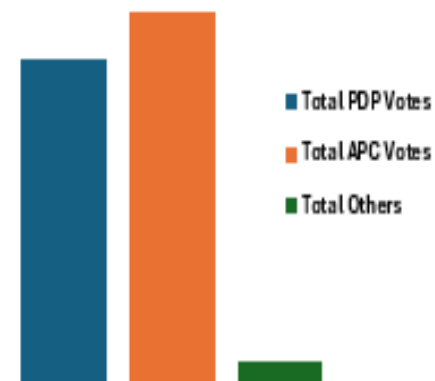
TOTAL VALID VOTES

27,324,583

GEOPOLITICAL ZONES AND PERFORMANCE



TOTAL VOTES BY POLITICAL PARTY



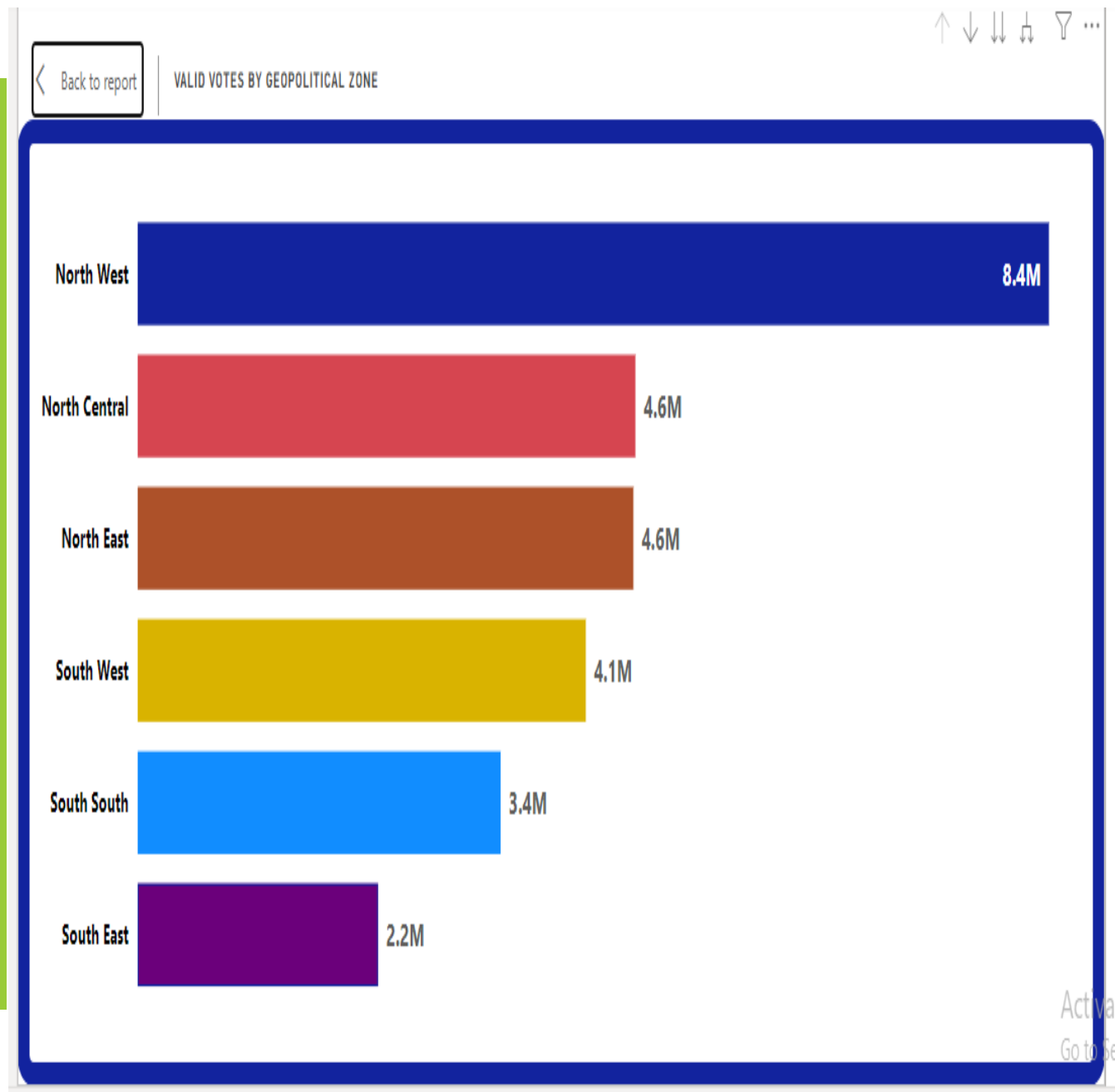
Voter Participation

- **Voter Turnout: 35.66%**
- **Registered Voters: 82 million**
- **Accredited Voters: 29 million**
- **Rejected Votes: 1 million**

Geopolitical Zone Voting Breakdown

- **North - West:** 8.4 million votes
- **North - Central:** 4.6 million votes
- **North- East:** 4.6 million votes
- **South - West:** 4.1 million votes
- **South - South:** 3.4 million votes
- **South - East:** 2.2 million votes

Geopolitical Zone Voting Breakdown

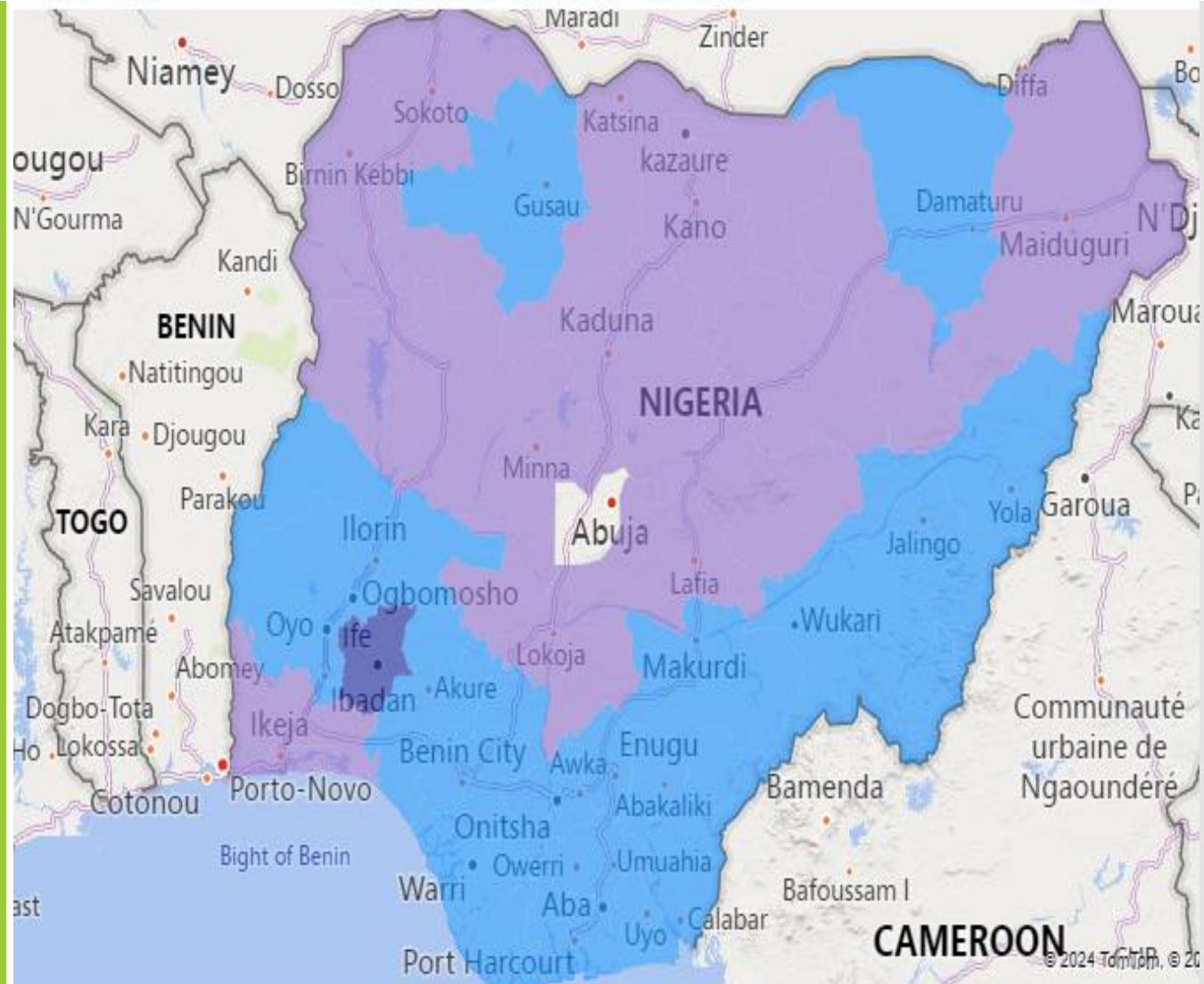


Regional Highlights

- **Highest Voter Turnout:** North - West (8.4 million votes)
- **Lowest Voter Turnout:** South - East (2.2 million votes)
- **Insights:**
 - The northern regions contributed significantly to APC's lead.
 - South-South and South-East regions showed lower voting numbers.

STATES AS THEY WON PDP BLUE: 17 STATES PLUS FCT APC PURPLE: 19 STATES

Election Turnout Map



- APC won 19 States (highlighted in purple)
- PDP won 17 States + FCT, Abuja (highlighted in blue)

Voter Distribution by Party

- APC: 15 million votes
(57% of total votes)
- PDP: 11 million votes
(42% of total votes)
- Others: 870,000 votes
(1% of total votes)

Key Insights Summary

- **Winning Party:** APC with a total of 15 million votes.
- **Second Leading Party:** PDP with 11 million votes.
- **Overall Turnout:** 35.66%
- **Geopolitical Influence:** APC dominated in 19 states, while PDP won in 17 states + FCT.

Conclusion & Discussion

- **Election Trends:**
 - The northern zones showed higher voting engagement.
 - APC had stronger support in states with higher voter turnout.
- **Questions & Discussion:**
 - Open for discussion on election patterns and potential next steps for data use in public transparency.

**Thank
you.**