

# Credit Card Transaction Report

Week\_Start\_Date

All

Q4

Q3

Q2

Q1

Revenue

55M

Total Interest

7.8M

Amount

45M

Count

655.7K

M

F

Blue

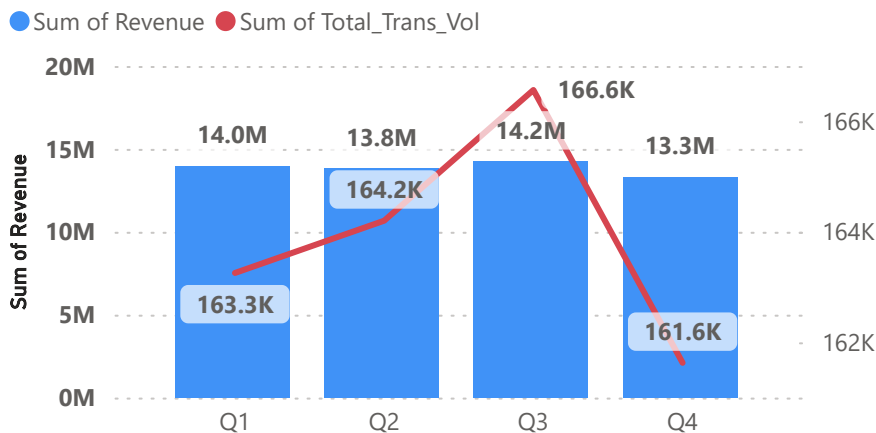
Gold

Silver

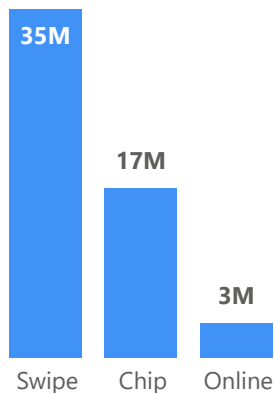
Platinum

Card_Category	Sum of Revenue	Sum of Total_Trans_Amt	Sum of Interest_Earned
Platinum	1135608	953314	161629
Gold	2454073	2024078	373785
Silver	5586334	4586746	812083
Blue	46139418	36957875	6495908
Total	55315433	44522013	7843405

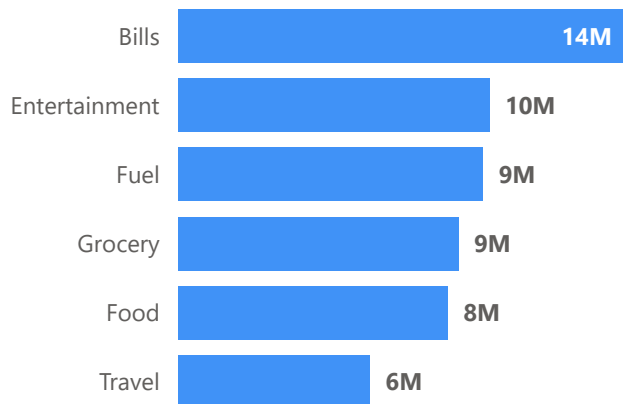
QTR Revenue and Total Transaction count



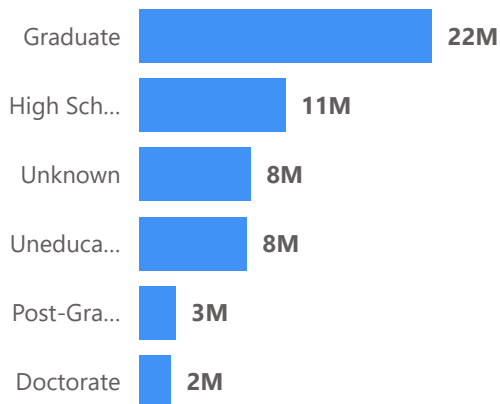
Revenue by Payment Type



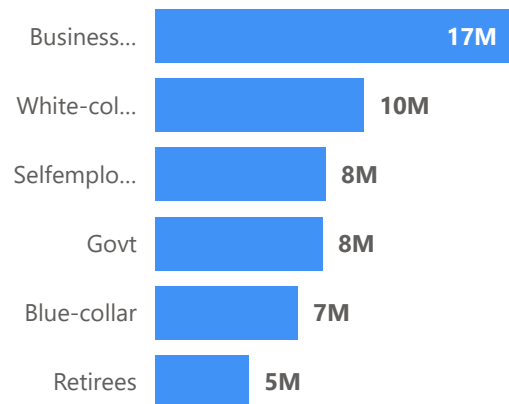
Revenue by Expense Type



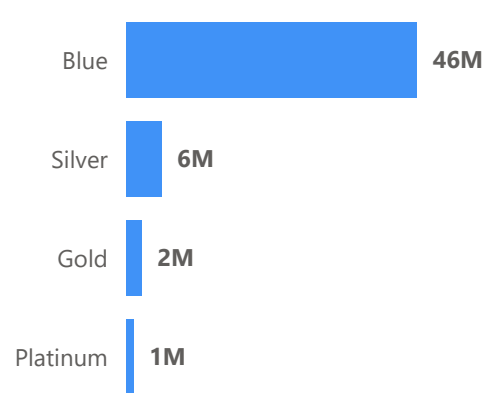
Revenue by Education Level



Revenue by Customer Job Type



Revenue by Card Category



# Credit Card Customer Report

Week\_Start\_Date

All

Q4

Q3

Q2

Q1

Revenue

55M


Total Interest

7.8M

Income

576M

Top 5 States



M

30.22M

F

25.09M

Blue

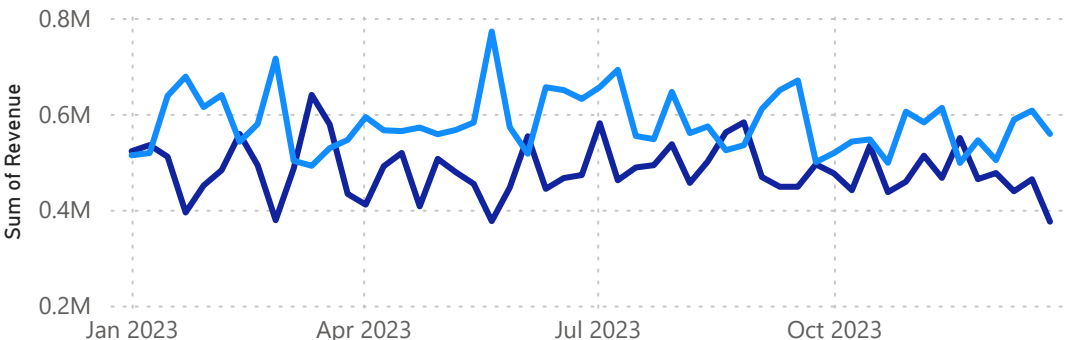
Gold

Silver

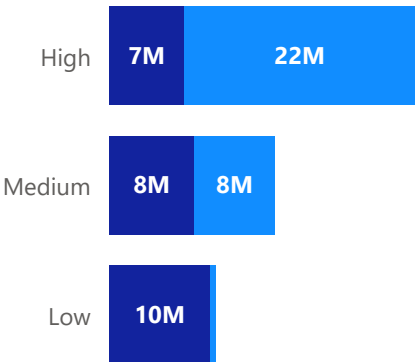
Platinum

Customer_Job	Sum of Revenue	Sum of Interest_Earned	Sum of Income
Blue-collar	6904286	952808	72262158
Businessman	17387832	2539390	186959919
Govt	8111713	1160028	88773989
Retirees	4535185	630360	48675030
Total	55315433	7843405	575914439

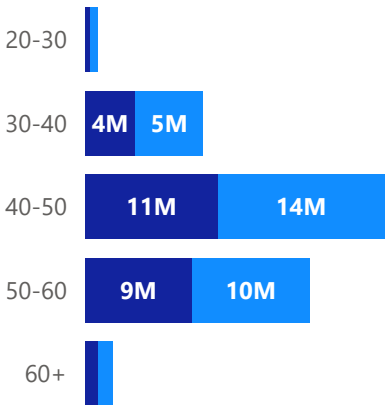
Revenue by Week



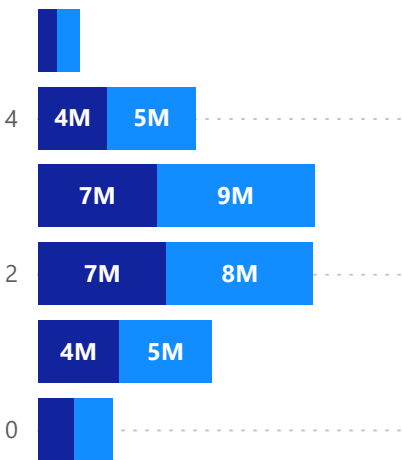
Revenue by IncomeGroup



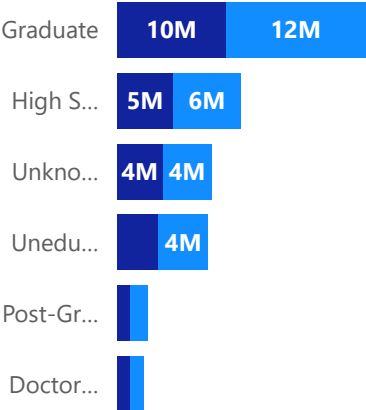
Revenue by AgeGroup



Dependency count



Revenue by Education Level



Revenue by Marital Status

