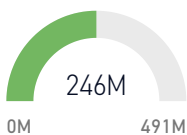
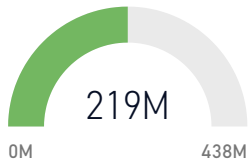


# Data Visualization

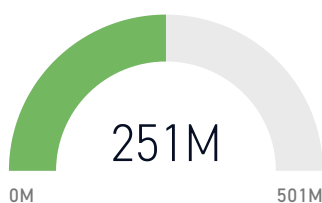
Total Individual...



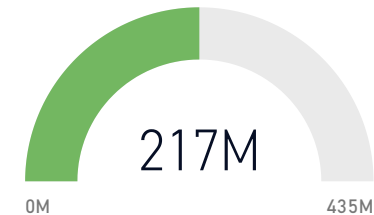
Total Individuals Vaccinated



Total Doses Administered



Total CoviShield Administered

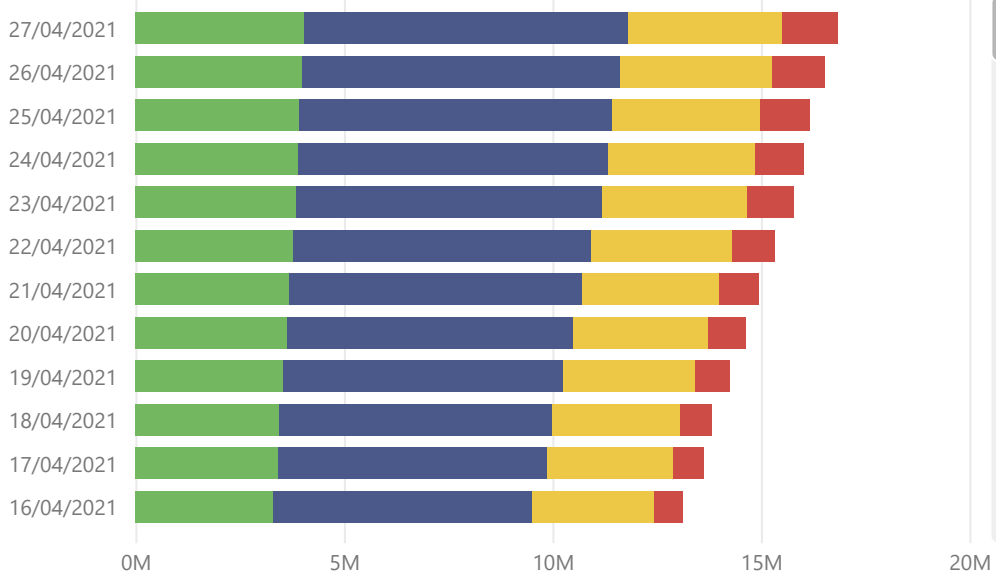


State

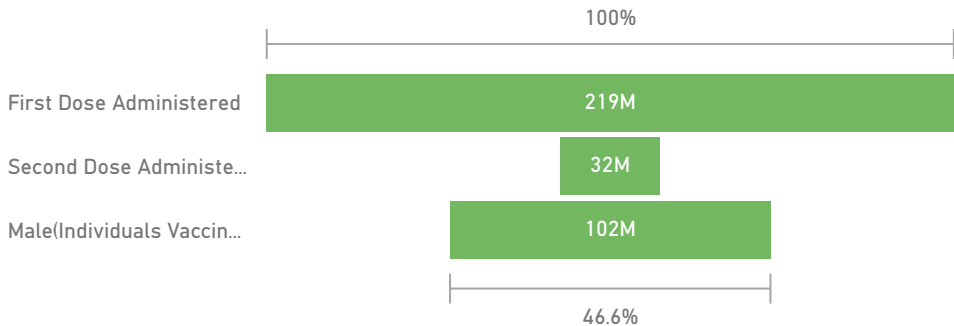
- ☐ Andaman and Nicobar Islands
- ☐ Andhra Pradesh
- ☐ Arunachal Pradesh
- ☐ Assam
- ☐ Bihar
- ☐ Chandigarh
- ☐ Chhattisgarh
- ☐ Dadra and Nagar Haveli and Diu
- ☐ Delhi
- ☐ Goa
- ☐ Gujarat
- ☐ Haryana
- ☐ Himachal Pradesh
- ☐ India
- ☐ Jammu and Kashmir
- ☐ Jharkhand
- ☒ Karnataka
- ☐ Kerala
- ☐ Ladakh
- ☐ Lakshadweep
- ☐ Madhya Pradesh
- ☐ Maharashtra
- ☐ Manipur
- ☐ Meghalaya
- ☐ Mizoram
- ☐ Nagaland
- ☐ Odisha
- ☐ Puducherry
- ☐ Punjab

Female(Individuals Vaccinated), First Dose Administered, Male(Individuals Vaccinated) and Second Dose Administered

● Female(Individuals Vaccinated) ● First Dose Administered ● Male(Individuals Vaccinated) ● Second Dose Administered

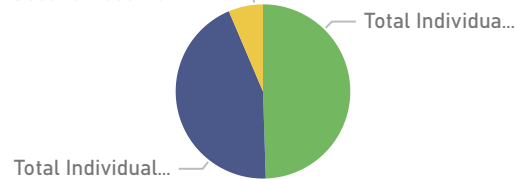


First Dose Administered, Second Dose Administered and Male(Individuals Vaccinated)



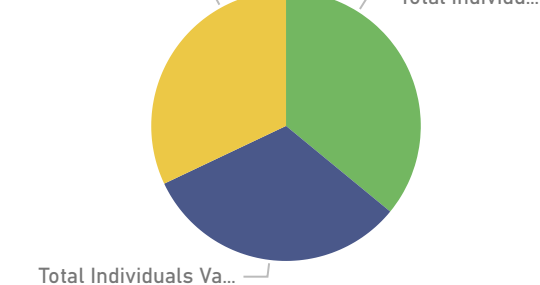
Total Individuals Registered, Total Individuals Vaccinated

● Second Dose Administered ● Total Individuals Registered ● Total Individuals Vaccinated

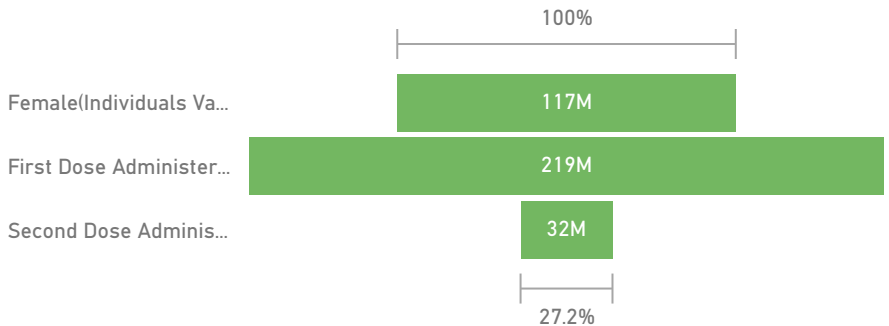


Total Individuals Registered, Total Individuals Vaccinated

● First Dose Administered ● Total Individuals Registered ● Total Individuals Vaccinated



Female(Individuals Vaccinated), First Dose Administered and Second Dose Administered



Karnataka

219015248  
First Dose Administered  
102146512  
Male(Individuals Vaccinated)  
31727360  
Second Dose Administered  
20281625  
Total Covaxin Administered  
217321223  
Total CoviShield Administered  
250742608  
Total Doses Administered  
245703938  
Total Individuals Registered