



PIZZA SALES REPORT

pizza_category

All

1/1/2015

Jan15 - Dec15

BUSSIEST DAYS & TIMES

DAYS

Orders are **highest** on weekends, **Friday/Saturday evenings**.

Monthly

There are **maximum** orders from month of **july & january**

SALES PERFORMANCE

CATEGORY

Classic Category contributes to **maximum** Sales & total order

SIZE

Largest size pizza contribute to **maximum** Sales

817.86K

Total Revenue

38.31

Avg Order Value

49574

Total Pizza Sold

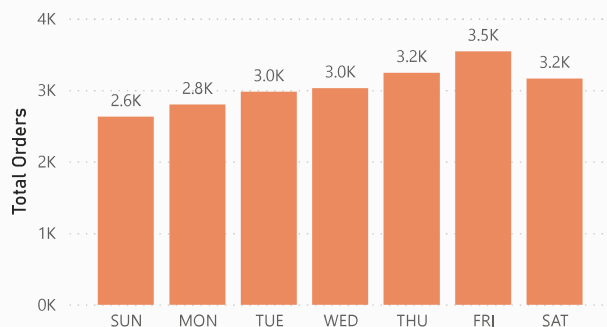
21350

Total Orders

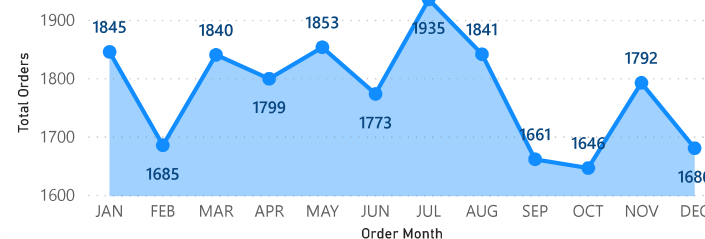
2.32

Avg Pizzas Per Order

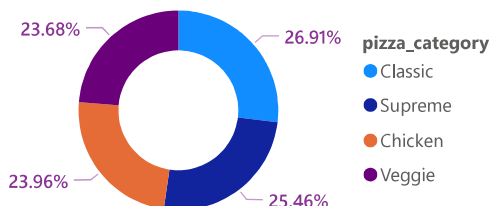
Daily Trend For Total Orders



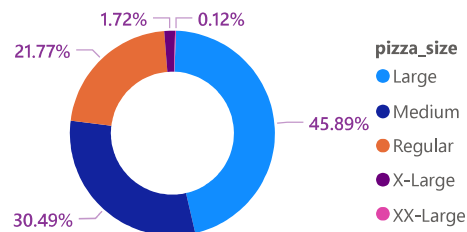
Monthly Trend for Total Orders



% of Sales of Pizza



% of Sales of Pizza Size



Total Pizza Sold by pizza_category

