

HealthStat

Elective Hip
Replacement Surgical
Inpatient Stays:
New York State

Home

LOS Comparison

Cost Comparison

Hospital Profile



Home

LOS Comparison

Cost Comparison

Hospital Profile

health_service_area

All

627

Total Surgeons

2.65

Average LOS Days

151

Total Hospitals

26K

Total Discharges

Key influencers Top segments

What influences Average LOS Days to

Increase

When... ..the average of Average LOS Days increases by

apr_severity_of_illness_descr... is Extreme

8.96

apr_risk_of_mortality is Extreme

6.09

apr_risk_of_mortality is Major

2.48

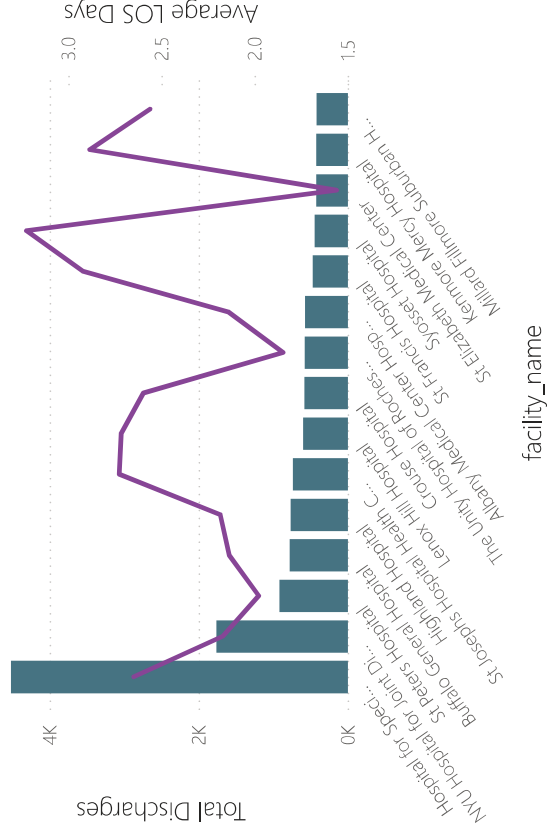
health_service_area is New York City

1.68

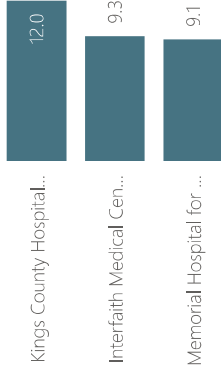
Sort by: Impact Count

Average LOS Days and Total Discharges by top 15 Hospitals

● Total Discharges ● Average LOS Days



Top 3: Highest Avg LOS Days



Bottom 3: Lowest Avg LOS Days





Home

LOS Comparison

Cost Comparison

Hospital Profile

health_service_area

All

2.65

Average LOS Days

\$21K

Average Cost per Disch...

151

Total Hospitals

26K

Total Discharges

Key influencers



Top segments

What influences Average Cost per Discharge to

Decrease

?

When...

...the average of Average Cost per Discharge decreases by

health_service_area is Capital/Adiron

\$9.33K

health_service_area is Southern Tier

\$8.58K

health_service_area is Central NY

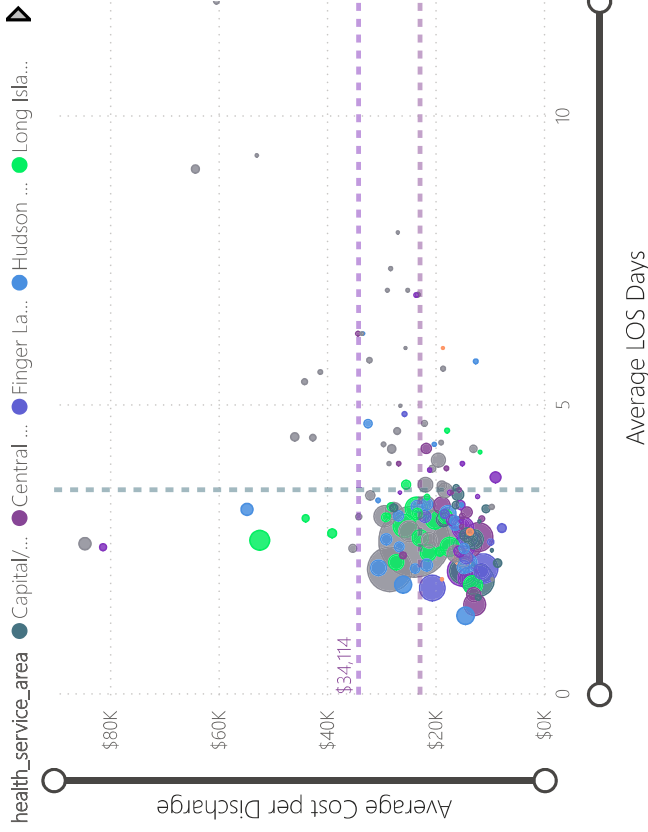
\$7.83K

health_service_area is Finger Lakes

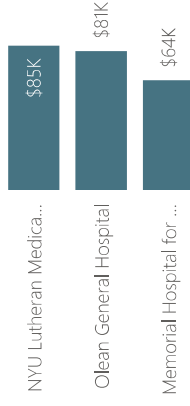
\$7.78K

Sort by: Impact Count

Average LOS vs Average Cost per Discharge by Hospital



Top 3: Highest Avg Cost per Discharge



Bottom 3: Lowest Avg Cost per Discharge





Home

LOS Comparison

Cost Comparison

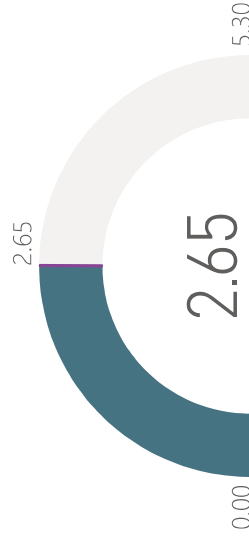
Hospital Profile

facility_name

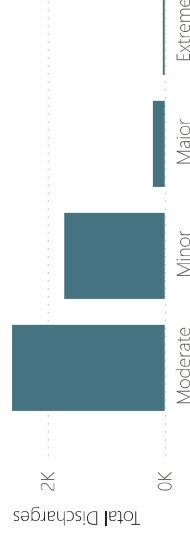
Hospital for Special Surgery

Hospital Profile: Hospital for Special Surgery

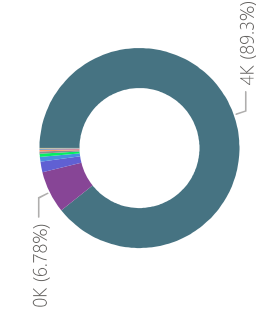
Average LOS Days and Average LOS Days ALL



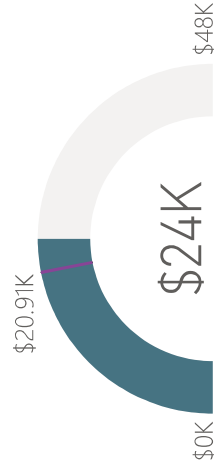
Total Discharges by
apr_severity_of_illness_description



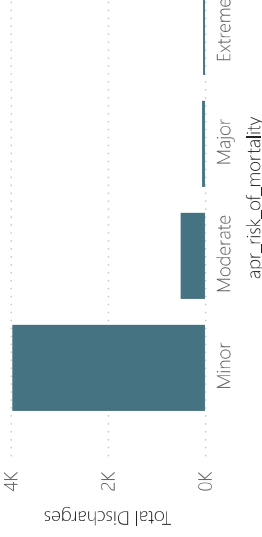
Total Discharges by ccs_diagnosis_description



Average Cost per Discharge and Average Cost per Discharge ALL



Total Discharges by apr_risk_of_mortality



Total Discharges by patient_disposition

