



PIZZA SALSE REPOET

JAN15 - DEC15

pizza_category

All

01-01-2015

31-12-2015



Home



Best/ Wast sellers

BUSIEST DAYS & TIMES

DAYS

Orders are **highest** on weekends , **Friday/Saturday** evenings

MONTHLY

There are **maximum** orders from month of **July and January**

SALES PERFORMANCE

CATEGORY

Classic Category Contributes to **maximum** sales & total orders.

SIZE

Large size pizza contributes to maximum sales



39,764.36M

Sum of Total Revenue



2410M

Sum of Total Pizza sold




1038M

Sum of Total order



0.11M

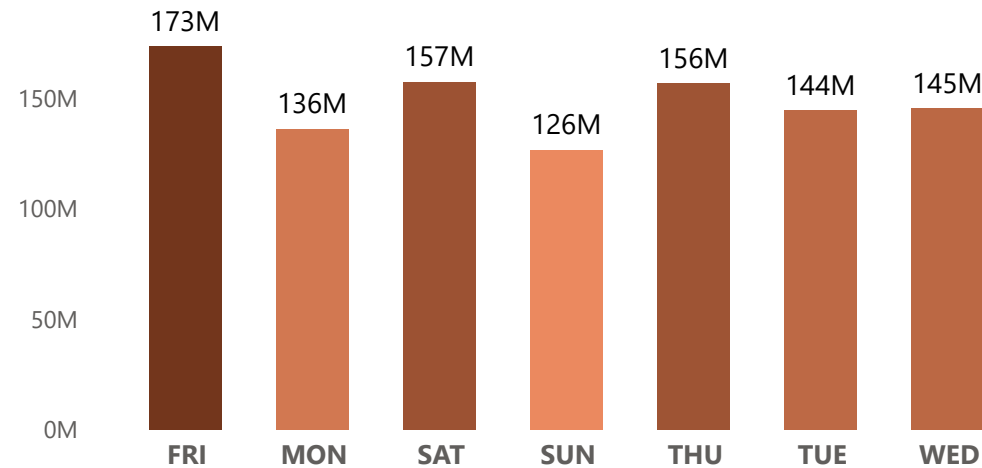
Sum of Avg Pizza for...



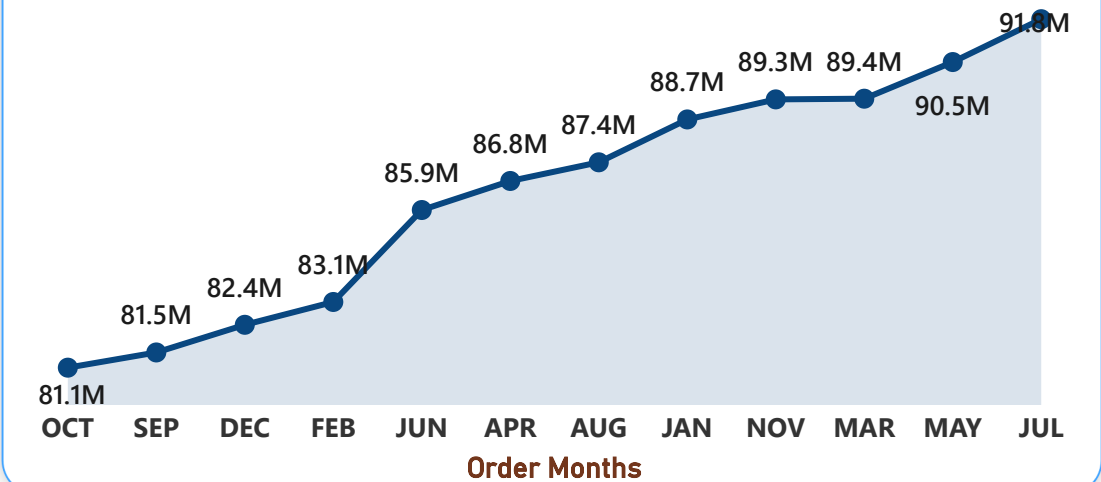
1.86M

Sum of Avg Order Value

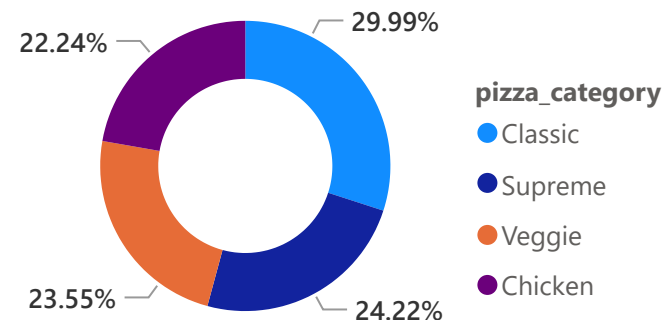
Daily Trend For Total Orders



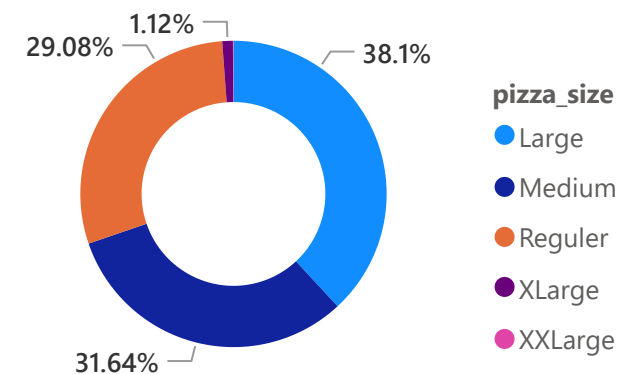
Monthly Trand For Orders



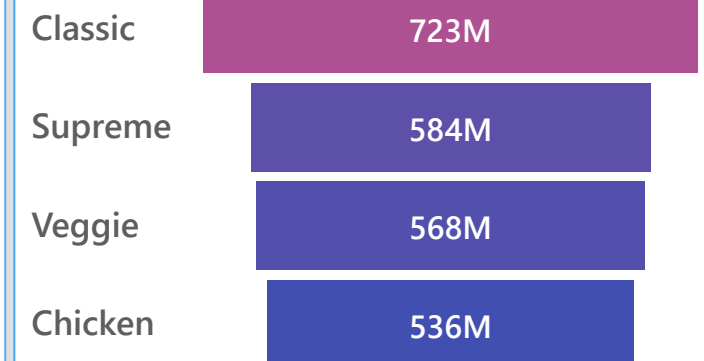
Percentage of Sales by Pizza Category



Percentage of Sales by Pizza Size



Sum of Total Pizza sold by pizza_category





PIZZA SALSE REPOET

JAN15 - DEC15

pizza_category

All

01-01-2015

30-11-2015



Best/ Wast sellers



Home

BUSIEST SELLERS

Revenue

The **Thai Chicken** Pizza Contribute to maximum **Revenues**

QUANTITY

The Classic Deliuze Pizza Contributes to maximum Total Orders

TOTAL ORDER

The Classic Deliuze Pizza Contributes to total Orders

WORST SELLERS

REVENUE

The Brie Carner Pizza Contribute to maximum **Revenues**

QUANTITY

The **Brie Corn** Pizza Contributes to maximum Total Quantities

TOTAL ORDER

The **Brie Corn** Pizza Contributes to Total Orders



36,608.23M

Sum of Total Revenue



2219M

Sum of Total Pizza sold



956M

Sum of Total order



0.10M

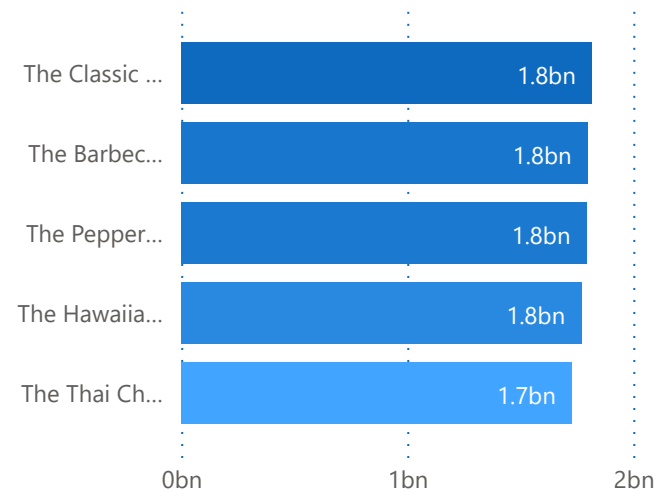
Sum of Avg Pizza for...



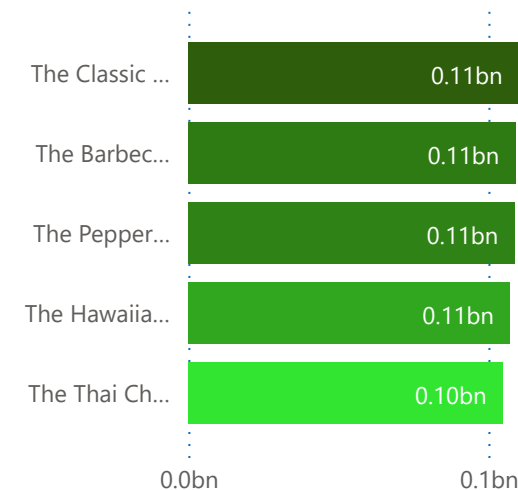
1.71M

Sum of Avg Order Value

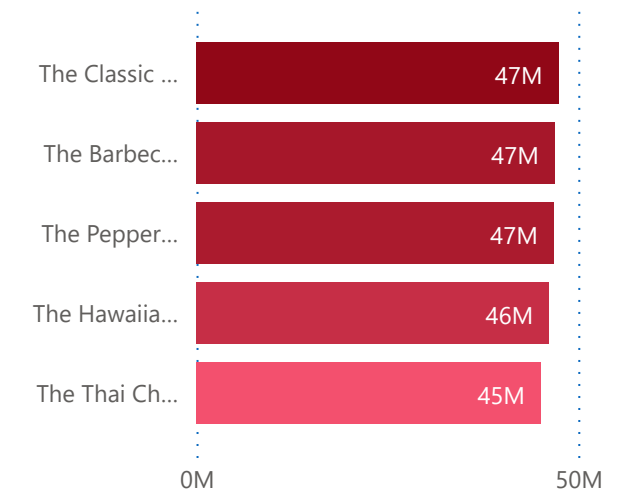
Top 5 pizzas by Ravenue



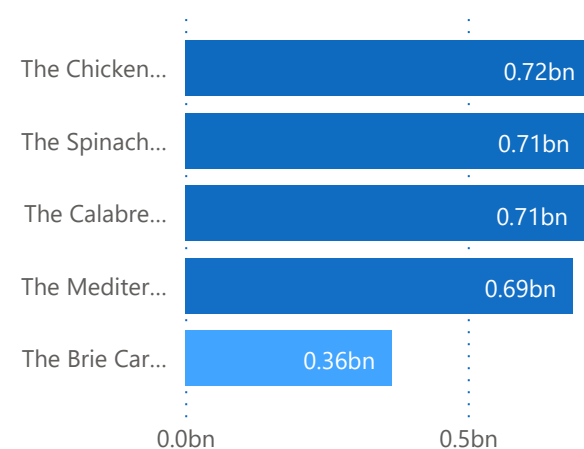
Top 5 pizzas by Quantity



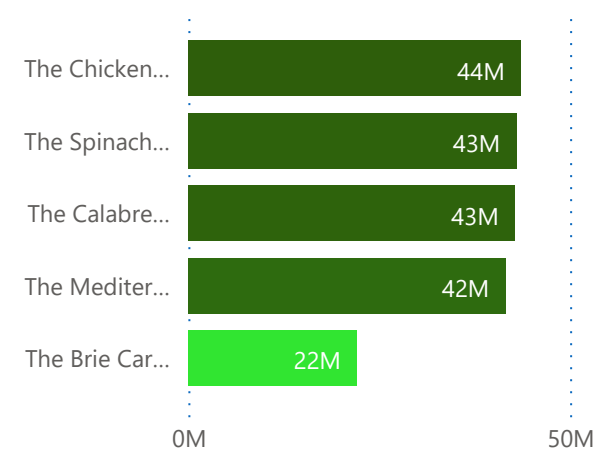
Top 5 pizzas by Quantity



Bottom 5 pizzas by Ravenue



Bottom 5 pizzas by Quantity



Bottom 5 pizzas by Quantity

