

# HR ANALYTICS DASHBOARD

Department

Human Resources

Research & Deve...

Sales

## GENGER RATIO

Male

Fe...

143

80

NO OF EMPLOYEE

1470

ATTRITION COUNT

237

ATTRITION RATE

16.12%

AVERAGE AGE

37

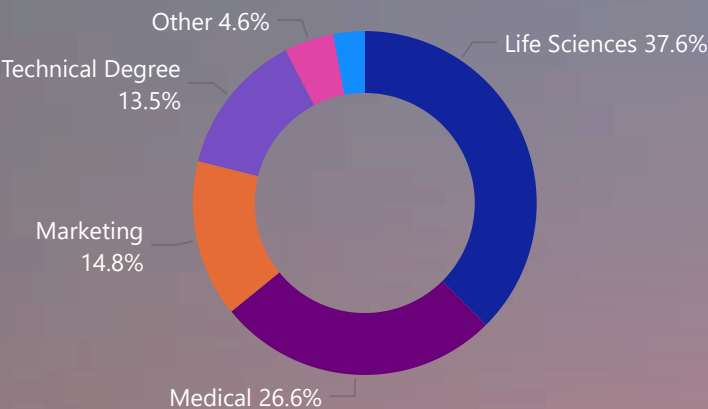
AVG. MONTHLY INCOME

6.5K

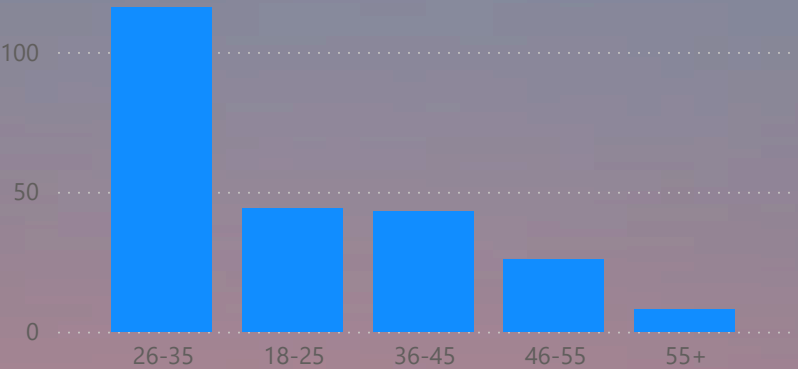
YEARS AT COMPANY

7.01

## ATTRITION BY EDUCATION



## ATTRITION BY AGE

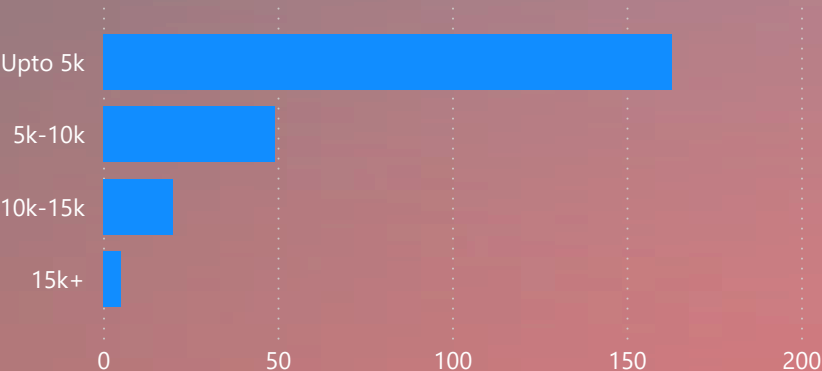


JobRole

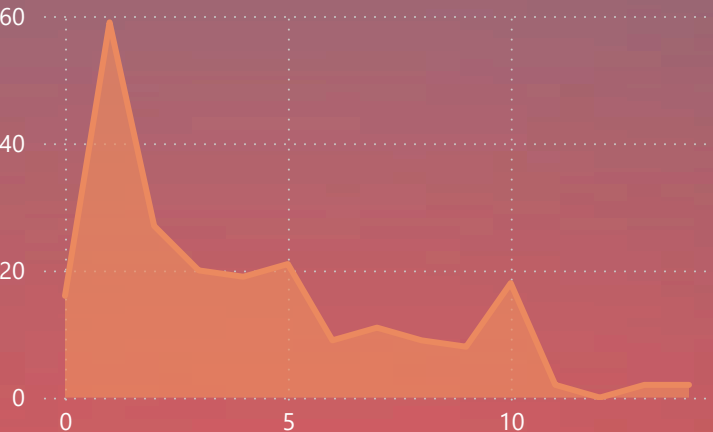
▼

JobRole	1	2	3	4	Total
Sales Representative	7	10	9	7	33
Sales Executive	16	9	18	14	57
Research Scientist	13	10	15	9	47
Research Director	0	1	1	0	2
Manufacturing Director	2	2	4	2	10
Manager	1	2	1	1	5
Laboratory Technician	20	8	21	13	62
Human Resources	5	2	3	2	12
Healthcare Representative	2	2	1	4	9
Total	66	46	73	52	237

## ATTRITION BY SALARY



## ATTRITION BY YEARS



## ATTRITION BY ROLE

