

OVERVIEW OF HEALTHCARE ACCESSIBILITY IN AFRICA

Country

All

Facility Type

All

\$213M
Total Funding

2K
Total Facilities

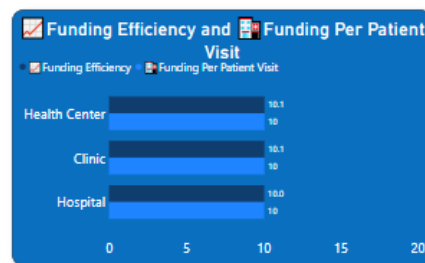
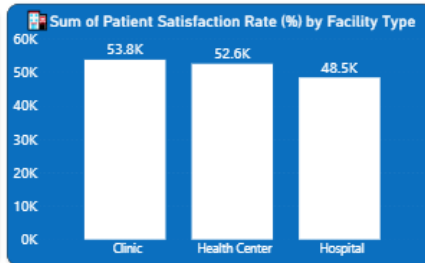
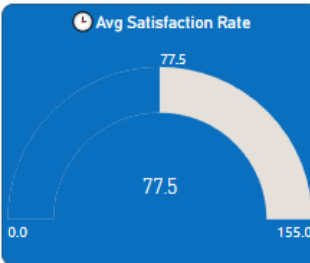
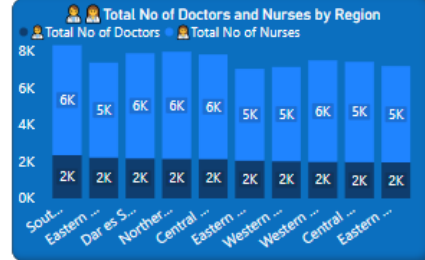
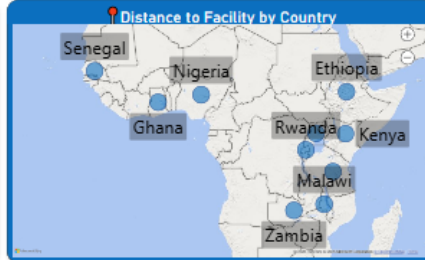
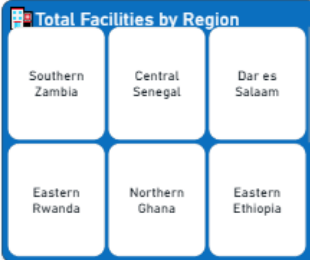
77.5
Avg Satisfaction Rate

971
Facilities with Internet

1018
Facilities with Electricity

32
Avg Emergency Response Time

10.06
Funding Efficiency



DISPARITIES BETWEEN RURAL AND URBAN HEALTHCARE ACCESSIBILITY IN AFRICA

Urban_Rural

All

Region

All

\$14M
Urban Funding

78
Urban Satisfaction

127
Urban Facilities

34
Urban Emergency Time

10.91
Rural Avg. Distance

6.75K
Urban Beds

\$199M
Rural Funding

77
Rural Satisfaction

1873
Rural Facilities

32
Rural Emergency Time

5.70
Urban Avg. Distance

99K
Rural Beds

