



## MOBILE SALES DASHBOARD



Mobile Model

All

Payment Method

All

Brand

All

MTD

SPLY

Total\_Sales\_Amount

769M



Total\_Quantity

19K



Transactions

4K



Avg\_Price

40K



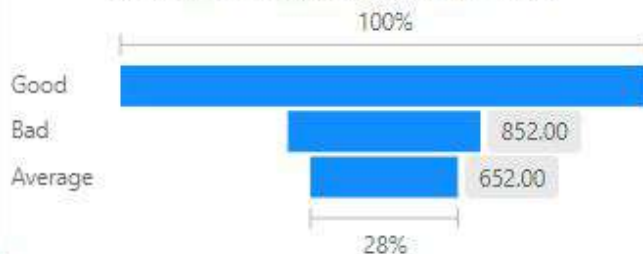
Total\_Sales\_Amount by City



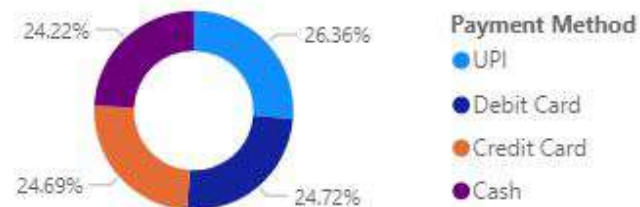
Total\_Quantity by Month



Customer Ratings By Rating Status



Count of Transaction ID by Payment Method



Brand	Total_Sales_Amount	Transactions
Apple	161615755	783
OnePlus	153719450	768
Samsung	160038068	775
Vivo	150078429	766
Xiaomi	143753360	743
Total	769205062	3835

Total\_Sales\_Amount by Mobile Model



Total\_Sales\_Amount by Day Name



DashBoard

MTD

SPLY





## MOBILE SALES DASHBOARD



Mobile Model

All

Payment Method

All

Year

2023

Dashboard

Total\_Sales\_Amount

24M



Total\_Quantity

545



Transactions

110



Avg\_Price

43K



SPLY



January

February

March

April

May

June

July

August

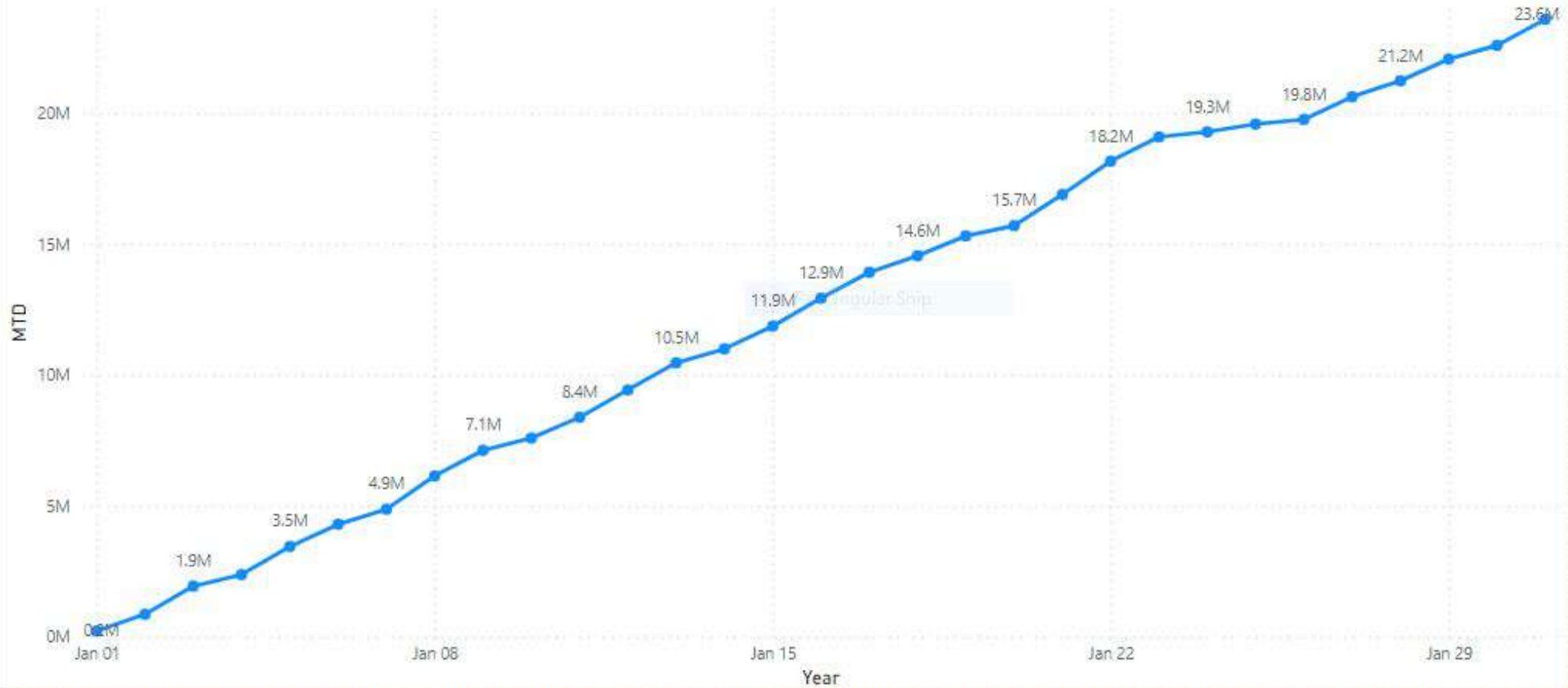
Septemb...

October

Novemb...

December

MTD by Year, Quarter, Month and Day



Dashboard

MTD

SPLY







## MOBILE SALES DASHBOARD



Mobile Model

All

Payment Method

All

Year

All

DashBoard

MTD

Total\_Sales\_Amount

769M



Total\_Quantity

19K



Transactions

4K



Avg\_Price

40K

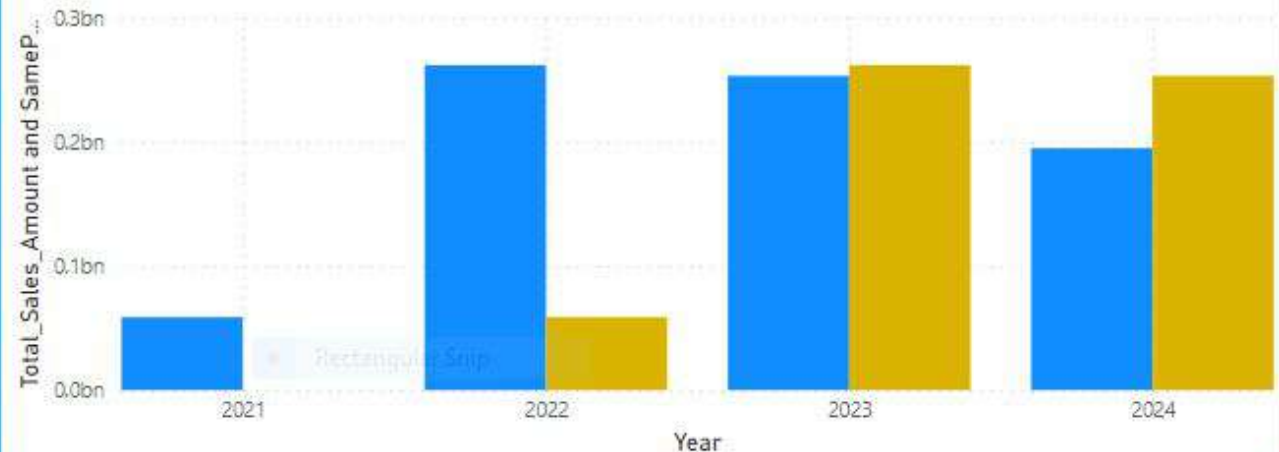


Year	Quarter	Total_Sales_Amount	SamePeriodLastYear
------	---------	--------------------	--------------------

2021	Qtr 4	58815550	
2022	Qtr 1	66946178	
2022	Qtr 2	63949033	
2022	Qtr 3	66594382	
2022	Qtr 4	64500197	58815550
2023	Qtr 1	62889312	66946178
2023	Qtr 2	64392613	63949033
2023	Qtr 3	62957260	66594382
2023	Qtr 4	63075066	64500197
2024	Qtr 1	66187430	62889312
2024	Qtr 2	64058309	64392613
2024	Qtr 3	58557485	62957260
2024	Qtr 4	6282247	63075066
Total		769205062	574119591

Total\_Sales\_Amount and SamePeriodLastYear by Year

● Total\_Sales\_Amount ● SamePeriodLastYear



Total\_Sales\_Amount and SamePeriodLastYear by Quarter

● Total\_Sales\_Amount ● SamePeriodLastYear



Total\_Sales\_Amount and SamePeriodLastYear by Month

● Total\_Sales\_Amount ● SamePeriodLastYear



DashBoard

MTD

SPLY

