



BI PROJECT

**COMPARATIVE STOCK PERFORMANCE ANALYSIS OF MASTERCARD AND
VISA (2008-2024)**

[WWW.LINKEDIN.COM/IN/UMAIR-NAWAZ-DATAANALYST](https://www.linkedin.com/in/umair-nawaz-dataanalyst)



OBJECTIVE

ANALYZE THE HISTORICAL STOCK PERFORMANCE OF MASTERCARD AND VISA.

JUNE 2008 TO JUNE 2024



KEY METRICS:

OPENING

CLOSING

ADJUSTED CLOSING PRICES

TRADING VOLUMES

DAILY PRICE RANGES

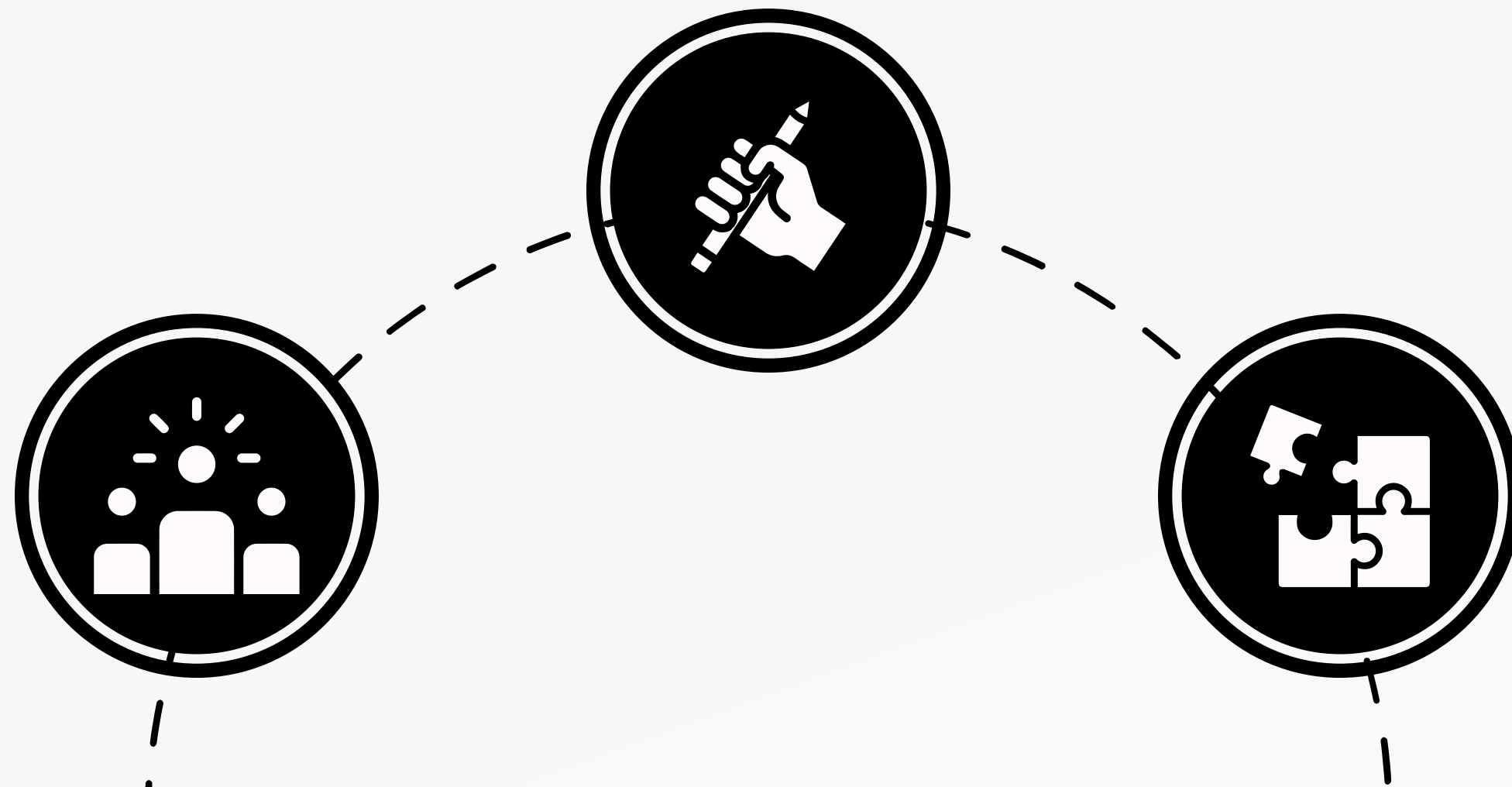
DATA OVERVIEW

Comprehensive Dataset


15 years of daily stock prices

Key Metrics Analyzed

Daily opening, high, low, closing prices.
Adjusted closing prices.
Trading volumes.



KEY QUESTIONS ADDRESSED



STOCK PRICE EVOLUTION

Long-term trends and
key growth phases

MARKET RESILIENCE


Comparison during
financial downturns

PRICE MOVEMENT DRIVERS

Financial events,
earnings reports


TRADING VOLUME COMPARISON

Investor sentiment
and liquidity



INSIGHTS & CONCLUSIONS

- **Long-Term Growth:**
Visa slightly outperforms MasterCard
- **Market Resilience:**
Visa shows less volatility in downturns.
- **Volume Trends:**
Higher trading volumes for Visa.



NEXT STEPS

PREDICTIVE MODELING

Forecast future
stock prices



SECTOR ANALYSIS

Compare with other
financial services



SENTIMENT ANALYSIS

USE SOCIAL MEDIA
DATA FOR
PREDICTIONS



CONTACT INFORMATION

*Interested in collaborations or
discussions.*

www.linkedin.com/in/umair-nawaz-dataanalyst/
umair.nawaz.bbb@gmail.com

