

Sample Super Store Profit Report

₹3M

Sum of Sales

292.32K

Sum of Profit

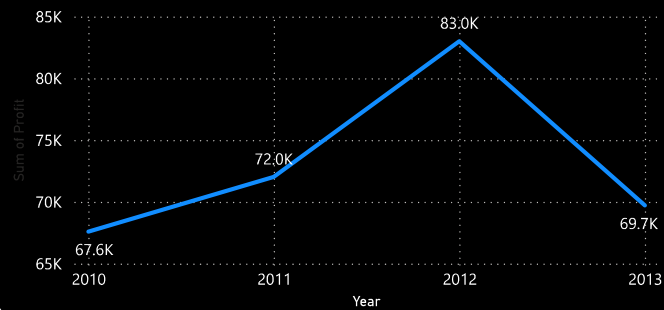
Date

01-01-2010

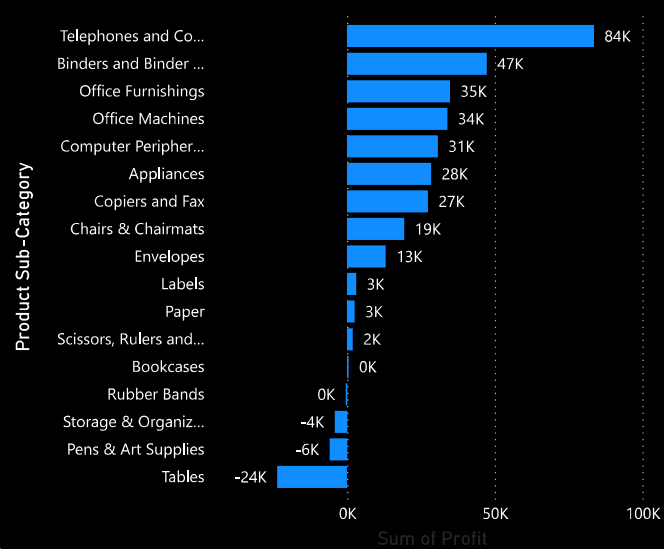
31-12-2014

Product Sub-Category	East	South	West	Total
Appliances	₹51,561	₹20,862	₹42,628	₹1,15,051
Binders and Binder Accessories	₹78,389	₹32,918	₹45,120	₹1,56,427
Bookcases	₹32,264	₹26,917	₹1,61,630	₹2,20,810
Chairs & Chairmats	₹1,51,527	₹64,101	₹1,43,677	₹3,59,304
Computer Peripherals	₹54,505	₹62,404	₹50,609	₹1,67,518
Copiers and Fax	₹1,14,834	₹19,796	₹37,950	₹1,72,580
Envelopes	₹12,493	₹3,931	₹17,774	₹34,198
Labels	₹3,283	₹1,460	₹2,041	₹6,784
Office Furnishings	₹25,911	₹29,531	₹91,426	₹1,46,868
Office Machines	₹1,42,950	₹44,871	₹2,05,794	₹3,93,614
Paper	₹28,671	₹18,266	₹31,654	₹78,591
Pens & Art Supplies	₹13,259	₹3,889	₹18,317	₹35,465
Rubber Bands	₹1,118	₹369	₹1,195	₹2,681
Scissors, Rulers and Trimmers	₹999	₹1,018	₹13,567	₹15,584
Storage & Organization	₹56,828	₹23,593	₹1,33,501	₹2,13,922
Tables	₹76,621	₹98,307	₹1,56,928	₹3,31,855
Telephones and Communication	₹1,37,752	₹51,376	₹1,28,227	₹3,17,355
Total	₹9,82,962	₹5,03,610	₹12,82,036	₹27,68,607

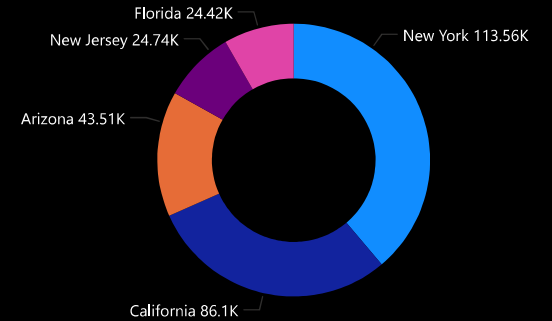
Sum of Profit by Year



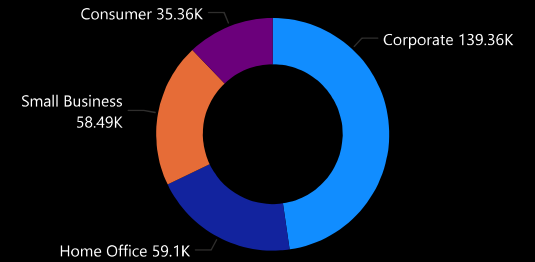
Sum of Profit by Product Sub-Category



Sum of Profit by State



Sum of Profit by Customer Segment



Sum of Profit by Product Category

