

# SALES BY CATEGORY

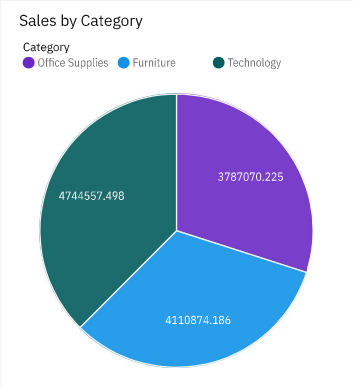
Sales is unusually high when Category is Technology.

Category Office Supplies has the highest Total Quantity but is ranked #3 in Total Sales.

Category Technology has the highest Total Sales but is ranked #2 in Total Quantity.

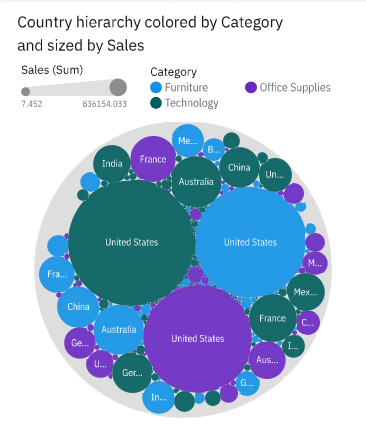
Over all categories, the sum of Sales is almost thirteen million.

Sales ranges from almost 3.8 million, when Category is Office Supplies, to over 4.7 million, when Category is Technology.



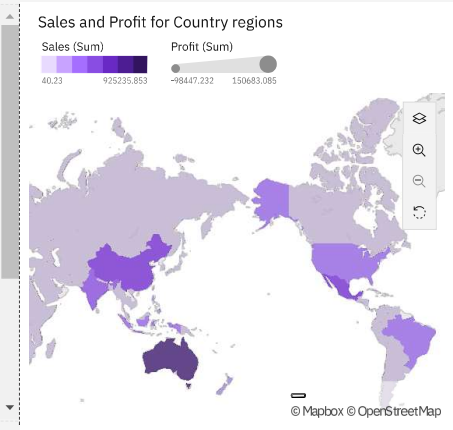
# COUNTRY HIERARCHY COLOURED BY CATEGORY AND SIZED BY SALES

- Country United States has the highest values of both Sales and Quantity.
- Sales is unusually high when the combinations of Country and Category are United States and Technology, United States and Furniture and United States and Office Supplies.
- Sales is unusually high when Category is Technology.
- Sales is unusually high in United States.
- Category Technology has the highest Sales at over 4.7 million, out of which Country United States contributed the most at over 836 thousand.
- Category Office Supplies has the highest Total Quantity but is ranked #3 in Total Sales.
- Country United States Sales from Category Technology is over 836 thousand, whereas Australia is only over 340 thousand.
- Country United States has the highest total Sales due to Category Technology.



# SALES AND PROFIT FOR COUNTRY REGIONS

- Country United States has the highest total Profit due to Region West.
- Country United States has the highest values of both Profit and Quantity.
- Region Central has the highest values of both Profit and Quantity.
- Sales is unusually high in United States.
- Sales is unusually high in Central.
- China has a Profit of nearly 151 thousand for Region North Asia.
- Region Central has the highest Profit at over 311 thousand, out of which Country France contributed the most at over 109 thousand.
- Over all countries and regions, the sum of Sales is almost thirteen million.



# COUNTRY COMPARED TO SALES FOR MARKET

- The overall number of results for Country is over 51 thousand.
- Market APAC has the highest values of both Sales and Quantity.
- The overall number of results for Market is over 51 thousand.
- The total of Sales is almost thirteen million.

