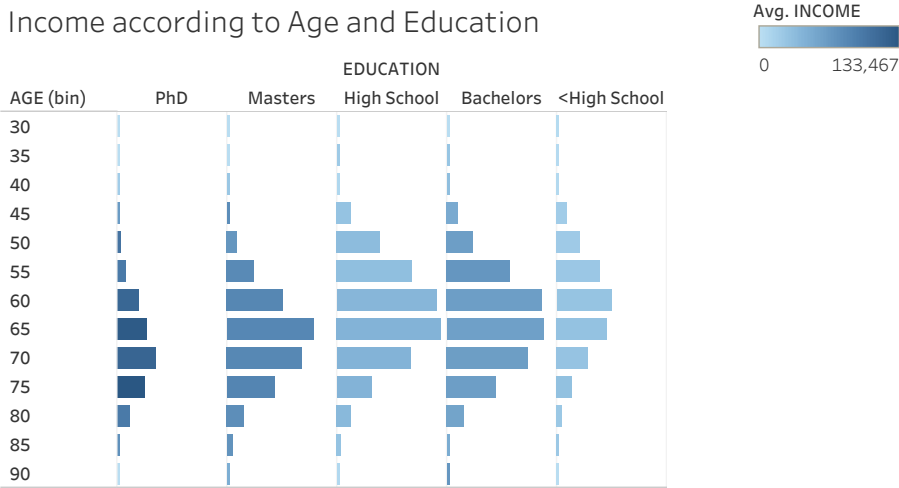


Analysis of Car insurance Data

Analysis of Owner : Highest income owners with respective to education and age	Car Types analysis : how frequently Amount claimed according to gender and occupation. Avg t..	In which year(car age) was the insurance taken for most of the cars. Max freq of claims are done with ..	Grand Overvie..
--	--	--	-----------------

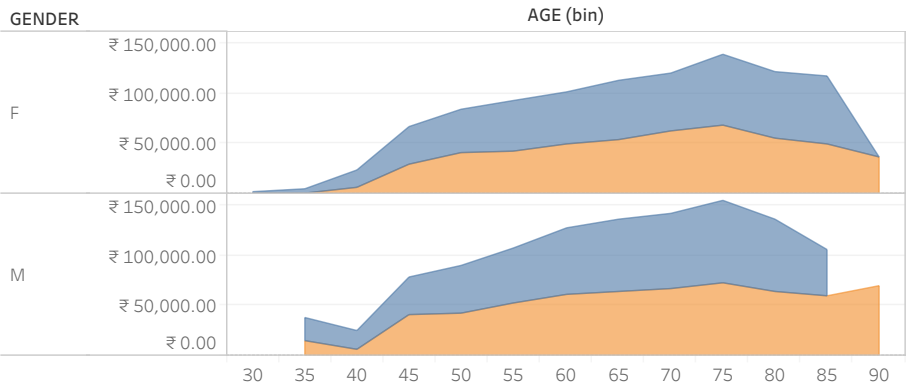
Income according to Age and Education



MSTATUS

No
Yes

Income w.r.t Gender and age



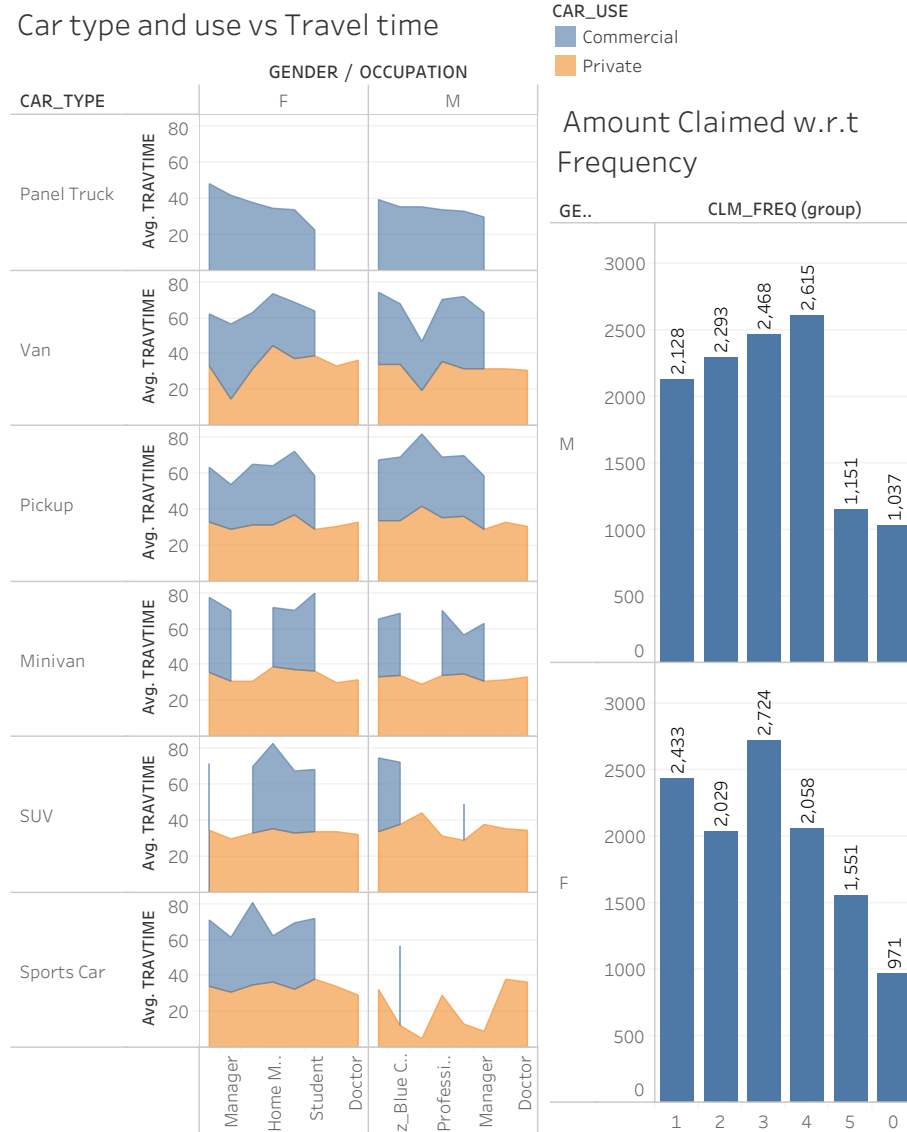
Analysis of Car insurance Data

Analysis of Owner : Highest income owners with
respective to education and age

Car Types analysis : how frequently Amount claimed according to gender and occupation. Avg t..

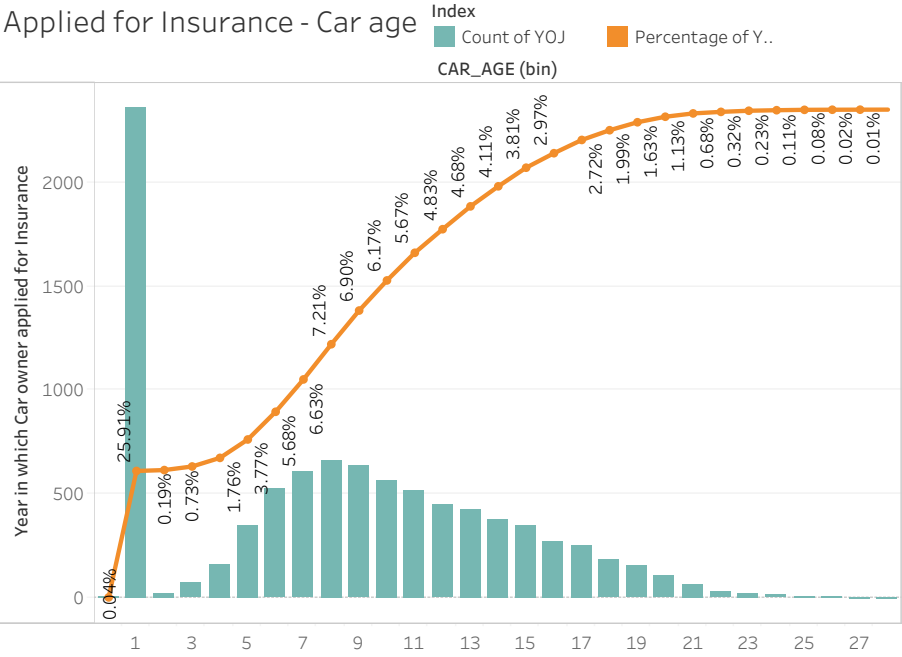
In which year(car age) was the insurance taken for most of the cars. Max freq of claims are done with ..

Grand
Overvie..

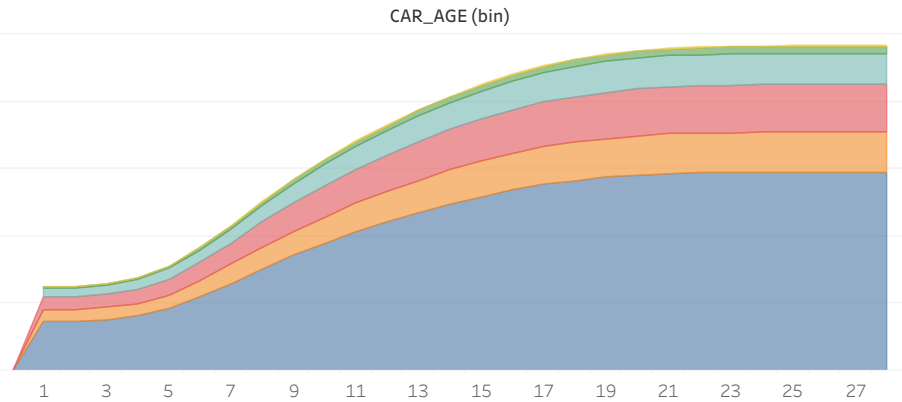


Analysis of Car insurance Data

Analysis of Own..	Car Types analysis : how frequently Amount claimed according to gender and occupation. Avg t..	In which year(car age) was the insurance taken for most of the cars. Max freq of claims are done with ..	Grand Overview showing Type of cars used in urban or rural areas. With size showing the Max claimed ..
-------------------	--	--	--




Cars claimed insurance with respect to Frequency group



Analysis of Car insurance Data

Analysis of Own..	Car Types analysis : how frequently Amount claimed according to gender and occupation. Avg t..	In which year(car age) was the insurance taken for most of the cars. Max freq of claims are done with ..	Grand Overview showing Type of cars used in urban or rural areas. With size showing the Max claimed ..
-------------------	--	--	--

Overview - Cars Type, Use , Area driven, Claim Amt



Avg. CLM_AMT
179 2,948