

Credit Card Transaction Report

Revenue

57M

Total Interest

8M

Transaction Amount

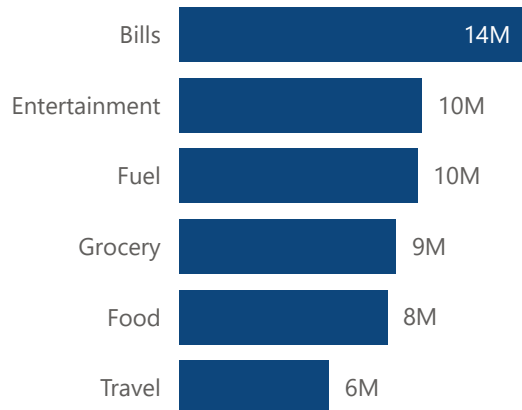
46M

Transaction Count

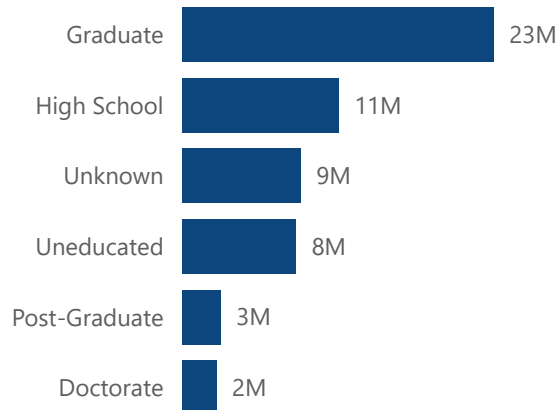
667K

card_category	Sum of Revenue	Sum of total_trans_amt	Sum of interest_earned
Platinum	1135608	953314	161629
Gold	2533682	2091362	384755
Silver	5659109	4647596	821923
Blue	47188612	37840749	6614173
Total	56517011	45533021	7982480

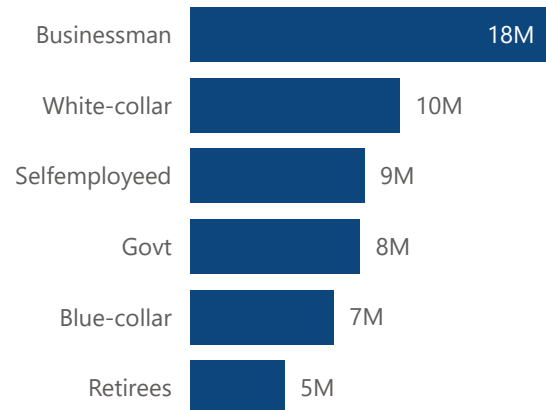
Revenue by expenditure type



Revenue by education type



Revenue by Job type



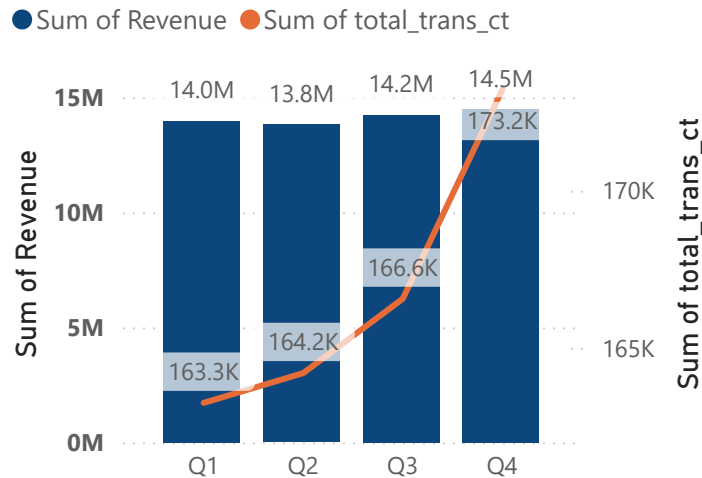
Q4

Q3

Q2

Q1

QTR Revenue and total trans count



Week Start Date

All

LOW

MED

HIGH

Gold

Silver

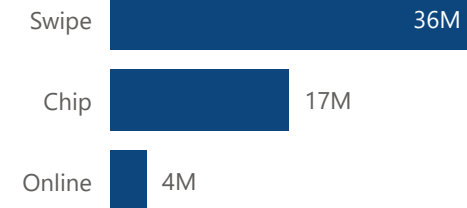
Blue

Platinum

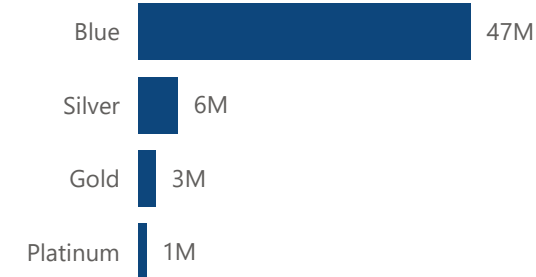
F

M

Revenue by Chip type



Revenue by Card type



Credit Card Customer Report

Revenue

57M

Total Interest

8M

Customer Income

588M

CSS

3.19

Q4

Q3

Q2

Q1

M

31M

F

26M

Week Start Date

All

Swipe

Online

Chip

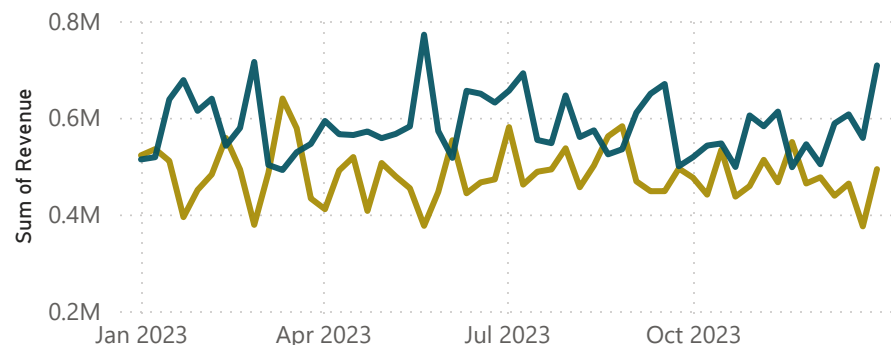
Gold

Silver

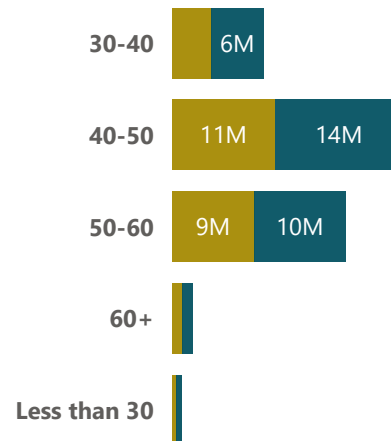
Blue

Platinum

Revenue by Week

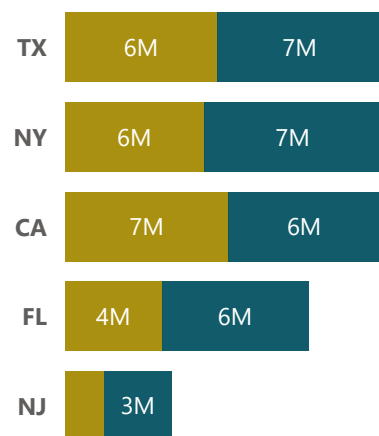


Revenue by Age Group

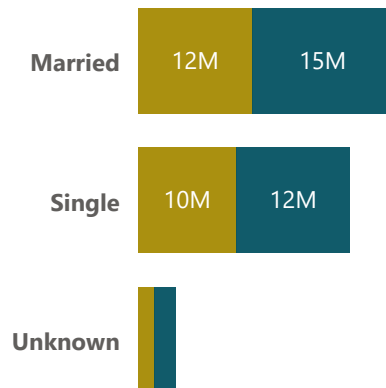


customer_job	Sum of Revenue	Sum of interest_earned	Sum of income
Blue-collar	7040606	967751	7351691
Businessman	17697472	2584604	19035043
Govt	8335534	1182231	90834727
Retirees	4617448	641692	49619308
Selfemployed	8542826	1141510	7765993
White-collar	10283124	1464691	105618475
Total	56517011	7982480	587599785

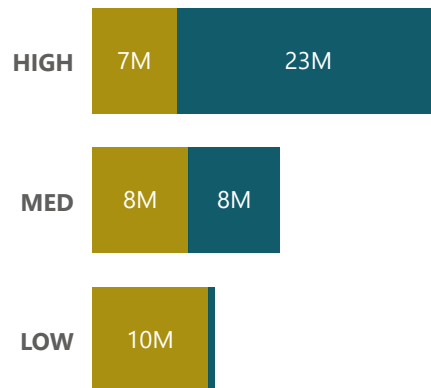
Revenue by States



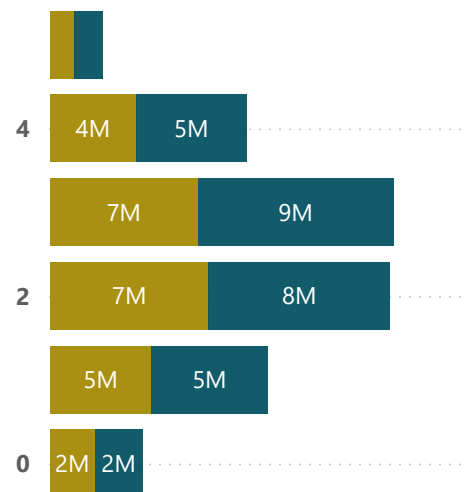
Revenue by Marital Status



Revenue by Income Group



Revenue by Dependent Count



Revenue by Education

