

G

USPS GROUND ADVANTAGE  
U.S. POSTAGE PAID  
Shippo  
ePostage

USPS GROUND ADVANTAGE


JHON DOE  
123 ELM STREET  
APT 4B  
SPRINGFIELD TE 90001

Ship Date: 01/06/25  
Weight: 2 lb  
Dimensions: 10 x 5 x 8



FRAGILE, HANDLE WITH CARE  
JANE SMITH  
456 OAK AVENUE  
SUITE 200  
METROPOLIS CA 97534

USPS ADLT SIG/RSTR DEL 21 OLDR EP



9238 6962 1114 9406 9672 6332 25



G

USPS GROUND ADVANTAGE  
U.S. POSTAGE PAID  
Shippo  
ePostage

USPS GROUND ADVANTAGE

JOHN DOE  
123 ELM STREET  
APT 4B  
SPRINGFIELD TE 90001

Ship Date: 01/06/25  
Weight: 2 lb  
Dimensions: 10 x 5 x 8



FRAGILE, HANDLE WITH CARE  
JANE SMITH  
456 OAK AVENUE  
SUITE 200  
METROPOLIS CA 97534

USPS SIGNATURE TRACKING # EP



9296 7941 3302 8264 2182 7223 46



G

USPS GROUND ADVANTAGE  
U.S. POSTAGE PAID  
Shippo  
ePostage

USPS GROUND ADVANTAGE


JOHN DOE  
123 ELM STREET  
APT 4B  
SPRINGFIELD TE 90001

Ship Date: 01/06/25  
Weight: 2 lb  
Dimensions: 10 x 5 x 8



FRAGILE, HANDLE WITH CARE  
JANE SMITH  
456 OAK AVENUE  
SUITE 200  
METROPOLIS CA 97534

USPS SIGNATURE TRACKING # EP



9234 9911 3876 6589 4349 5447 59



G

USPS GROUND ADVANTAGE  
U.S. POSTAGE PAID  
Shippo  
ePostage

USPS GROUND ADVANTAGE


JOHN DOE  
123 ELM STREET  
APT 4B  
SPRINGFIELD TE 90001

Ship Date: 01/06/25  
Weight: 2 lb  
Dimensions: 10 x 5 x 8



FRAGILE, HANDLE WITH CARE  
JANE SMITH  
456 OAK AVENUE  
SUITE 200  
METROPOLIS CA 97534

USPS TRACKING # EP



9234 6965 4497 0915 8301 9088 97

