



Amazon Sales Dashboard - Performance Analysis



Total Orders

250

Total Revenue

243.8K

Maximum Price

1200

Orders Completed %

35%

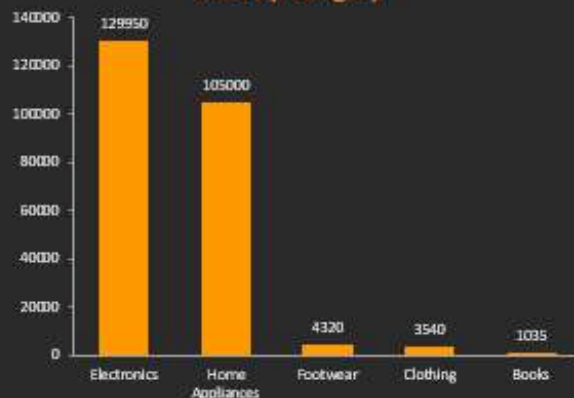
Orders Cancelled %

31%

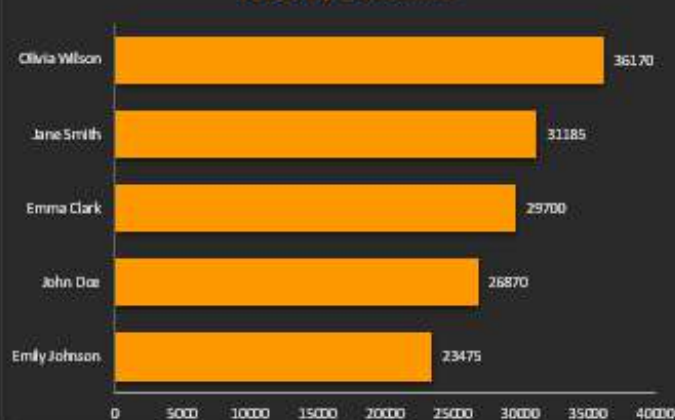
Orders Pending %

34%

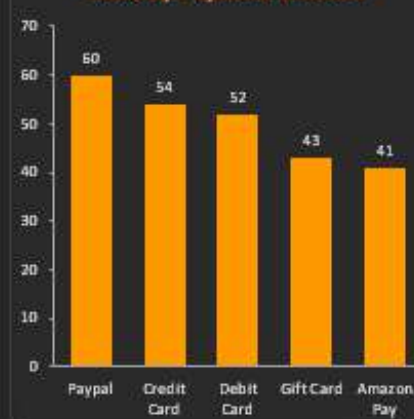
Sales by Category



Sales by Customer



Sales by Payment Method



Category

Books
Clothing
Electronics
Footwear
Home Appliances

Status Flag

Cancelled
Completed
Pending

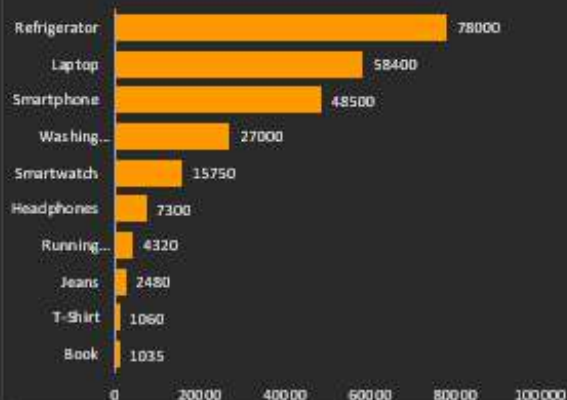
Month

Apr Feb Mar

Location

Boston
Chicago
Dallas
Denver
Houston
Los Angeles
Miami
New York
San Francisco
Seattle

Sales by Products



Sales by City



© 2023 Amazon.com, Inc. or its affiliates. All rights reserved. Amazon, the Amazon logo, and Amazon Pay are trademarks of Amazon.com, Inc. or its affiliates. All other marks are the property of their respective owners.

Order status

