



Overall



Vehicle Type



Revenue



Cancellation



Ratings

Date

01-07-2024

31-07-2024

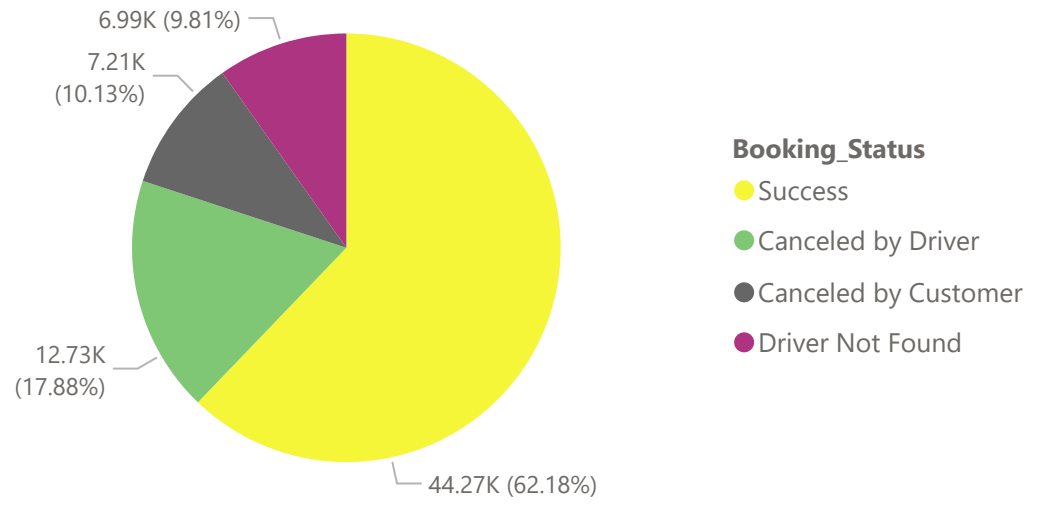
Total Booking

71201

Booking Value

24M

Booking Status Breakdown



Ride Volume Over Time





Overall



Vehicle Type




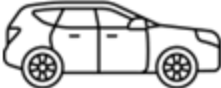





Revenue



Cancellation



Ratings

Vehicle Type	Total Booking Value	Success Booking Value	Avg. Distance Travelled	Total Distance Travelled
 Prime Sedan	5.76M	3.59M	24.87	161K
 Prime SUV	5.48M	3.36M	24.83	154K
 Prime Plus	5.57M	3.45M	25.00	156K
 Mini	5.49M	3.39M	24.98	156K
 Auto	5.54M	3.45M	10.05	63K
 Bike	5.54M	3.46M	25.08	161K
 E-Bike	5.67M	3.52M	25.05	161K



Overall



Vehicle Type



Revenue

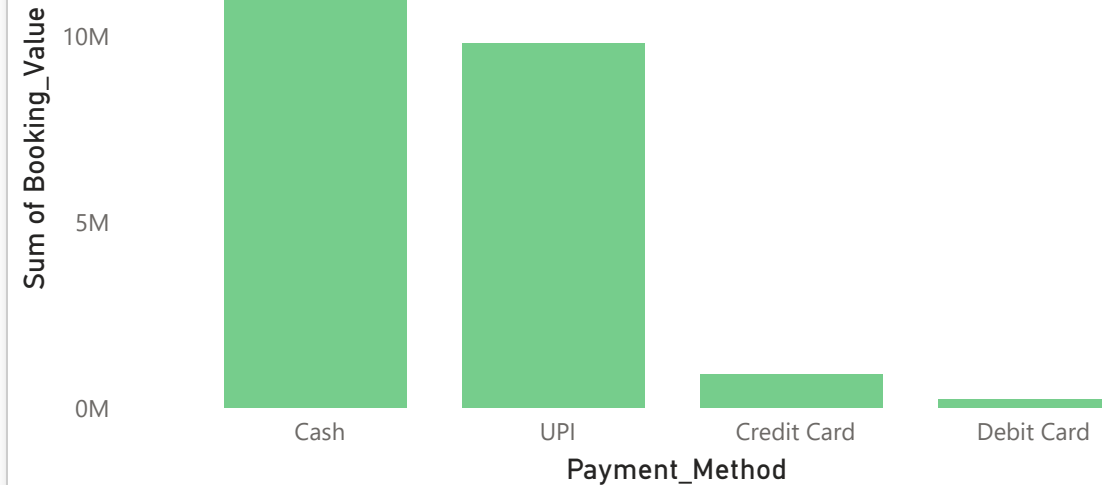


Cancellation



Ratings

Revenue by Payment Method



Date

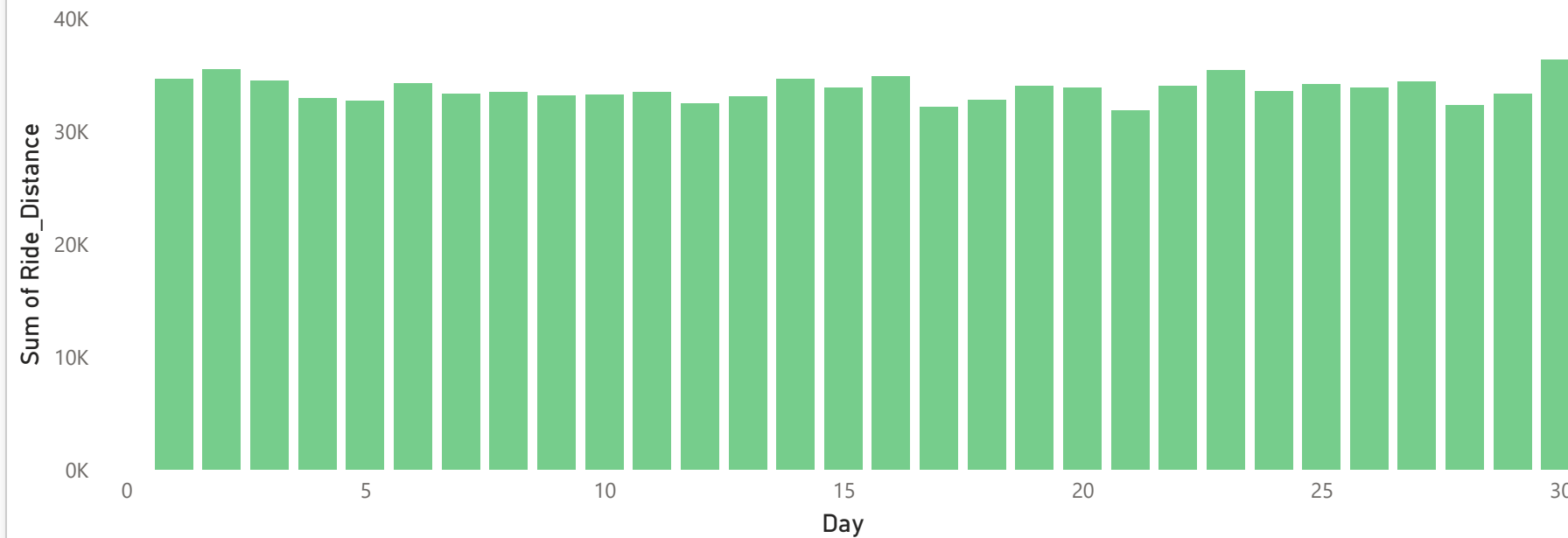
01-07-2024

31-07-2024

Top 5 Customers

Customer_ID	Sum of Booking_Value
CID635848	4976
CID792698	4457
CID825950	4729
CID889014	4685
CID933539	5314
Total	24161

Ride Distance Distribution Per Day





Overall



Vehicle Type



Revenue



Cancellation



Ratings

Date

01-07-2024



31-07-2024



Total Booking

71201

Succeeded Booking

44271

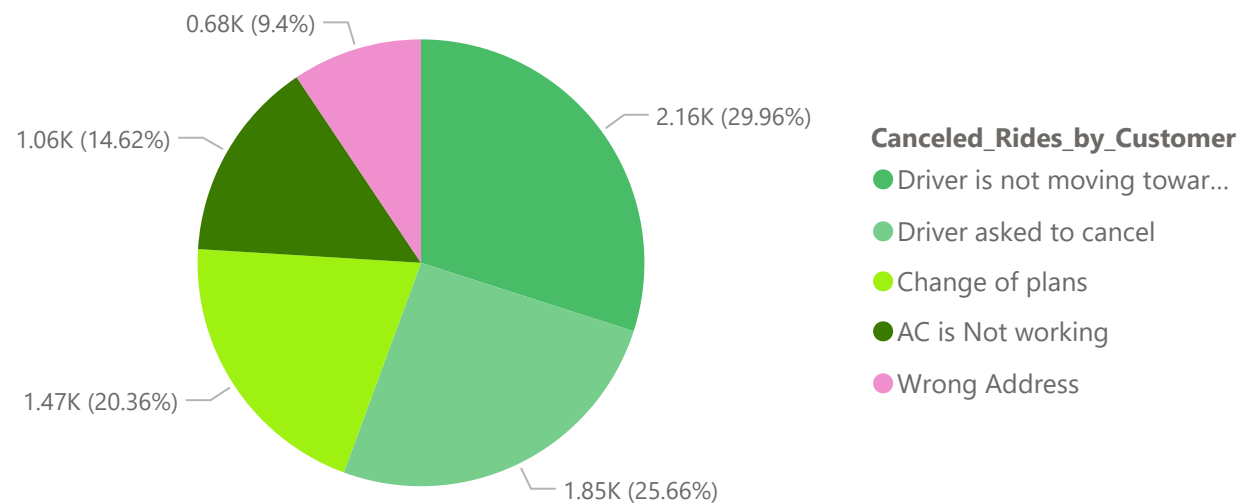
Canceled Bookings

19942

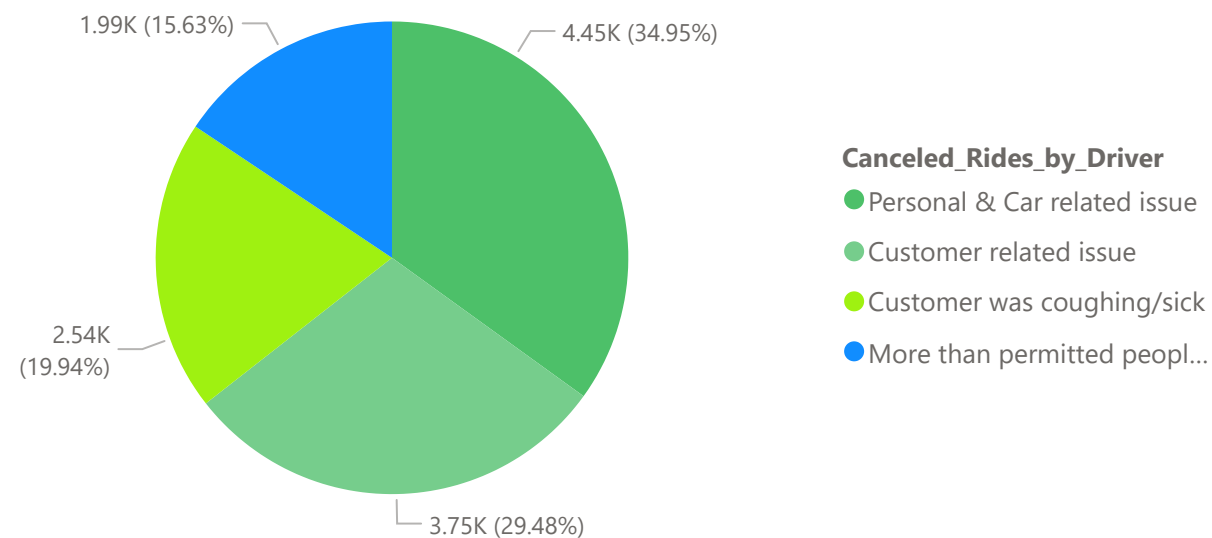
Cancellation Rate

28%

Cancelled\_Rides\_by\_Customer



Cancelled\_Rides\_by\_Driver





Overall



Vehicle Type



Revenue










Cancellation










Ratings

## Customer Ratings

 Prime Sedan	 Prime SUV	 Prime Plus	 Mini	 Auto	 Bike	 E-bike
4.00	4.00	4.01	4.00	4.00	3.99	3.99

## Driver Ratings

 Prime Sedan	 Prime SUV	 Prime Plus	 Mini	 Auto	 Bike	 E-bike
3.99	4.01	4.00	3.99	4.00	3.98	4.01