




G.Umesh teja Chowdary


Data Scientist Trainee


 NELLORE ANDHRAPRADESH

 7330793979

 umeshtejachowdary@gmail.com

Profiles

 Umesh teja Chowdary
LINKDEIN

 Umesh teja23
GIT HUB

SKILLS

Languages & Tools

Python-4.1, SQL-4.0, Power BI-4.3, Excel4.0

Libraries

Pandas, NumPy, Matplotlib, Seaborn, Scikit-learn

Machine Learning & AI:

XGBoost, Random Forest, Decision Trees, Logistic Regression, SVM, KNN, K-Means, GridSearchCV

Development Environment


Jupyter Notebook, Google Colab, PostgreSQL, MySQL

Cloud Computing Tools


EDUCATION

Jawaharlal Nehru Technological University, Anantapu
BTECH(ECE)
7.89
MAY-2023

CERTIFICATIONS

Google Data Analytics Professional Certificate
COURSE ERA
AUGUST 2025
 Certificate

Deloitte Data Analytics Virtual Internship
Forge
MAY 2025
 Certificate

Tata iQ GenAI Data Analytics Job Simulation
Forge
JULY 2025
 Certificate

Summary

Data Analyst Trainee with hands-on experience in real-world projects. Proficient in **Python, SQL, Power BI, and Excel**, with practical experience in data visualization, predictive analytics, dashboard development, and exploratory data analysis (EDA) to support data-driven decisions.

Experience

AlmaBetter

Data Science Trainee

JUNE 2025 – Present

Remote

- Completed a intensive Data Science program, gaining hands-on experience in **Python, SQL, Excel, Power BI, and Machine Learning** by working on real-world business challenges, case studies and developing predictive models.
- Delivered 30+ projects and assignments, including 6+ end-to-end projects in e-commerce, finance, and Entertainment , applying data cleaning, visualization, and predictive modeling techniques.
- Coordinated in project teams to build 3+ end-to-end industry case studies, performing data cleaning, modeling, and visualization, recognized for effective teamwork and significant contributions to project outcomes.

PROJECTS

HealthCare Analytics |Power BI Dashboard

SEPTEMBER 2025


 Officially Recognized by AlmaBette

- Examined and integrated 2 large hospital datasets with 500+ entries, Uncovering 5+ key trends in ,Overview ,treatment performance, trend analysis.
- Conducted end-to-end analysis in Power BI, Utilizing 15+ advanced DAX calculations and data modeling techniques to derive actionable insights from production and revenue datasets.
- Constructed 3 interactive dashboards (Overview, treatment ,trend) in Power BI, integrating filters, slicers, and navigation buttons to improve interactivity and provide actionable insights into 10+ performance indicators driving production and audience strategies.

Tags: Power BI, DAX, Power Query, Data Modeling, Dashboard Development, Reports

Sky Analyticsof Airline and Airport Operations

SEPTEMBER 2025


 Credentialed through AlmaBetter

- Audited a airlines portfolio of 70,000+ records, Analyzing financial performance, delay analysis , time-series trends, and weather forecast to uncover actionable insights and Delivering solutions to 20+ analytical questions.
- Deployed 10+ slicers and advanced Pivot Table techniques to create a fully interactive Excel dashboard, enabling multi-variable filtering, Responsive data exploration, and actionable insights for decision-making.
- Measured and visualized 6+ key performance indicators (KPIs), such as Delay rate(12.2%) and arrival time(5%), to identify segments and inform mitigation strategies.

Tags: Power BI, DAX, Power Query, Data Modeling, Dashboard Development, Reports

Play Store Reviews Sentiment Analysis

JULY 2025

 Accredited by AlmaBetter

- Scraped and analyzed 15,000+ app reviews using Python and NLP techniques to classify customer sentiments.
- Built topic modeling workflows to surface repeating negative themes, aiding the team in resolving top 10 customer pain points.
- Achieved 92% precision in detecting negative sentiment, ensuring accurate prioritization of issues.

EDA, Data Preprocessing, Feature Engineering, ML Modeling