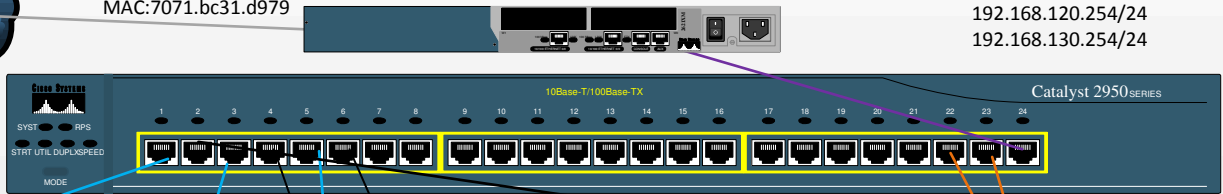


# REMOTE LAB

## CABLING AND ADDRESSING DIAGRAM

193.147.145.173/224  
GW: 193.147.145.161  
MAC: 7071.bc31.d979

192.168.98.254/24  
192.168.99.254/24  
192.168.100.254/24  
192.168.110.254/24  
192.168.120.254/24  
192.168.130.254/24



Eth Placa

VirtualBox:: 192.168.100.252/24  
User: admin - Pass vXq@z\*Ab33

PC 1  
192.168.100.252/24

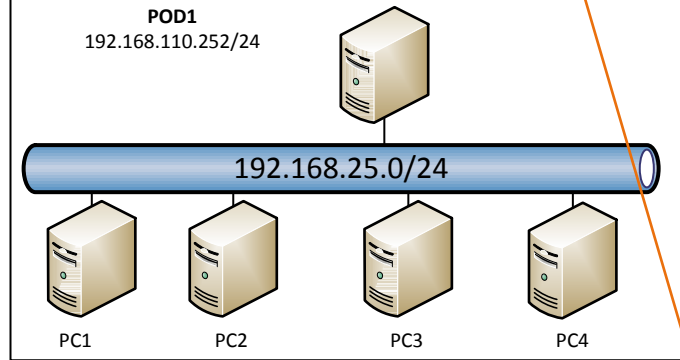


Monitoring Server  
192.168.100.2



Web:  
User: admin Pass: umh2013  
RDP:  
Windows: usuario Pass: umh2013

EthPOD



EthA

EthB

EthC

EthD

Nagios  
192.168.100.230




User: nagiosadmin  
Pass: nagios

Eth Placa

PC 2  
192.168.100.251/24

VirtualBox:: 192.168.100.251/24  
User: admin - Pass vXq@z\*Ab33

EthPOD




EthA

EthB

EthC

EthD



192.168.98.252/24  
User: root - Pass: umh2013

Access Console Ports:  
Telnet 192.168.98.252:60XX  
Where X equals port num 1-16




APC: 192.168.98.253/24  
User: apc - Pass: umh2013

Eth Placa

PC 3  
192.168.100.250/24

VirtualBox:: 192.168.100.250/24  
User: admin - Pass vXq@z\*Ab33

EthPOD



EthA

EthB

EthC

EthD