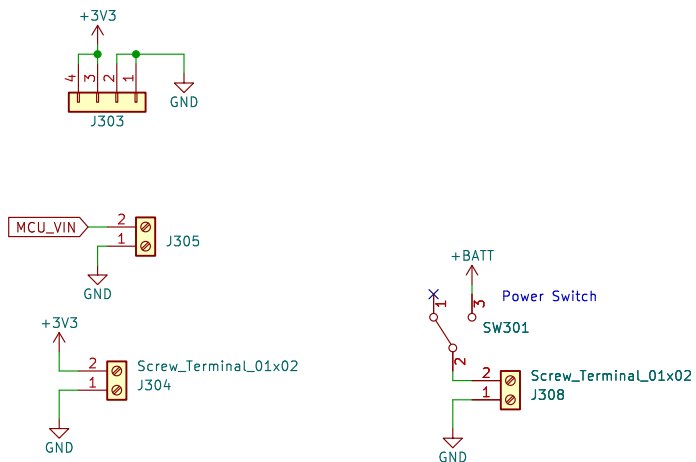
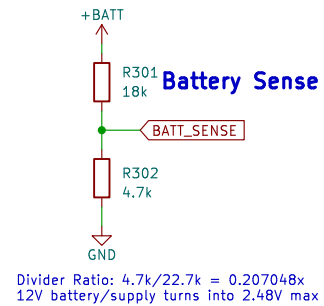




## Power Input



## Battery Sense

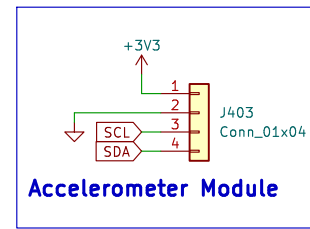
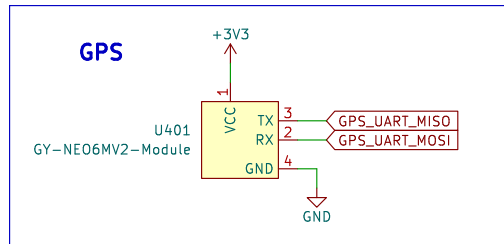
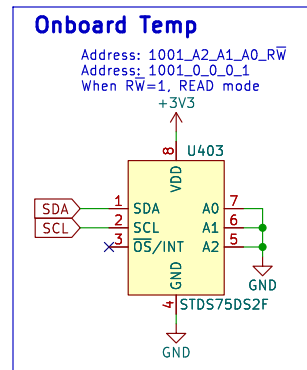
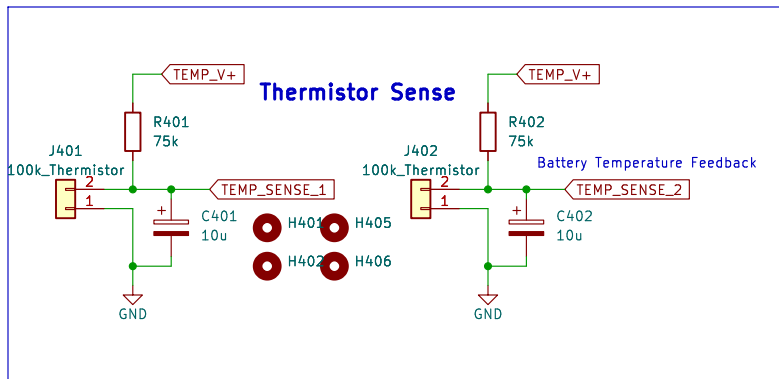


Sheet: /Power/  
File: Power.kicad\_sch

### Title:

Size: USLetter | Date: 2024-01-01  
KiCad E.D.A. kicad 7.0.9

Rev: Rev1  
Id: 3/5



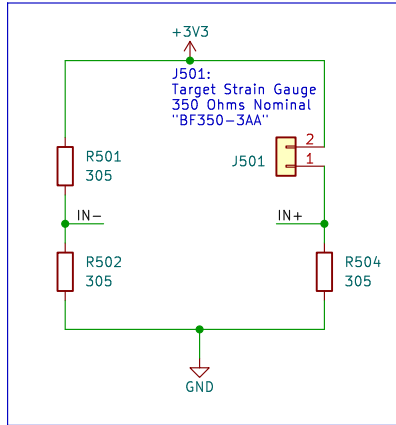
Sheet: /ModulesA/  
 File: ModulesA.kicad\_sch

#### Title:

Size: USLetter Date: 2024-01-01  
 KiCad E.D.A. kicad 7.0.9

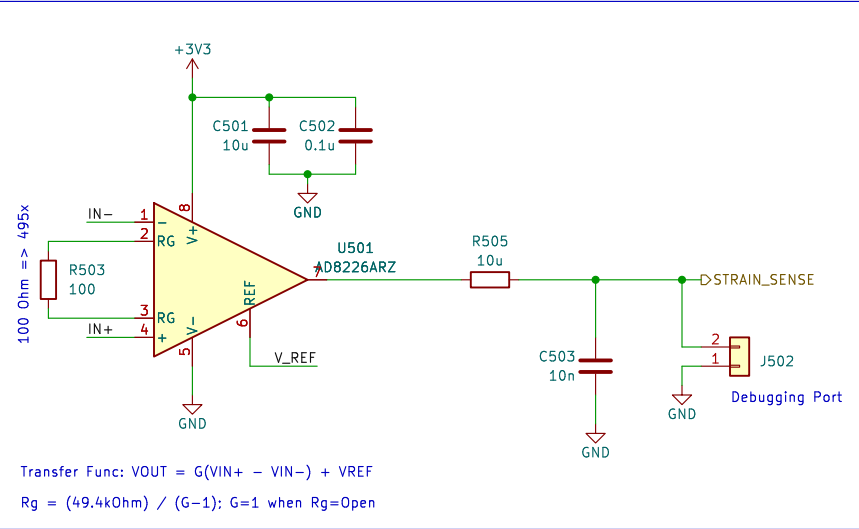
Rev: Rev1  
 Id: 4/5

## Wheatstone Bridge Section

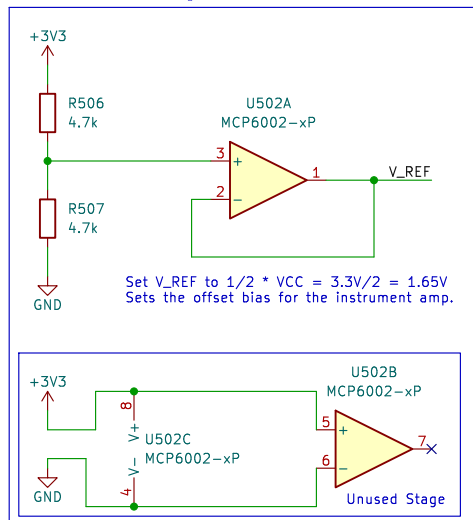


BF350-3AA Strain Gauge: <https://aliexpress.com/item/595240806.html>

## Analog Sense Section



## V\_REF Setting Section



Sheet: /Strain\_Sensor/  
 File: Strain\_Sensor.kicad\_sch

### Title:

Size: USLetter Date: 2024-01-01  
 KiCad E.D.A. kicad 7.0.9

Rev: Rev1  
 Id: 5/5