

SUPER STORE SALES DASHBOARD

Central

East

South

West

QUANTITY

22K

AVG. DELIVERY TIME

4

PROFIT

175.26K

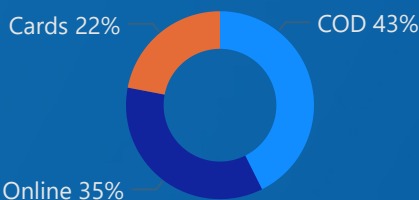
SALES

1.6M

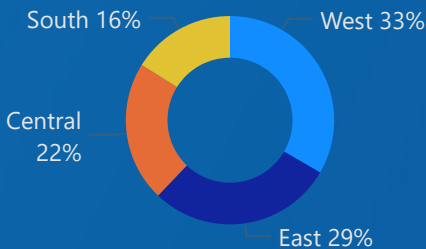
Sales by Segment



Sales by Payment Mode




Sales by Region

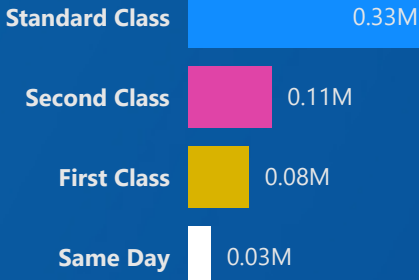


Monthly Sales by Year

Year ● 2019 ● 2020

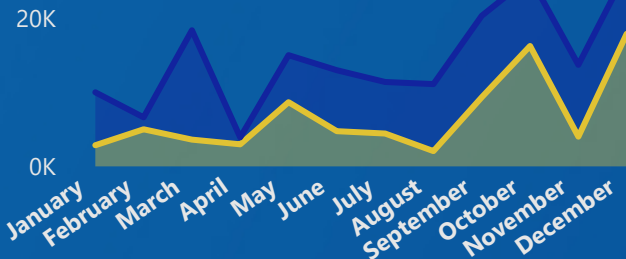


Sales by Ship Mode

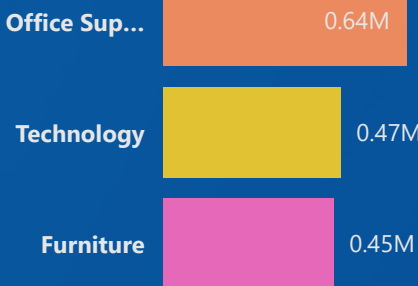


Monthly Profit by Year

Year ● 2019 ● 2020



Sales by Category



Sales and Profit by State



Sales by Sub-Category



Sales by States

