

\$10.23M

Revenue

\$104.48

ADR

368K

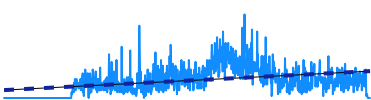
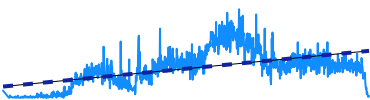
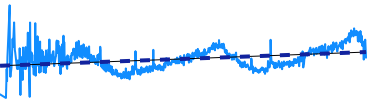
Total Nights

25.81%

Discount

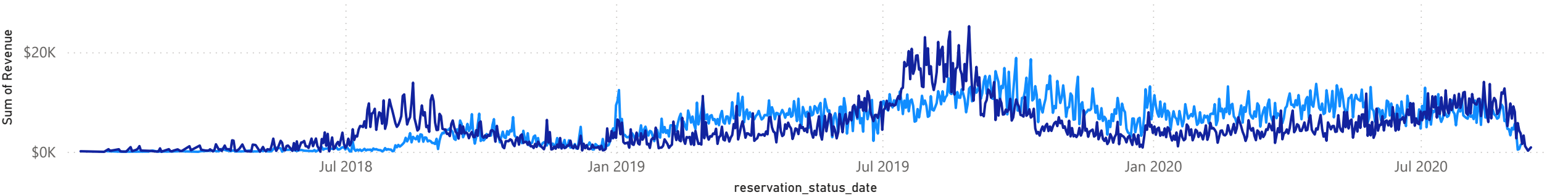
8689

Car Spaces

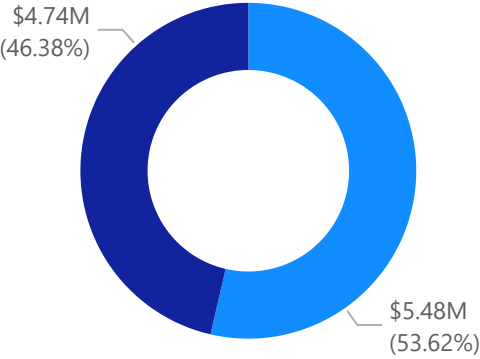


Sum of Revenue by reservation_status_date and hotel

hotel City Hotel Resort Hotel



Sum of Revenue by hotel



hotel
City Hotel
Resort Hotel

Year	Revenue	Car Spaces	Parking Percentage
2019	\$5,487,762.7906	5158	2.50%
Resort Hotel	\$2,452,973.9932	3774	3.80%
City Hotel	\$3,034,788.7974	1384	1.29%
2018	\$1,227,653.5118	1283	2.49%
Resort Hotel	\$802,370.4567	1098	3.43%
City Hotel	\$425,283.0551	185	0.95%
2020	\$3,512,102.5077	2248	2.05%
Resort Hotel	\$1,488,470.2235	1716	3.51%
City Hotel	\$2,023,632.2842	532	0.88%
Total	\$10,227,518.8101	8689	2.36%

country

All

hotel

All

