



Overall



Vehicle Type



Revenue



Cancellation



Rating

Date

Date

01-07-2024

31-07-2024

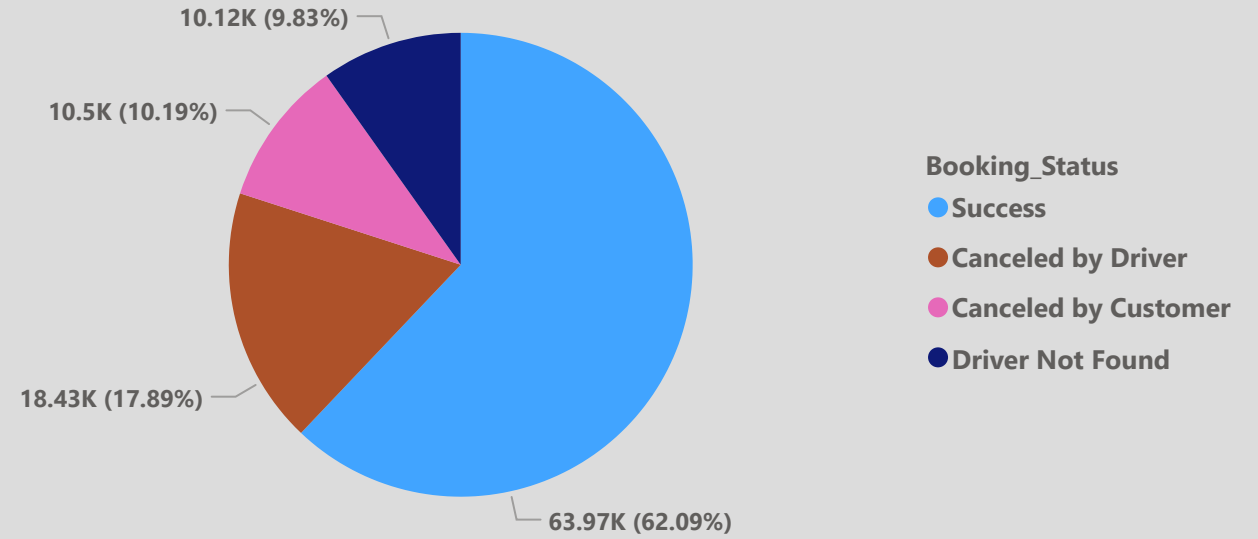
Total Bookings

1,03,024

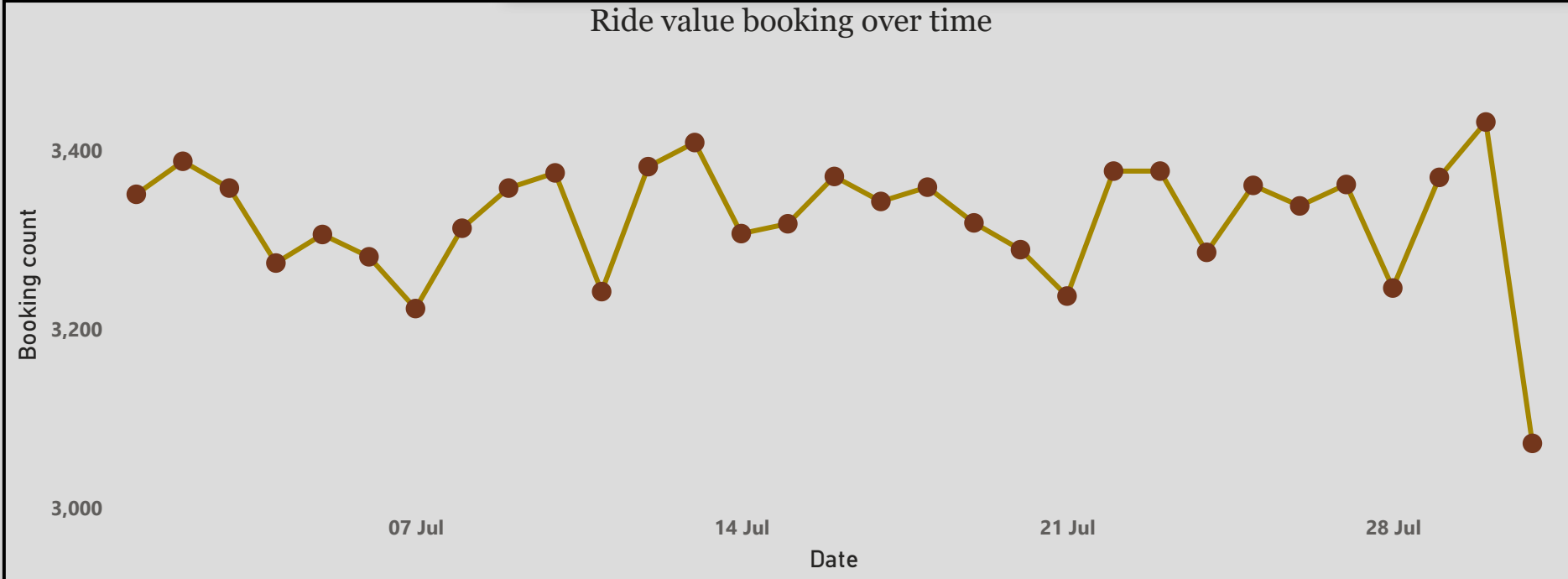
Total Booking Value

35M

Booking_Status_Breakdown



Ride value booking over time





Overall



Vehicle Type



Revenue



Cancellation



Rating

Date

Date

01-07-2024

31-07-2024

Vehicle Type	Total Booking Value	Success Booking Value	Avg. Distance Travelled	Total Distance Travelled
Prime Sedan	8.30M	5.22M	25.01	234.5K
Prime SUV	7.93M	4.88M	24.88	223.8K
Prime Plus	8.05M	5.02M	25.03	227.2K
Mini	7.99M	4.89M	24.98	225.7K
Auto	8.09M	5.05M	10.04	92.0K
Bike	7.99M	4.97M	24.93	227.7K
E-Bike	8.18M	5.05M	25.15	230.8K



Overall



Vehicle Type



Revenue

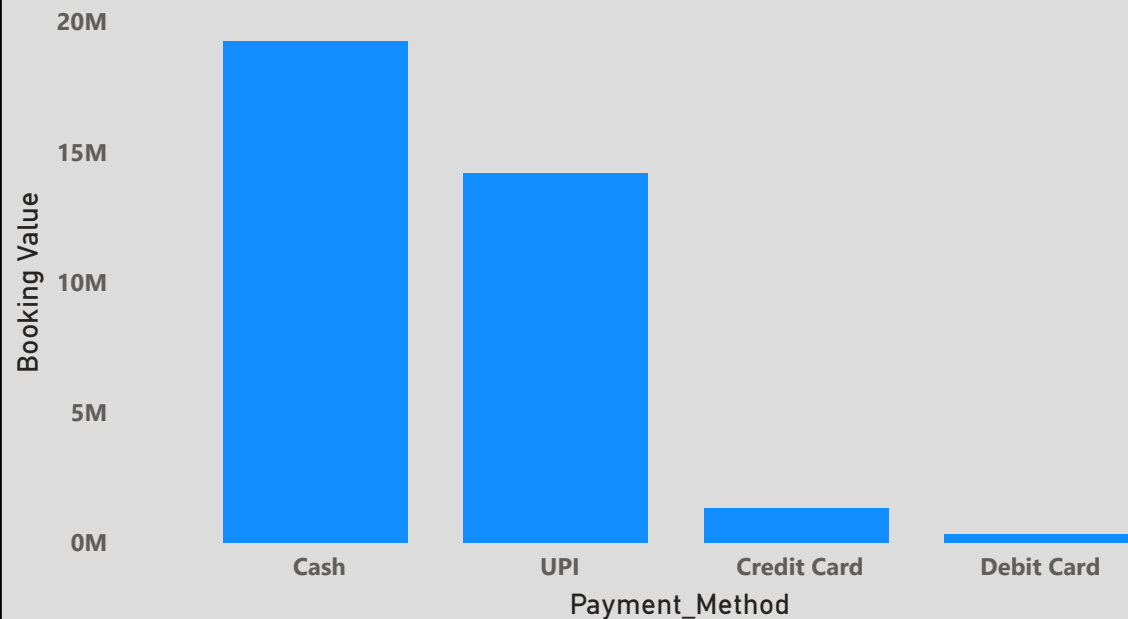


Cancellation



Rating

Revenue by Payment Method



Date

Date

01-07-2024



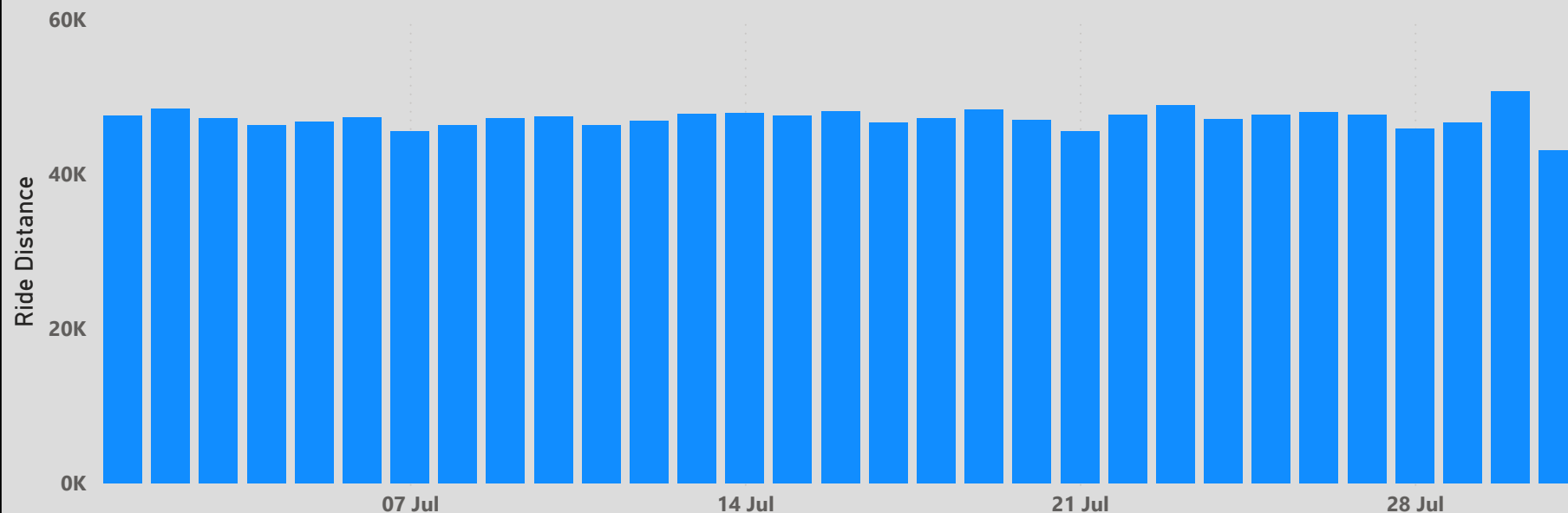
31-07-2024



Top 5 Customers

Customer_ID	Booking_Value
CID785112	8025
CID308763	6281
CID734557	6177
CID353074	6110
CID836942	6019
Total	32612

Ride Distance Distribution Per Day





Overall



Vehicle Type



Revenue



Cancellation



Rating

Date

Date

01-07-2024

31-07-2024

Total Bookings

1,03,024

Succeeded Bookings

63,967

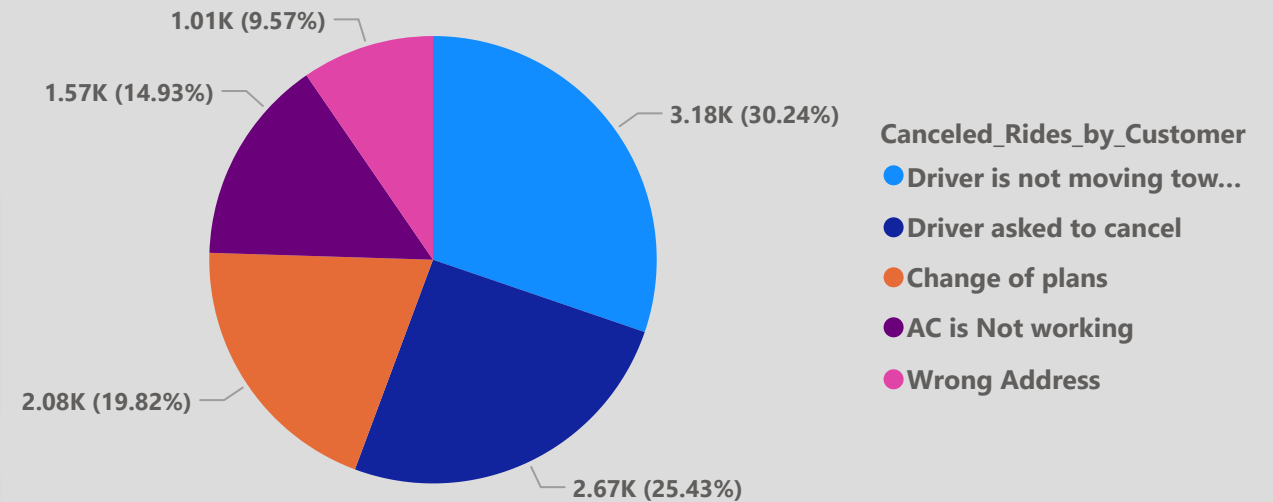
Cancelled Bookings

28,933

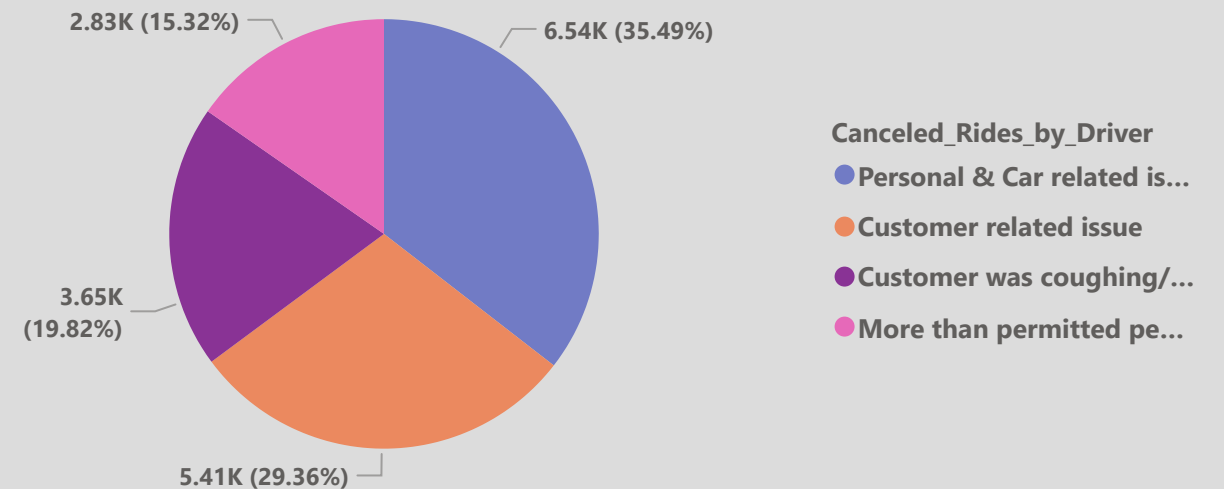
Cancellation Rate

28%

Ride Cancelled by Customer



Ride Cancelled by Driver





Overall



Vehicle Type



Revenue



Cancellation



Rating

Driver Rating

Prime Sedan	Prime SUV	Prime Plus	Mini	Auto	Bike	E-Bike
3.99	4.01	4.00	3.99	4.00	3.98	4.01

Customer Rating

Prime Sedan	Prime SUV	Prime Plus	Mini	Auto	Bike	E-Bike
4.00	4.01	4.01	4.00	4.00	3.99	3.99

Date

Date

01-07-2024



31-07-2024

