

# Credit Card Transection Report

Revenue

55M

Total interest

7.8M

Transection  
amount

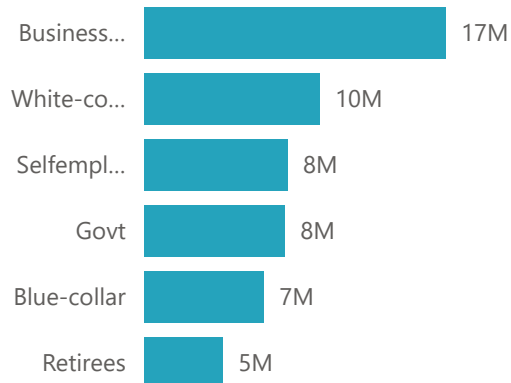
44.5M

Trasection Volume

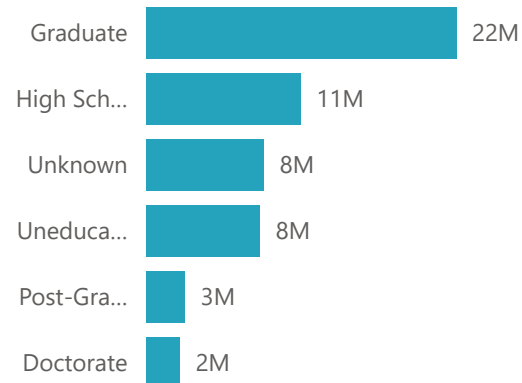
656K

Card_Category	Sum of Revenue	Sum of Total_Trans_Amt	Sum of Interest_Earned
Blue	46,139,397.74	36957875	6,495,887.74
Silver	5,586,332.28	4586746	812,081.28
Gold	2,454,072.16	2024078	373,784.16
Platinum	1,135,608.05	953314	161,629.05
Total	55,315,410.23	44522013	7,843,382.23

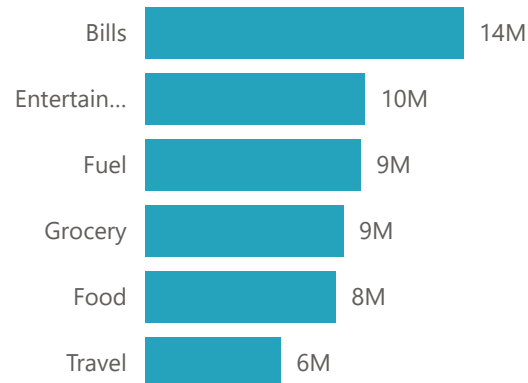
## Sum of Revenue by Customer\_Job



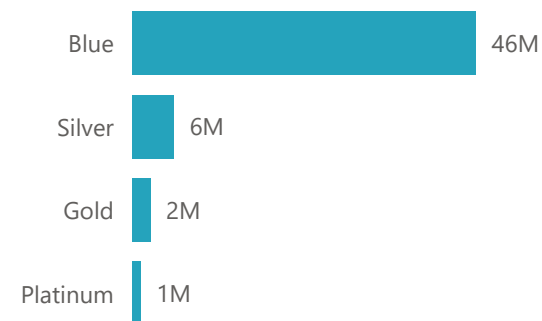
## Sum of Revenue by Education\_Level



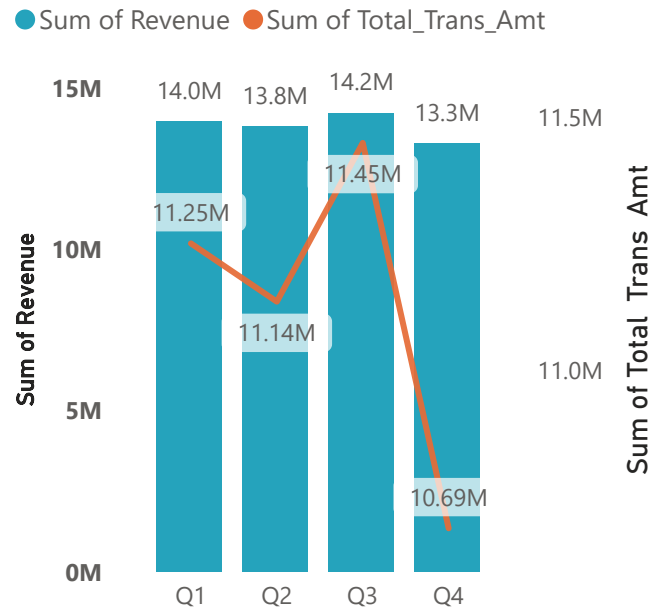
## Sum of Revenue by Exp Type



## Sum of Revenue by Card\_Category



## QTR Revenue and total transection count



Week\_Start\_Date

All

F

M

Silver

Blue

Gold

Platin...

HIGH

MEDIUM

LOW

## Sum of Revenue by Use Chip

