

# Module 2: Starting the Node Server

In this module, you install and start a Node.js server that exposes the conference data (sessions and speakers) through a set of REST services.

## Steps

---

1. Download the supporting files for this tutorial here (<https://github.com/ccoenraets/ionic-tutorial/archive/master.zip>), or clone the repository:

```
git clone https://github.com/ccoenraets/ionic-tutorial
```

If you downloaded the zip file, unzip it anywhere on your file system.

2. Open a terminal window (Mac) or a command window (Windows), and navigate (cd) to the **ionic-tutorial/server** directory
3. Install the server dependencies:

```
npm install
```

4. Start the server:

```
node server
```

If you get an error, make sure you don't have another server listening on port 5000.

5. Test the REST services. Open a browser and access the following URLs:
  - <http://localhost:5000/sessions> (<http://localhost:5000/sessions>) (for a list of conference sessions returned as a JSON document)
  - <http://localhost:5000/sessions/1> (<http://localhost:5000/sessions/1>) (for information about a specific session )

◀ Previous (install-ionic.html)

Next ▶ (create-ionic-application.html)

## Sponsored Links

**Richest Pastors in Africa 2018 - Check Out Who Is From Rwanda**

Everydaychimp

**A Browser that's 200% Faster than Chrome**

browserguides.org

**People from Rwanda cannot believe these flight prices**

Travel Deals Shop

**Doctors Were Baffled When They Saw This**

PostFun

**iCold: The ultimate solution against heat.**

iBooster

**11 Cancer Symptoms You Are Probably Ignoring**


Health &amp; Human Research

30 Comments

Ionic Tutorial

 Login ▾ Recommend 10 Tweet Share

Sort by Best ▾



Join the discussion...

LOG IN WITH

OR SIGN UP WITH DISQUS **Muawia Abuhilal** • 4 years ago

when i use command in cdm " noder derver "

then trying to open the links , only i see the code , what is the problem ?

48   • Reply • Share ›**angelxmoreno** ➔ Muawia Abuhilal • 4 years ago



"node server" not "noder derver"

1 ^ | v • Reply • Share ›



**Phanindra B** → angelxmoreno • 3 years ago

:)

^ | v • Reply • Share ›



**Webster** • a year ago

I am getting Cannot GET /.

What does this mean ?


1 ^ | v • Reply • Share ›



**Ramachandran** • 3 years ago

Working fine.. Thanks you so much... How to deploy into amazon server. Please help

1 ^ | v • Reply • Share ›



**Zachary Buckholz** • 2 years ago

When using Docker you will need to tell let node know it should listen on all local IPs not just the loopback address.

I edited the server/server.js file on line 27 to add the 0.0.0.0 IP which means all IPs assigned to the docker container.

Before


```
app.listen(app.get('port', function () {
```

After

```
app.listen(app.get('port'), "0.0.0.0", function () {
```

Now I can connect to the server using `http://localhost:5000/sessions` from my laptop running Docker.


^ | v • Reply • Share ›



**Sarvesh Gundi** • 2 years ago

i try to run 'node server'. it is running form last 12 hours any body tell me how much time it will take for running this command.

^ | v • Reply • Share ›



**Chatofrey Dev** • 2 years ago

After installing the server dependencies with "npm install", just run "npm start" and the server will run

^ | v • Reply • Share ›



**Sarvesh Gundi** → Chatofrey Dev • 2 years ago

no need to run node server

then how much time it will take to run this command

^ | v • Reply • Share ›



**Andre Carneiro** • 3 years ago

doesn't work!

```
andre@horrorscope:~/Estudos/ionic/myApp/ionic-tutorial/server$ node server.js
module.js:471
throw err;
^
```

```
Error: Cannot find module 'body-parser'
at Function.Module._resolveFilename (module.js:469:15)
at Function.Module._load (module.js:417:25)
at Module.require (module.js:497:17)
at require (internal/module.js:20:19)
at Object.<anonymous> (/home/andre/Estudos/ionic/myApp/ionic-tutorial/server/server.js:2:23)
at Module._compile (module.js:570:32)
at Object.Module._extensions..js (module.js:579:10)
at Module.load (module.js:487:32)
at tryModuleLoad (module.js:446:12)
at Function.Module._load (module.js:438:3)
```

^ | v • Reply • Share ›



**Andre Carneiro** ➔ Andre Carneiro • 3 years ago

I've installed this 'body-parser' with -g option. Now the problem is another module. Where is the dependencies information ?

^ | v • Reply • Share ›



**Gerard Jan Celestial Estrada** ➔ Andre Carneiro • a year ago

how to install "body-parser" mr. carniero?

^ | v • Reply • Share ›



**Andre Carneiro** ➔ Andre Carneiro • 3 years ago

Now server.js script is running. Dependencies modules that was missed in my case:

```
body-parser
method-override
```

Maybe someone could put this two guys on dependencies list... Please?

Cheers!

^ | v • Reply • Share ›



**ashish gautami** • 3 years ago

some buddy help me plz

^ | v • Reply • Share ›

**ashish gautami** • 3 years ago

when i start node sever in cmd it show me  
 C:\Users\Admin>node server  
 module.js:327  
 throw err;  
 ^

Error: Cannot find module 'C:\Users\Admin\server'  
 at Function.Module.\_resolveFilename (module.js:325:15)  
 at Function.Module.\_load (module.js:276:25)  
 at Function.Module.runMain (module.js:441:10)  
 at startup (node.js:139:18)  
 at node.js:968:3

^ | v • Reply • Share ›

**Tim** ➔ ashish gautami • 3 years ago • edited

You need to start it inside the server directory, where server.js is.

1 ^ | v • Reply • Share ›

**Luis Carlos** • 4 years ago

I can't access thr URLs to test the REST services, however I was able to install everything properly to this point. Any suggestions? Thanks

^ | v • Reply • Share ›

**Sukanta** • 4 years ago

Please help me to resolve this pl plz plz

C:\Users\HARIOM\Documents\GitHub> npm install  
 npm ERR! install Couldn't read dependencies  
 npm ERR! Windows\_NT 10.0.10586  
 npm ERR! argv "C:\\Program Files\\nodejs\\node.exe" "C:\\Program  
 Files\\nodejs\\node\_modules\\npm\\bin\\npm-cli.js" "install"  
 npm ERR! node v4.2.4  
 npm ERR! npm v2.14.12  
 npm ERR! path C:\Users\HARIOM\Documents\GitHub\package.json  
 npm ERR! code ENOPACKAGEJSON  
 npm ERR! errno -4058  
 npm ERR! syscall open

npm ERR! package.json ENOENT: no such file or directory, open  
 'C:\Users\HARIOM\Documents\GitHub\package.json'  
 npm ERR! package.json This is most likely not a problem with npm itself.  
 npm ERR! package.json npm can't find a package.json file in your current directory.

npm ERR! Please include the following file with any support request:  
 npm ERR! C:\Users\HARIOM\Documents\GitHub\npm-debug.log

^ | v • Reply • Share ›



**Luis Carlos** → Sukanta • 4 years ago

You must install the dependencies in the same folder where the package.json is located. If you downloaded the zip, then you'll have to locate in "ionic-tutorial-master/server" in the cmd, and install dependencies there

59 ^ | v • Reply • Share ›



**Proklos** • 4 years ago

Hi,

when I run 'node server' I get this error:

```
Error: Cannot find module '/Volumes/Macintosh HD/projects/ionic-tutorials/conference/server'
at Function.Module._resolveFilename (module.js:327:15)
at Function.Module._load (module.js:278:25)
at Function.Module.runMain (module.js:431:10)
at startup (node.js:141:18)
at node.js:977:3
```

Tried to uninstall and install npm again. Didn't work.

Any ideas? What I do not understand is that I do not have a folder /server.

^ | v • Reply • Share ›



**Rahul** • 4 years ago

Getting this error.....how to resolve???

Error: Cannot find module 'body-parser'

```
at Function.Module._resolveFilename (module.js:336:15)
at Function.Module._load (module.js:278:25)
at Module.require (module.js:365:17)
at require (module.js:384:17)
at Object.<anonymous> (/home/apoorva/Desktop/ionic-tutorial/server/server.js:2:23)
at Module._compile (module.js:460:26)
at Object.Module._extensions..js (module.js:478:10)
at Module.load (module.js:355:32)
at Function.Module._load (module.js:310:12)
at Function.Module.runMain (module.js:501:10)
^ | v • Reply • Share ›
```



**Alappan Krishnan** → Rahul • 4 years ago

you people use body-parser module in our project but didn't install the your application. On

— you people use body-parser module in our project but didn't install the your application. So you need to install body-parser module.

^ | v • Reply • Share ›



**SirPaulMuaddib** • 4 years ago

Can tell me the difference between "routing" and "Restful service"?

Are they both the same thing?

^ | v • Reply • Share ›



**Phanindra B** → SirPaulMuaddib • 3 years ago

They both sound the same, basically a "protocol" for creating your URLs.

^ | v • Reply • Share ›



**fenng** • 4 years ago

Got following error:

Solution, delete the node\_modules folder, run `sudo npm install -g`, then run `npm install` again, problem solved.

module.js:340

throw err;

^

Error: Cannot find module 'depd'

at Function.Module.\_resolveFilename (module.js:338:15)

at Function.Module.\_load (module.js:280:25)

at Module.require (module.js:364:17)

at require (module.js:380:17)

---

[see more](#)

^ | v • Reply • Share ›



**fenng** → fenng • 4 years ago

For mac user, nodejs is not necessary, use:

`python -m SimpleHTTPServer 5000`

will do the trick.

^ | v • Reply • Share ›



**Oliver Mensah** • 4 years ago

My server response is Cannot Get

^ | v • Reply • Share ›



**Alappan Krishnan** → Oliver Mensah • 4 years ago

What response did you sent.

^ | v • Reply • Share ›



**Oliver Mensah** → Oliver Mensah • 4 years ago

Have seen the mistake I did but can you please help me know how to create a server like this?

You can pass me the link to study it.

Thanks

^ | v • Reply • Share ›



**Alappan Krishnan** → Oliver Mensah • 4 years ago

<http://www.sitepoint.com/cr...>

^ | v • Reply • Share ›

#### Sponsored Links

### A Browser that's 200% Faster than Chrome

[browserguides.org](http://browserguides.org)

### Richest Pastors in Africa 2018 - Check Out Who Is From Rwanda

Everydaychimp

### People from Rwanda cannot believe these flight prices

Travel Deals Shop

### Doctors Were Baffled When They Saw This

PostFun

### iCold: The ultimate solution against heat.

iBooster

### 11 Cancer Symptoms You Are Probably Ignoring

Health & Human Research



## MODULES

1. Installing Ionic (install-ionic.html)
2. Starting the Node Server (start-node-server.html)
3. Creating an Ionic Application (create-ionic-application.html)
4. Creating the Session Service (create-angular-service.html)
5. Creating the Session Controllers (create-angular-controller.html)
6. Creating Templates (create-ionic-template.html)
7. Routing (angular-ui-router.html)
8. Building the Project (build-ionic-project.html)
9. Facebook Integration (ionic-facebook-integration.html)

Tweet

Follow @ccoenraets

11.9K followers

---

Christophe Coenraets, 2014