

Aviation Training Performance Dashboard - 2024

01/01/2024



31/12/2024



location

All



Total Training Sessions

2500

Total Hours

10K

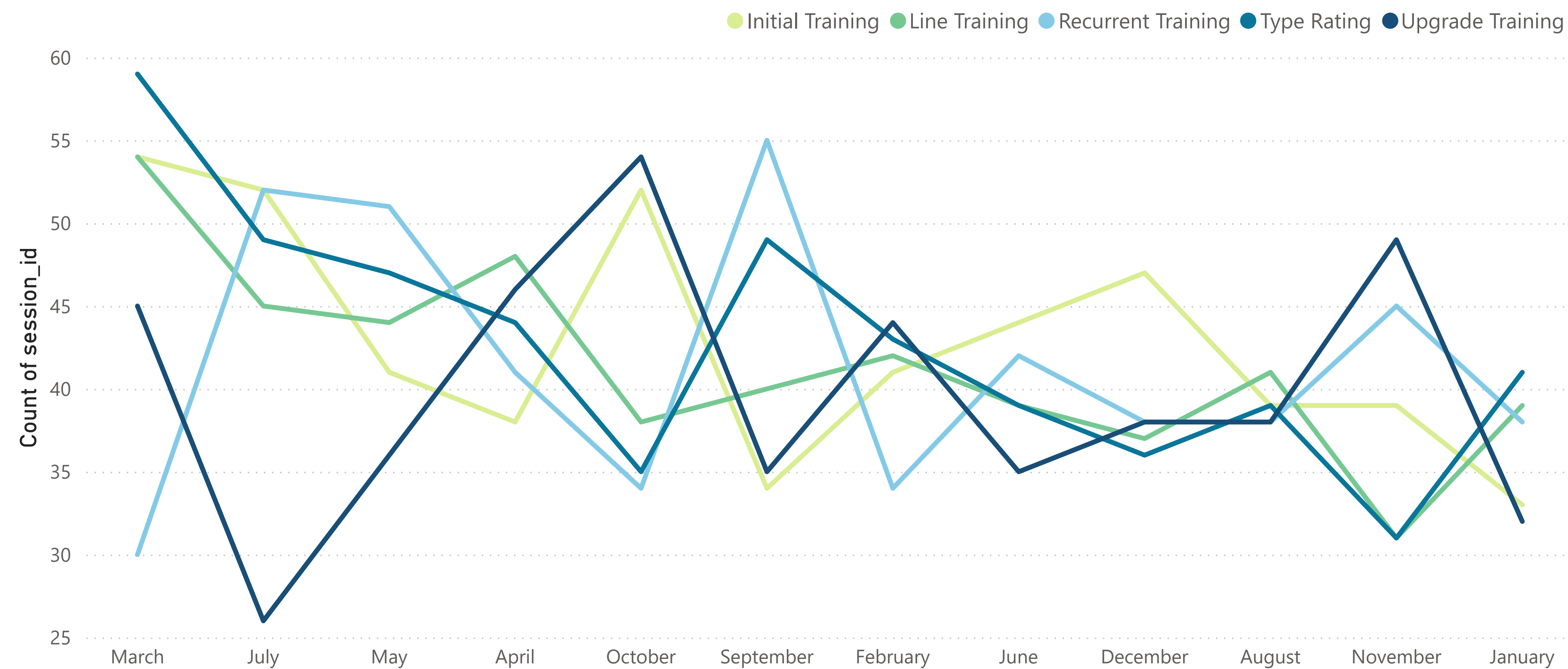
Total Revenue

5.70M

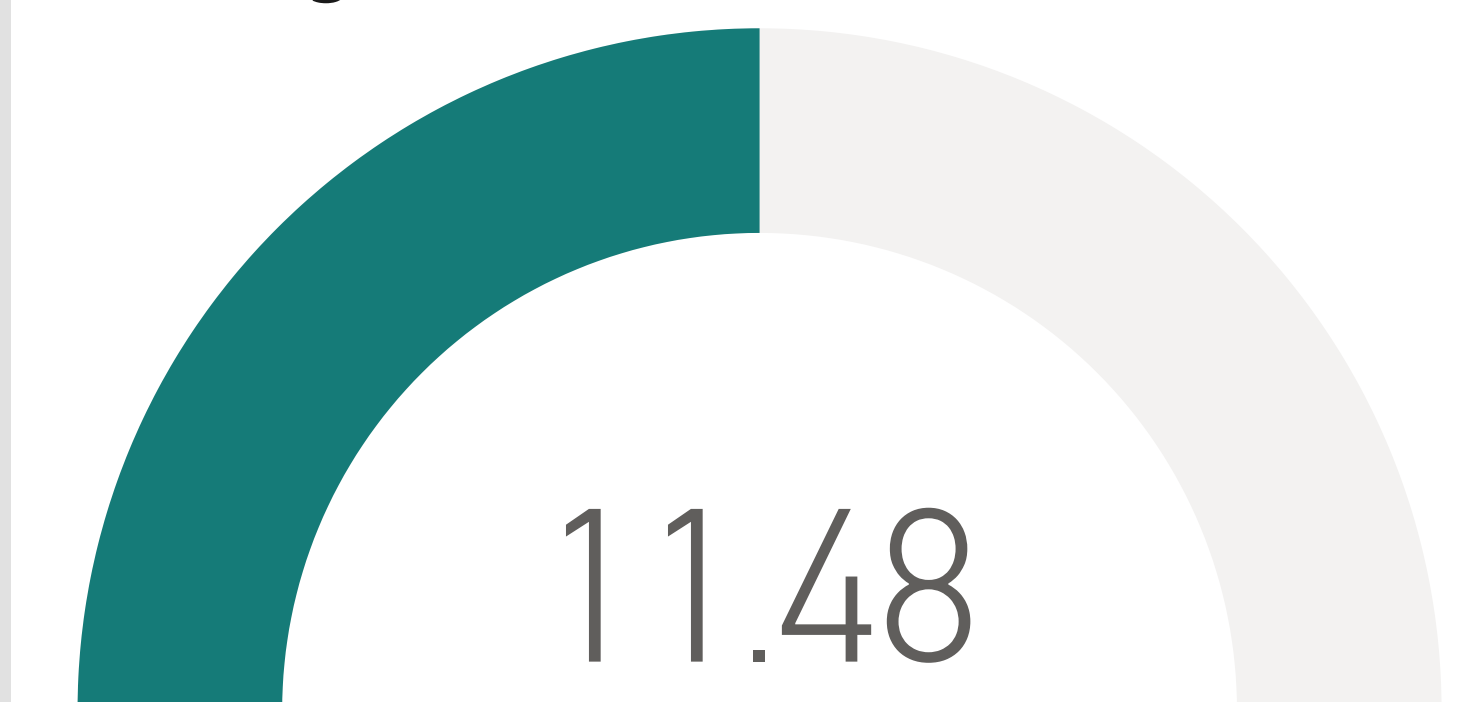
Avg Student Satisfaction

3.89

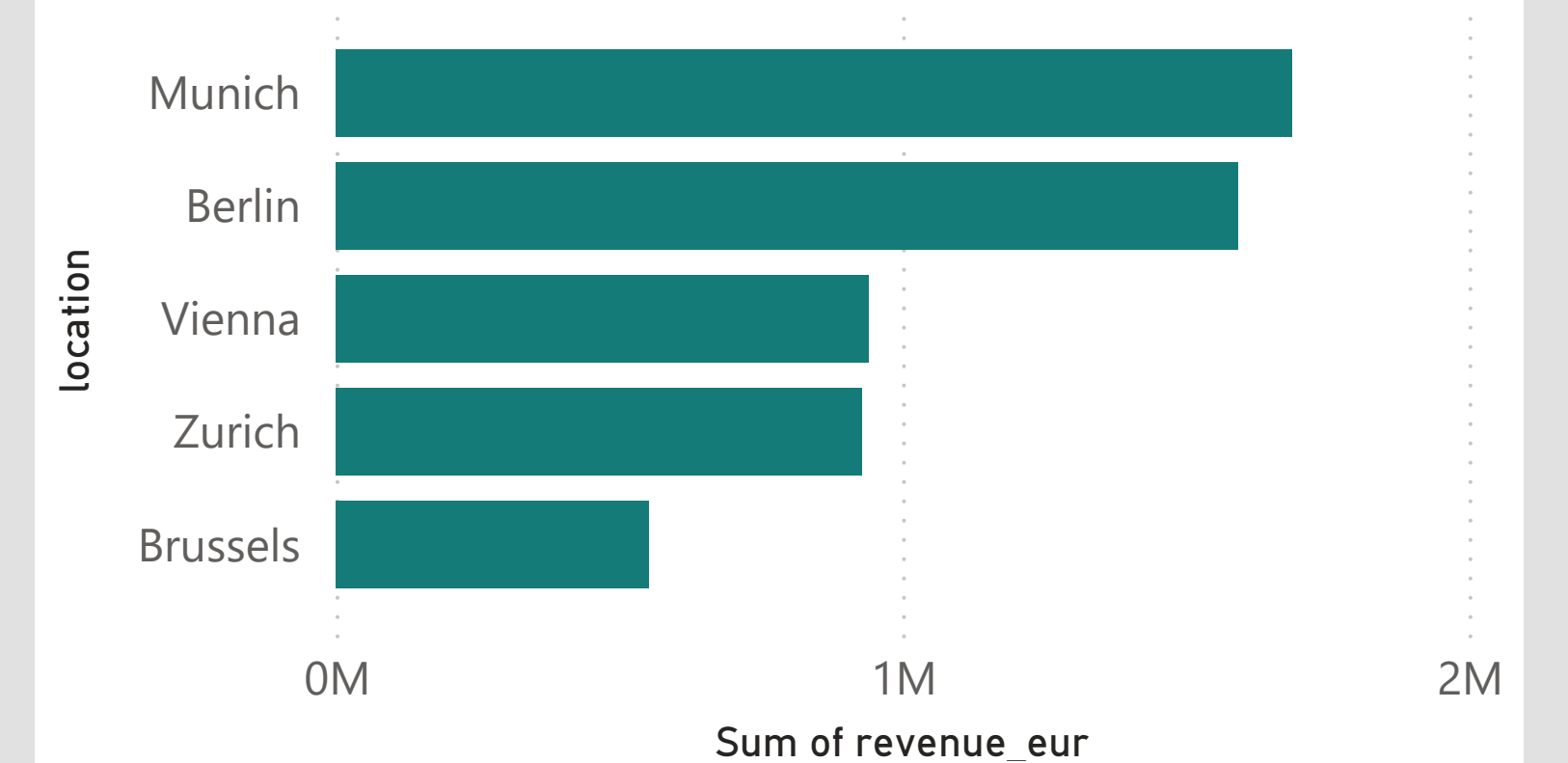
Training Sessions by Month and Type



Average Simulator Utilization Rate



Revenue by Location



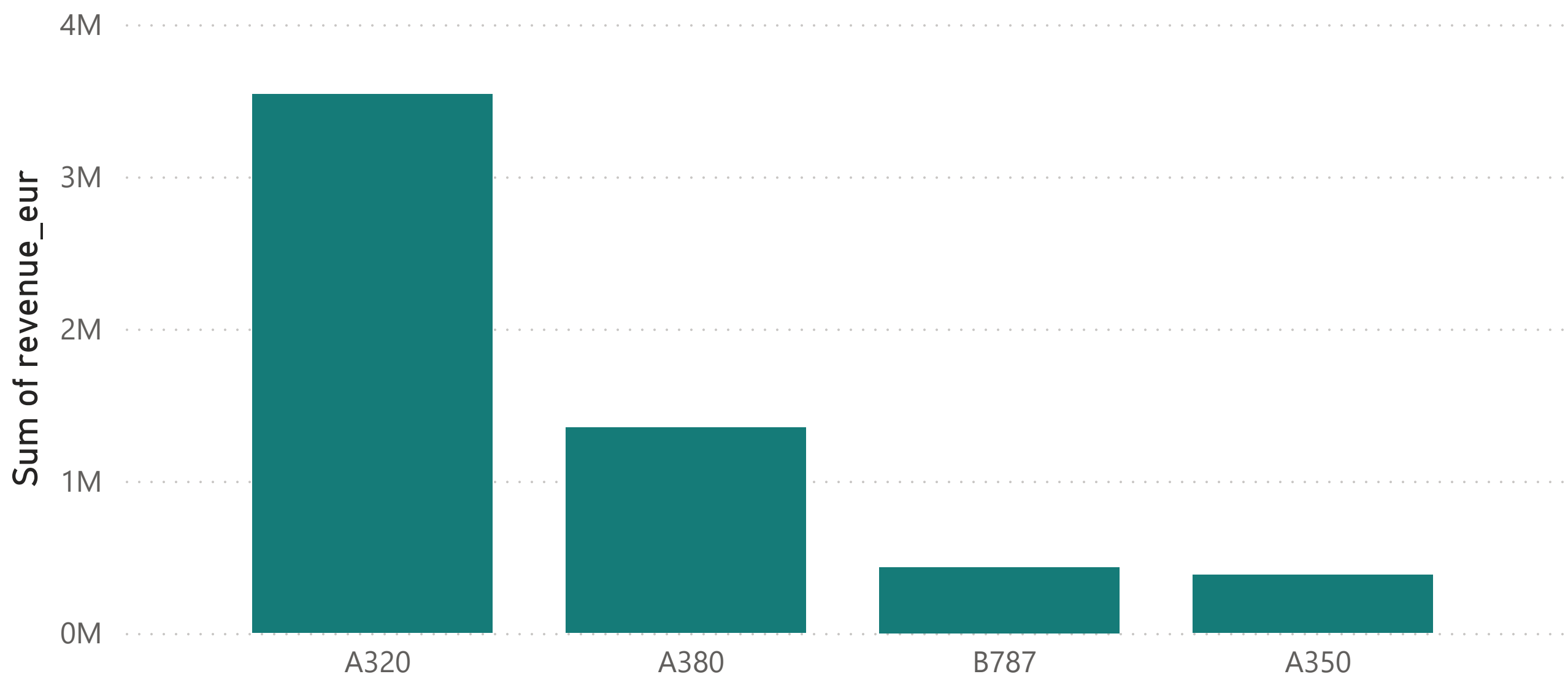


Simulator Performance Dashboard

Simulator Utilization Rate by Month (%)

simulator_id	1	2	3	4	5	6	7	8	9	10	11	12
SIM-001	7.33	15.85	11.13	10.02	11.70	9.48	10.08	13.85	14.80	7.18	15.18	16.08
SIM-002	11.18	11.58	13.30	17.40	7.83	10.12	10.57	11.23	11.60	12.40	6.32	8.13
SIM-003	9.98	14.52	10.57	13.83	10.20	12.35	14.17	10.50	8.97	6.38	9.32	13.48
SIM-004	10.02	11.53	12.25	10.03	14.07	5.90	12.02	8.00	11.07	13.15	10.37	13.12
SIM-005	11.35	12.87	17.23	17.43	13.10	9.33	12.90	11.27	8.80	10.57	12.38	9.17
SIM-006	10.85	10.85	19.40	13.27	7.00	12.15	15.27	10.85	14.57	14.73	10.73	8.23
SIM-007	12.72	8.28	11.98	7.92	15.50	10.03	14.35	12.37	13.43	10.30	9.98	14.13
SIM-008	7.62	9.70	15.18	9.95	12.48	9.93	11.93	9.63	11.23	12.07	8.38	8.37
SIM-009	13.73	11.10	19.58	12.25	10.17	11.85	12.03	12.37	14.83	19.37	11.83	13.78
SIM-010	6.62	12.68	13.20	8.63	15.40	13.93	15.12	7.97	9.75	11.38	8.30	7.83
SIM-011	8.58	11.13	13.45	15.08	15.85	11.18	10.53	9.15	9.32	8.65	10.28	11.72
SIM-012	11.43	10.68	7.83		8.50	15.22	12.20	9.73	13.68	9.77	12.60	8.30

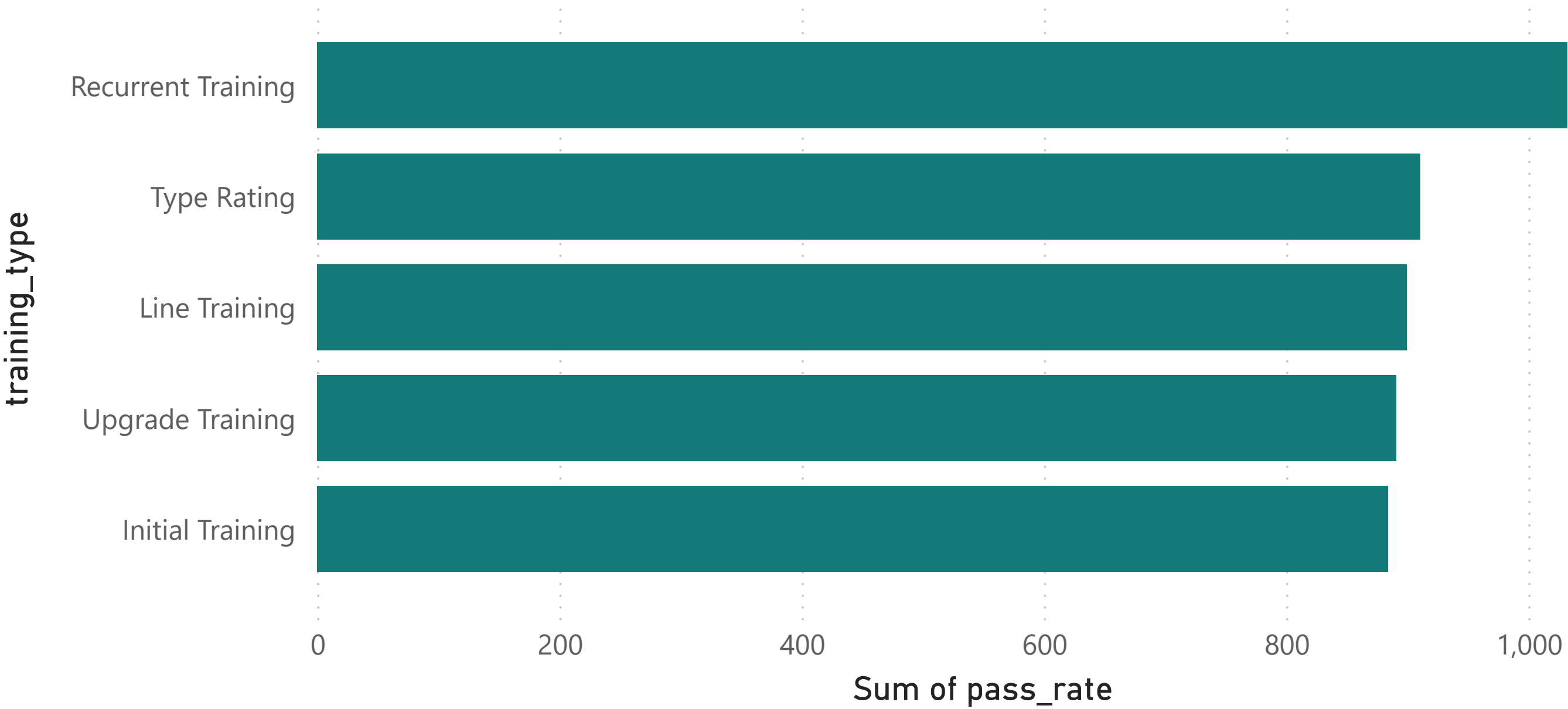
Performance by Aircraft Type



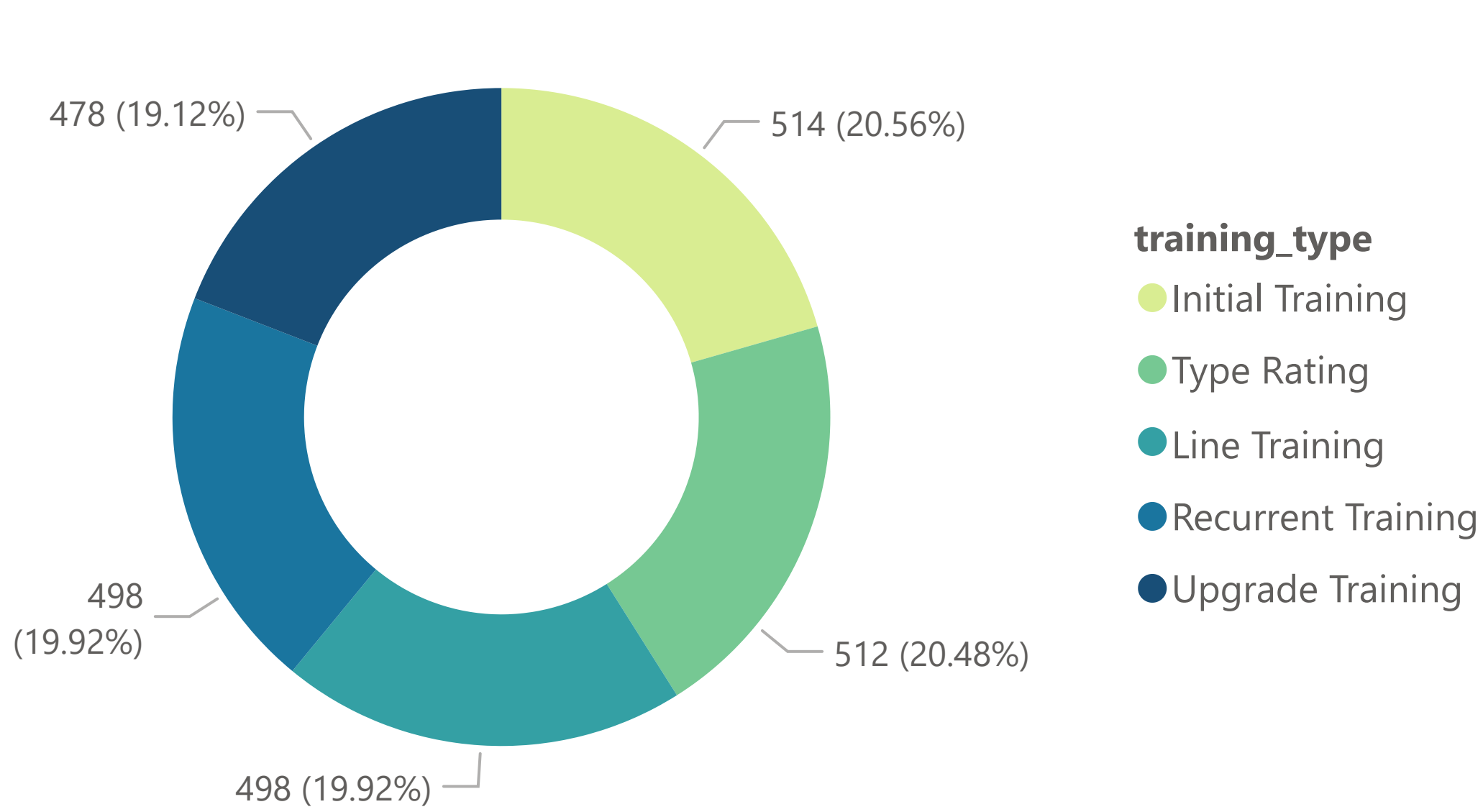
simulator_id	aircraft_type	location	Sum of total_hours_used	Average of utilization_rate
SIM-009	A320	Berlin	977.40	13.58
SIM-006	A320	Zurich	887.40	12.33
SIM-005	A380	Brussels	878.40	12.20
SIM-001	A320	Munich	856.20	11.89
SIM-007	A350	Zurich	846.00	11.75
SIM-011	A380	Vienna	809.60	11.24
SIM-003	A320	Munich	805.60	11.19
SIM-002	A320	Berlin	790.00	10.97
SIM-004	A380	Munich	789.10	10.96
SIM-010	B787	Munich	784.90	10.90
Total			9,917.30	11.48

Training Quality Dashboard

Pass Rate by Training Type (%)



Session Distribution by Training Type



Top Instructors by Performance

instructor_id	certification_level	total_sessions	pass_rate	avg_satisfaction
INST-001	Senior	126	74.60	3.91
INST-002	Standard	20	60.00	3.90
INST-003	Standard	135	80.74	3.90
INST-004	Standard	50	84.00	4.12
INST-006	Standard	53	83.02	3.89
INST-007	Senior	18	61.11	3.67
INST-008	Standard	71	81.69	3.85
INST-009	Standard	115	76.52	3.83
INST-010	Standard	172	75.00	4.05
INST-011	Standard	152	76.32	3.87
INST-012	Senior	48	79.17	3.92

Student Satisfaction Trend

