

Stock Market Analysis

Max of Market Cap (Cr.)

616,301.33

Max of Current Price

7,244.95

Max PE Ratio

63.81

Max of Yesterday Closing Price

7,153.35

Total Market Cap(Cr.)

2,054,628.63

Stocks list with Market Cap

Market cap (in ...

7,451.47 616,301.33

	Stock	Market cap (in Rs Cr.) ▾
1.	HUL	616,301.33
2.	L&T	302,617.17
3.	Ultratech Cement	208,975.8
4.	M&M	158,785.37
5.	Tata Steel	147,293.6
6.	Ambuja Cement	102,995.36
7.	Eicher Motor	86,543.23
8.	PI industries	49,475.63
9.	TVS	47,610.06

1 - 26 / 26



Stock

Enter a value

Current price

Equals ▾

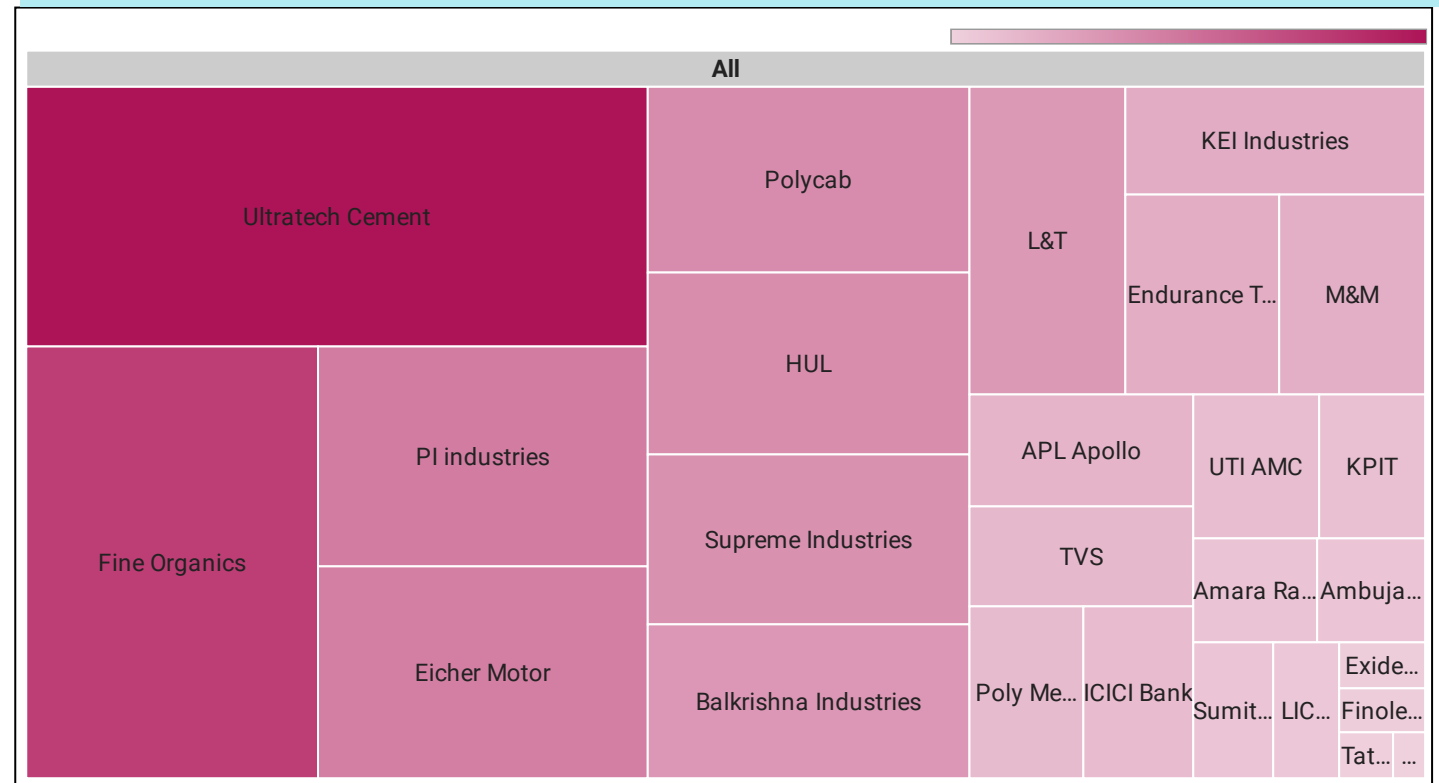
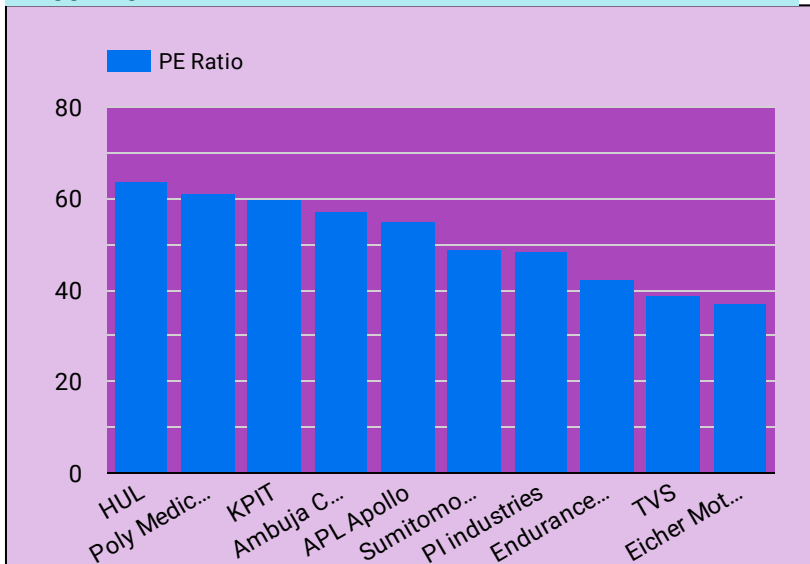
Enter a value

Stock ▾

Industry ▾

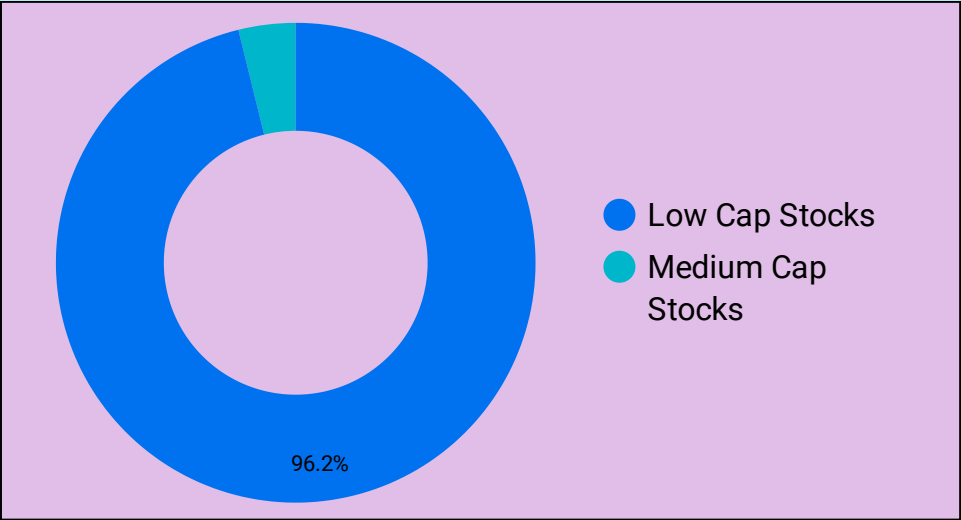
Stock Sizes as per Current Prices

Stacks with % Below 52 Week high and % Above 52 Week Low

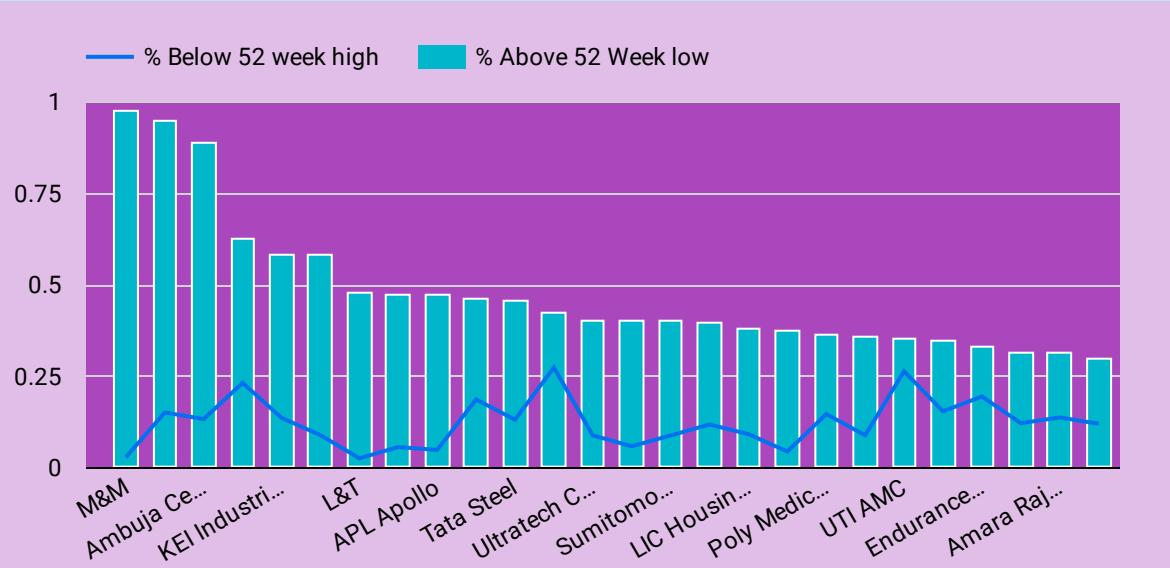


Stock Market Analysis

Cap Size for Stacks



Stacks with % Below 52 Week high and % Above 52 Week Low



Stocks sizes as per Changes Rate



Stocks details with % 52 Week High and Low

	Stock	52 Week Hig...	52 Week Low
1.	Ultratech Cement	7,946	5,157.05
2.	Fine Organics	7,328.75	3,457.1
3.	Eicher Motor	3,889.65	2,159.55
4.	PI industries	3,698.45	2,333.55
5.	Polycab	3,025	2,043.85
6.	HUL	2,741.6	1,901.55
7.	Supreme Industries	2,607.65	1,666.25
8.	Bellissima Industries	2,527.45	1,600.55