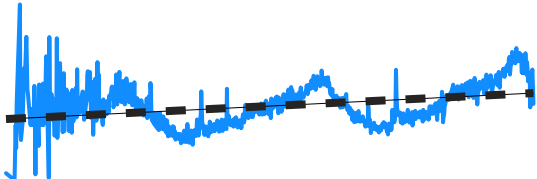


\$10.23M

Sum of Revenue

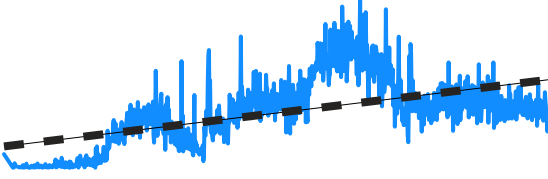
\$104.44

Average of adr



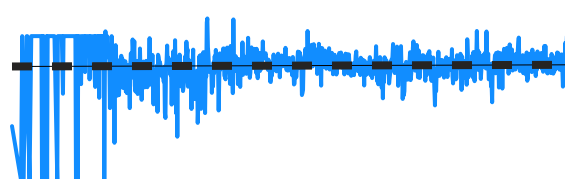
367.94K

Total Nights



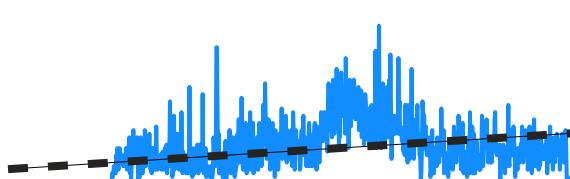
25.80%

Average of Discount



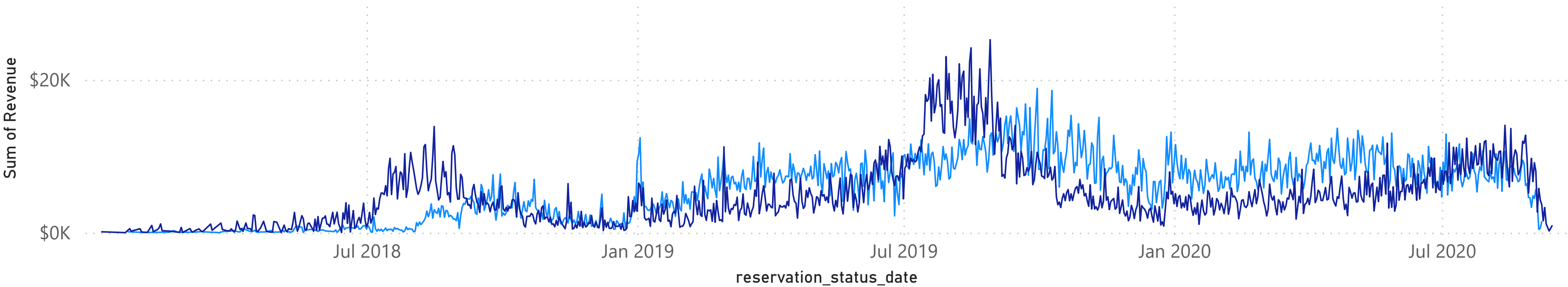
8.69K

Car spaces



Sum of Revenue by reservation_status_date and hotel

hotel ● City Hotel ● Resort Hotel



Revenue by hotel

Year	Sum of Revenue	Sum of required_car_parking_spaces	Parking Tickets
2018	\$1,228,662.336500004	1,283.00	2.49%
City Hotel	\$425,842.4950000025	185.00	0.95%
Resort Hotel	\$802,819.841500002	1,098.00	3.43%
2019	\$5,490,161.455499962	5,161.00	2.50%
City Hotel	\$3,035,949.013499984	1,384.00	1.29%
Resort Hotel	\$2,454,212.441999978	3,777.00	3.80%
2020	\$3,512,222.125499988	2,248.00	2.05%
City Hotel	\$2,023,758.283499975	532.00	0.88%
Resort Hotel	\$1,488,463.842000013	1,716.00	3.51%
Total	\$10,231,045.91749995	8,692.00	2.36%

