

APPLICATIONS ANALYSIS

87.02K

Sum of ToTal Application

21.69M

Sum of Total Target

2757M

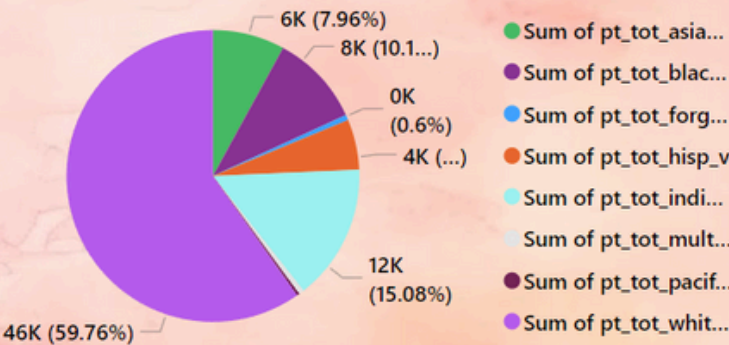
Sum of Trust_Funds

357M

Sum of Fedral_Funds



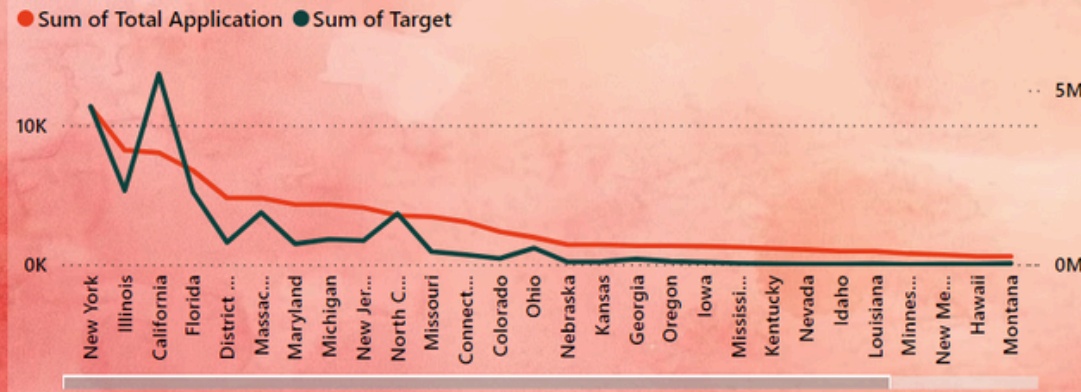
Percentage of Applications by Race



Total Application by State Geo



Total Applications vs. Target Trend by State



Tabular Presentation of Universities and Funds

University	Sum of Federal_Funds	Sum of Trust-Funds
A. T. Still University of Health Sciences	38,085,780.00	149,093,964.00
Adelphi University	45,761,288.00	554,065,144.00
Air Force Institute of Technology	45,634,930.00	545,251,880.00
Albany Medical College	34,320,966.00	415,548,858.00
American International College	12,643,728.00	288,880,395.00
American University	150,303,920.00	501,588,464.00
Andrews University	39,403,998.00	783,605,871.00
Appalachian State University	30,412,508.00	1,244,451,194.00
Assumption College	8,429,152.00	192,586,930.00
Total	27,835,012,737.00	260,482,406,572.00

UNIVERSITY ANALYSIS →

[CLICK TO GET DASHBOARD LINK](#)



UNIVERSITY ANALYSIS

87.02K

Sum of ToTal Application

To exit full screen, press Esc

Sum of Total Target

2757M

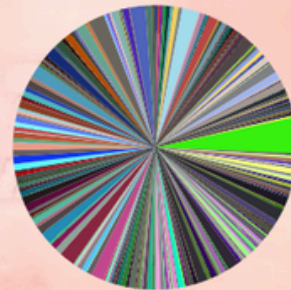
Sum of Trust_Funds

357M

Sum of Fedral_Funds



% of Applications Vs Universities Fund Allocations Year 2016

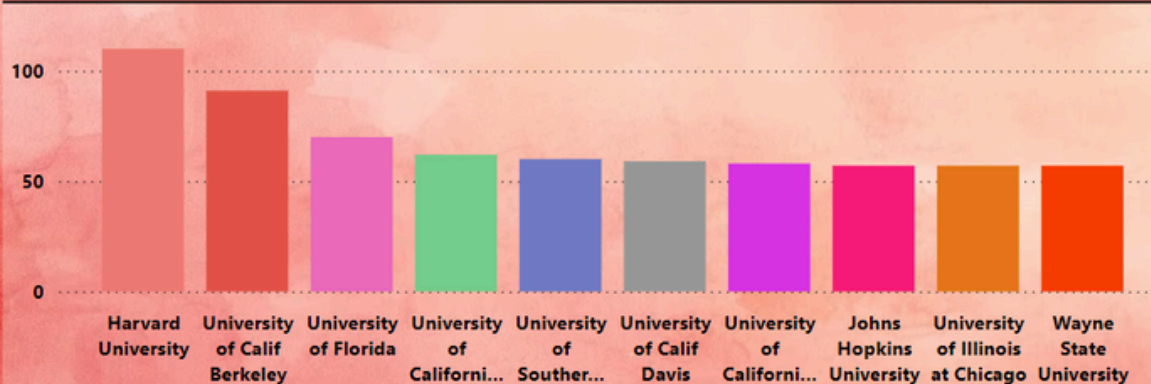


- A. T. Still Universi...
- Adelphi University
- Air Force Institut...
- Albany Medical C...
- American Interna...
- American Univers...
- Andrews University
- Appalachian Stat...

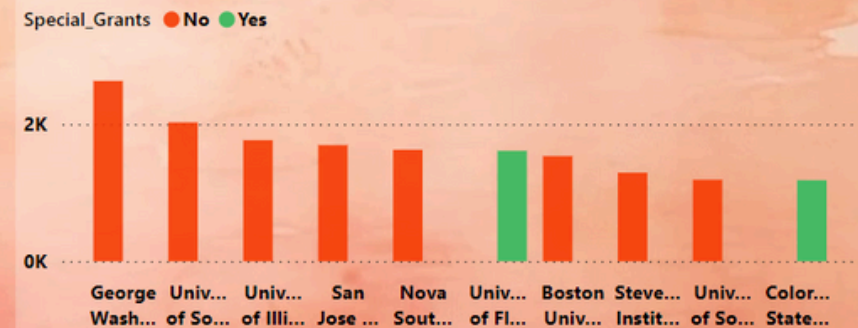
Bottom 10 Universities by Applications Year 2016

Institution_Name	Sum of Total Application
Augusta State University	1
Cameron University	1
College of New Jersey The	1
Colorado State University - Pueblo	1
Connecticut College	1
Ferris State University	1
Fuller Theological Seminary	1
Ithaca College	1
Kansas City University of Medicine and Biosciences	1
Total	26

. Top 10 Universities by Applications



Top 10 Universities by Applications with and without Special Grants



← APPLICATIONS ANALYSIS

[CLICK TO GET DASHBOARD LINK](#)

