

blinkit

India's Last Minute App



\$1.20M

TOTAL SALES



\$141

AVG SALES

8523

NO. OF ITEMS



4

AVG RATING

Total sales

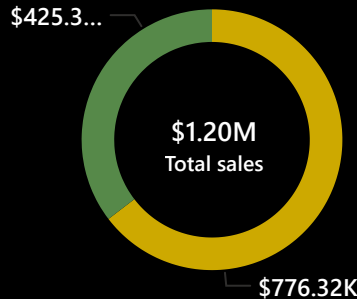
Avg Sales

No. of items

Avg\_Rating


FAT CONTENT

Low Fat Regular

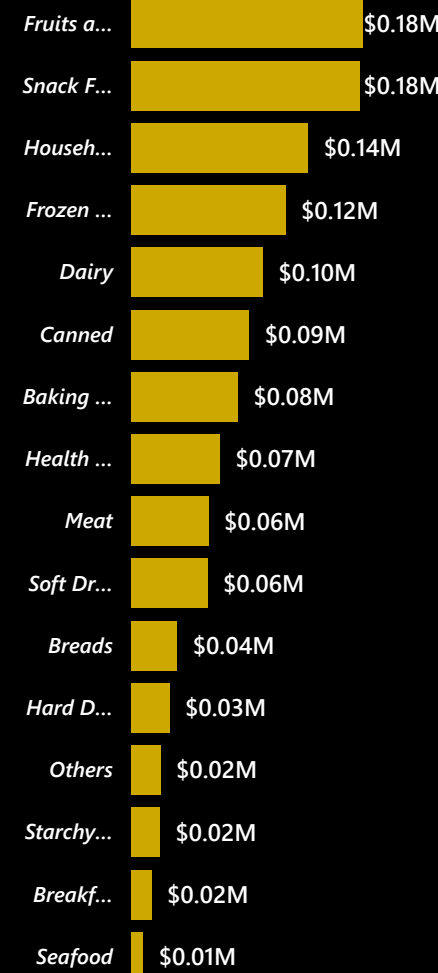


FAT BY OUTLET

Item ... Low Fat Regular



ITEM TYPE



Outlet Size

All

Outlet Location Type

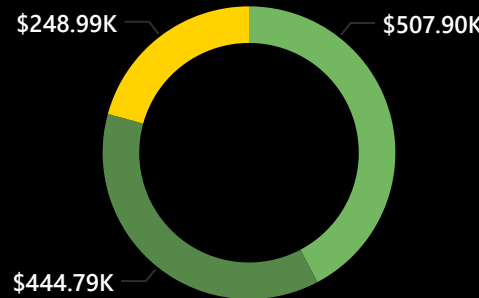
All

Item Type

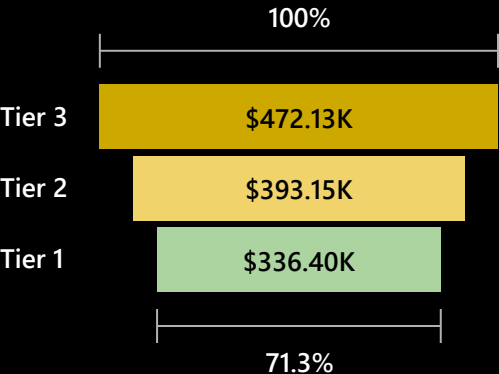
All

OUTLET SIZE

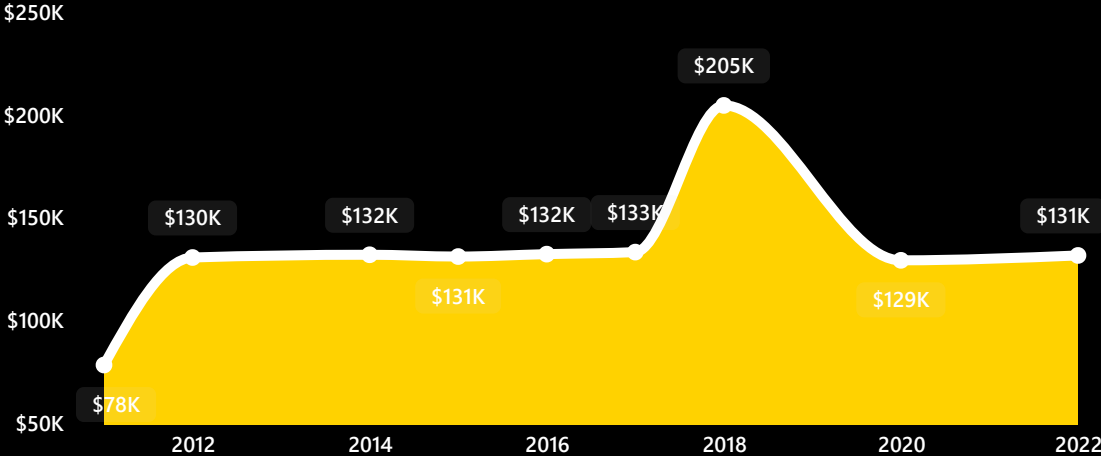
Medium Small High



OUTLET LOCATION



OUTLET ESTABLISHMENT



OUTLET TYPE

Outlet Type	TOTAL SALES	No. of items	Avg Sales	Avg_Rating	Item Visibility
Supermarket Type3	\$130.71K	935	\$140	4	0.06
Supermarket Type1	\$787.55K	5577	\$141	4	0.06
Grocery Store	\$151.94K	1083	\$140	4	0.10
Supermarket Type2	\$131.48K	928	\$142	4	0.06