

Credit Card Customer Report

Sum of Revenue

57M

Total Income

588M

Sum of Interest

8.0M

CSS_Rating

3.19

Q4

Q3

Q2

Q1

Week_Start_Date

All

M

31M

F

26M

Gold

Silver

Blue

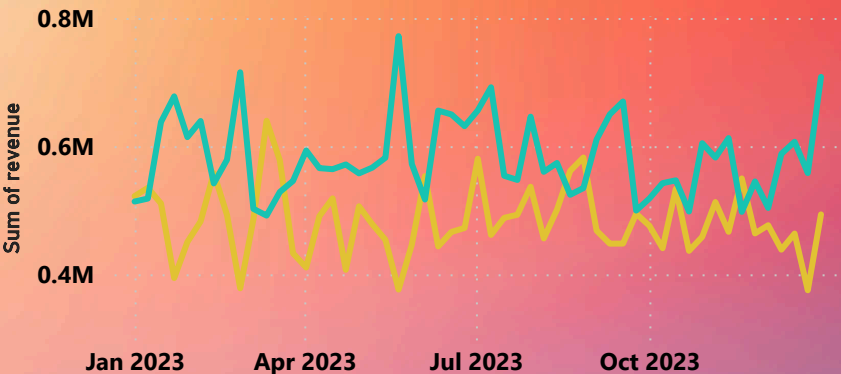
Platinum

Swipe

Online

Chip

Revenue By Week



Customer_Job Sum of revenue Sum of Income Sum of Interest_Earned

Businessman	17697472	190350431	2584604
White-collar	10283124	105618475	1464691
Govt	8335534	90834727	1182231
Selfemployeed	8542826	77659931	1141510
Blue-collar	7040606	73516911	967751
Retirees	4617448	49619308	641692
Total	56517011	587599783	7982480

Revenue by Income Group



Revenue by Top 5 States



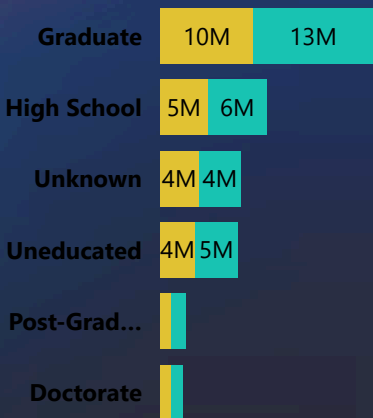
Revenue by Marital status



Revenue by Dependent Count



Revenue by Education Level



Revenue by Age Group





Credit Card Transaction Report

Sum of Revenue

57M

Total transactions

46M

Sum of Interest

8.0M

Count

667K

Card_Category	Sum of revenue	Sum of Total_Trans_Amt	Sum of Interest_Earned
---------------	----------------	------------------------	------------------------

Blue	47188612	37840749	6614173
------	----------	----------	---------

Gold	2533682	2091362	384755
------	---------	---------	--------

Platinum	1135608	953314	161629
----------	---------	--------	--------

Silver	5659109	4647596	821923
--------	---------	---------	--------

Total	56517011	45533021	7982480
-------	----------	----------	---------

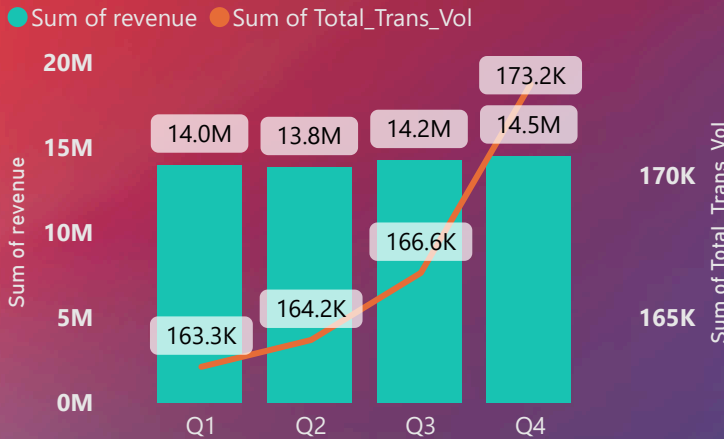
Q4

Q3

Q2

Q1

Qtr Revenue and Sum of Total Trans count



Week_Start_Date

All

Gold

Silver

Blue

Plati...

Low

Medium

High

F

M

Transactions Type

Swipe

36M

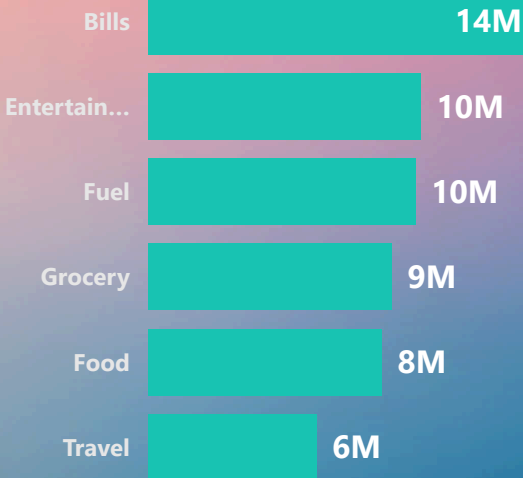
Chip

17M

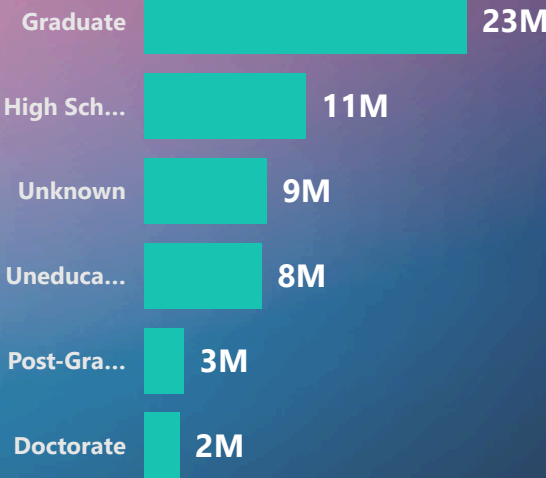
Online

4M

Revenue by Exp Type



Revenue by Education Level



Revenue by Job



Revenue by Job

