

# Vendor and Sales Dashboard

441.41M

Total Sales (\$)

307.34M

Total Purchase (\$)

134.07M

Gross Profit (\$)

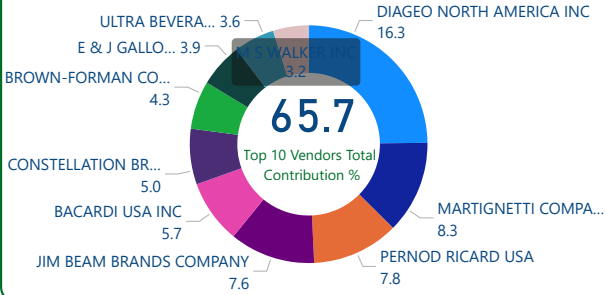
38.7

Profit Margin (%)

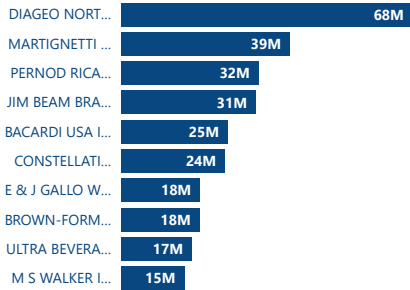
2.71M

Unsold Capital (\$)

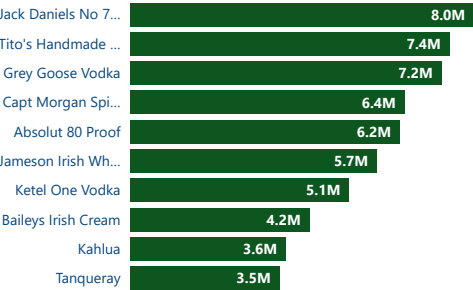
Purchase Contribution %



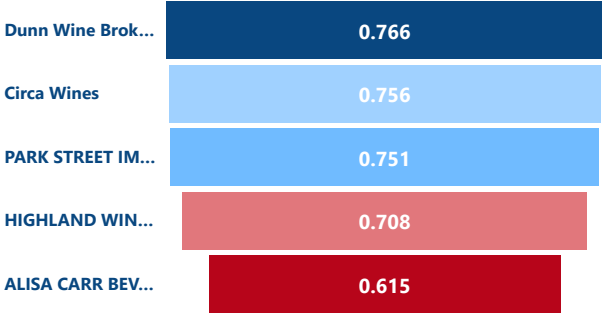
Top Vendors By Sales



Top Brands By Sales



Low Performing Vendors



Low Performing Brands

