

Credit Card Transaction Report

Select Week

All

M

F

Q4

Q3

Q2

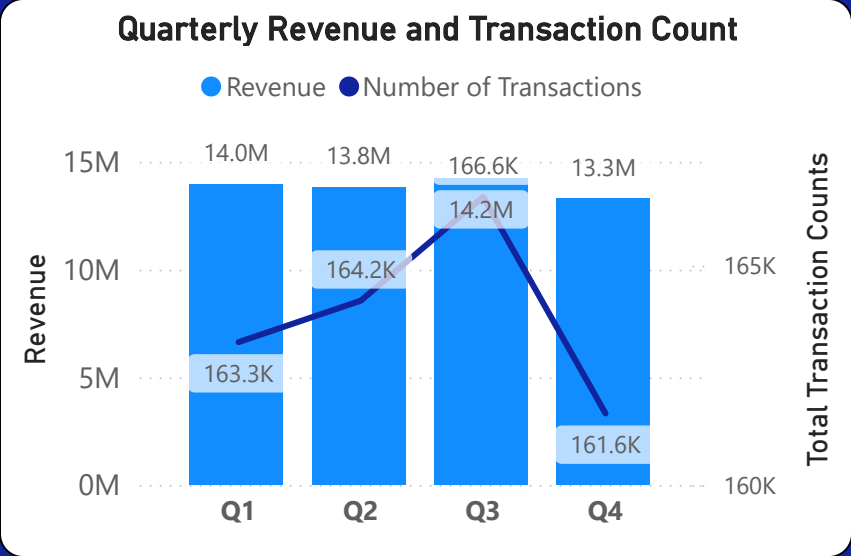
Q1

Low Income

Med Income

High Income

Card Category	Total Revenue	Total Interest Earned	Sum of Annual Fees	Total Transaction Ct
Blue	46139398	6,495,887.74	2685635	581338
Gold	2454072	373,784.16	56210	18224
Platinum	1135608	161,629.05	20665	7490
Silver	5586332	812,081.28	187505	48599
Total	55315410	7,843,382.23	2950015	655651



Total Revenue

55M

Total Annual Fees

3M

Transaction Amt

45M

Transaction Ct

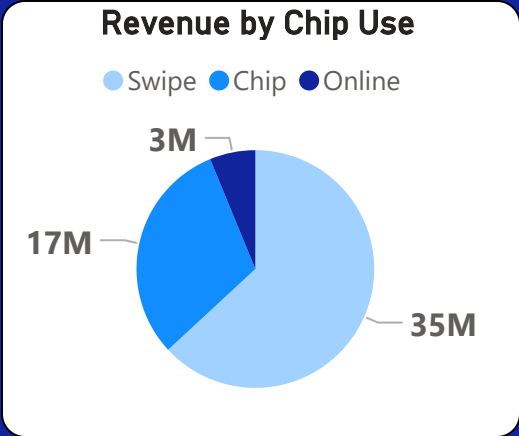
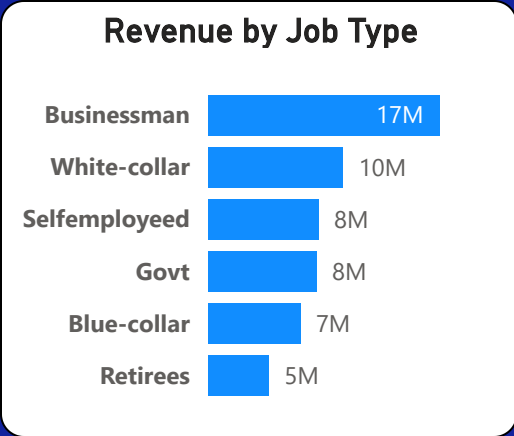
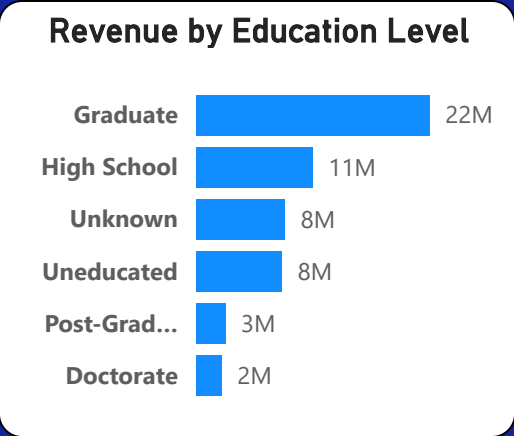
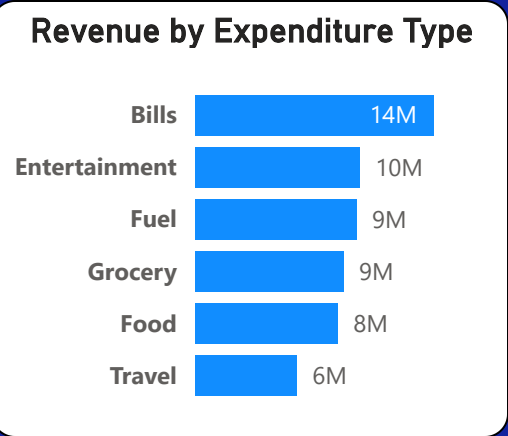
656K

Acquisition Expense

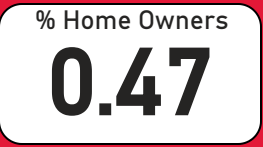

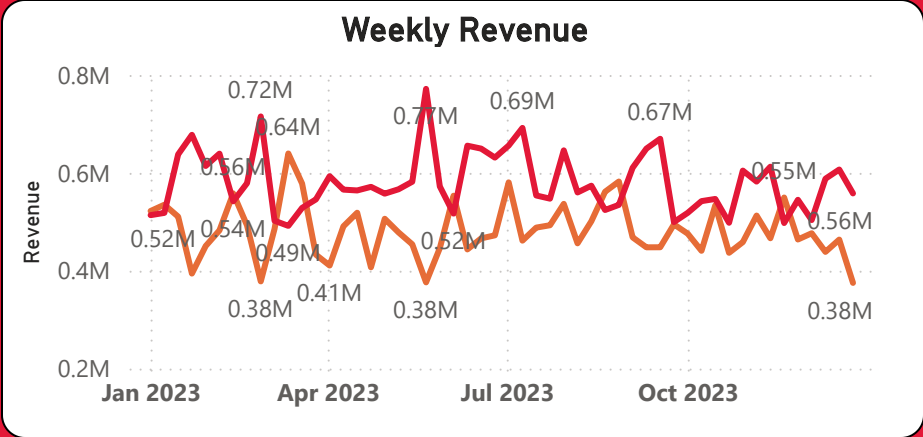
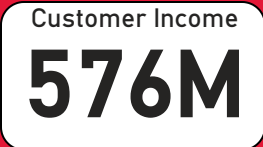
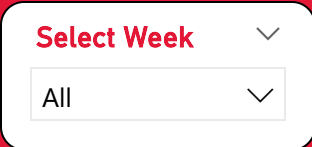
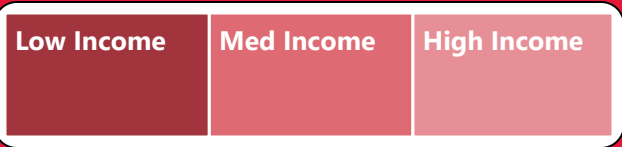
973K

Total Interest

8M



Credit Card Customer Report



Card Category	Total Revolving Bal	Number of Clients	Total Interest Earned
Blue	10616925	9214	6,495,887.74
Gold	257031	188	373,784.16
Platinum	92964	67	161,629.05
Silver	786583	639	812,081.28
Total	11753503	10108	7,843,382.23

