

# Credit Card Transaction Report

Total Revenue

55.3M

Total Interest

7.8M

Transaction  
Amount

44.5M

Transaction  
Count

656K

card_category	Sum of Revenue	Sum of total_trans_amt	Sum of interest_earned
---------------	----------------	------------------------	------------------------

Blue	46139398	36957875	6495888
------	----------	----------	---------

Silver	5586332	4586746	812081
--------	---------	---------	--------

Gold	2454072	2024078	373784
------	---------	---------	--------

Platinum	1135608	953314	161629
----------	---------	--------	--------

Total	55315410	44522013	7843382
-------	----------	----------	---------

Q4

Q3

Q2

Q1

week\_start\_date

All

F

M

Silver

Blue

Gold

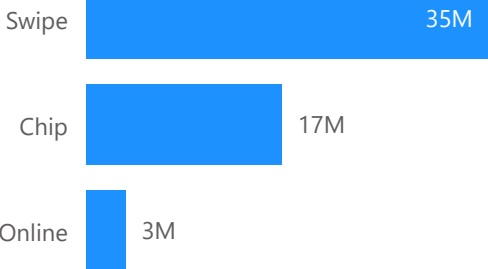
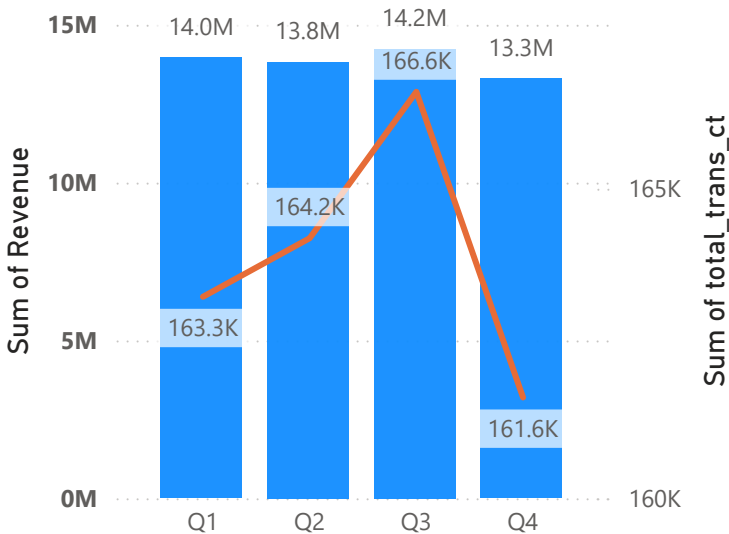
Platinum

Med

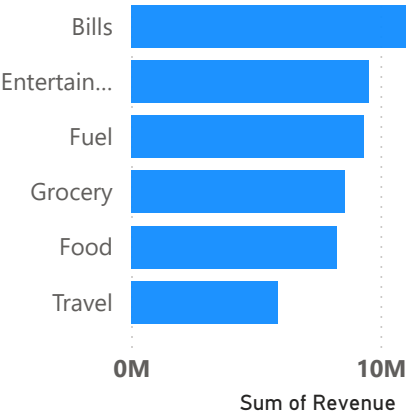
Low

High

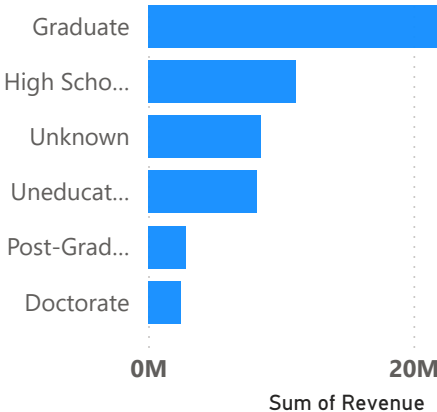
Sum of Revenue Sum of total\_trans\_ct



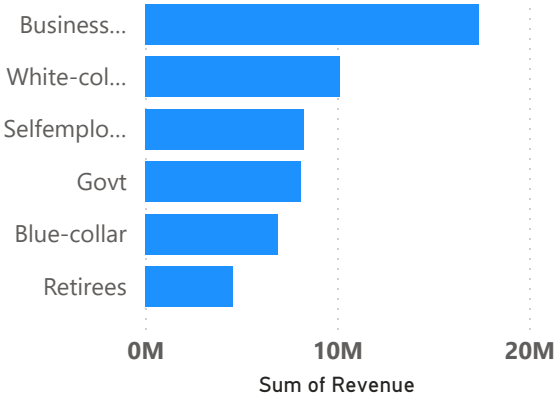
Revenue by Expenditure type



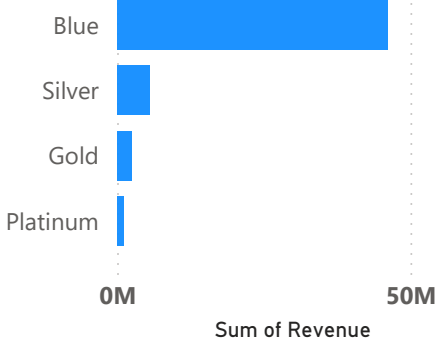
Revenue by Education Type



Revenue by Customer Job



Revenue by Card Category



# Credit Card Customer Report

Revenue

55M

Total Interest

8M

Income

576M

CSS

3.19

Q4

Q3

Q2

Q1

week\_start\_date

All

Swipe

Online

Chip

Silver

Blue

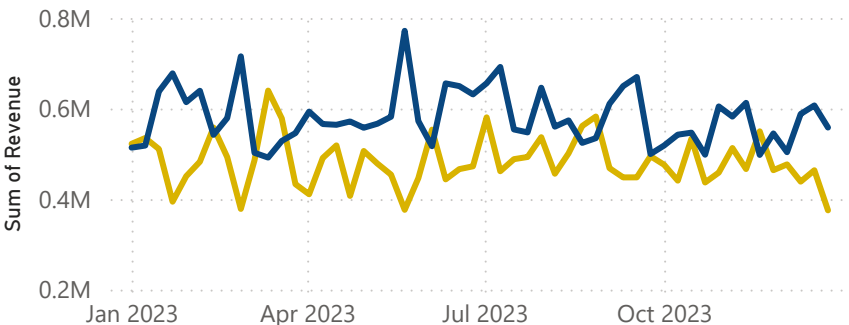
Gold

Platinum

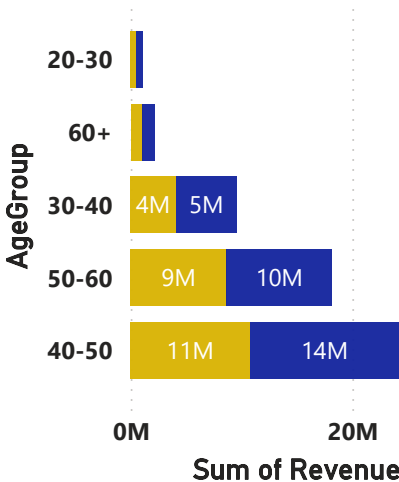
M  
30M

F  
25M

Revenue by Week

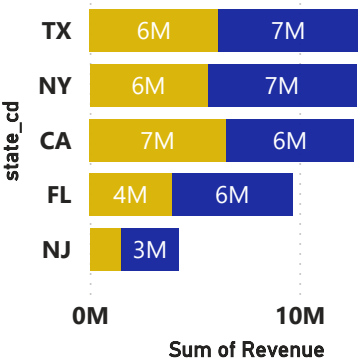


Revenue by Age Group

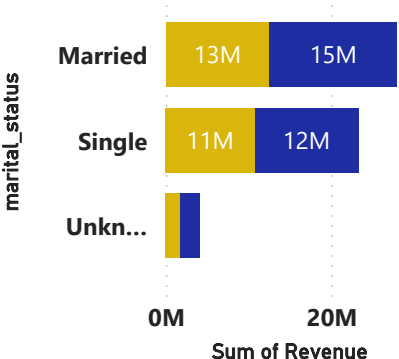


customer_job	Sum of Revenue	Sum of interest_earned	Sum of income
Blue-collar	6904279	952801	72262158
Businessman	17387832	2539390	186959919
Govt	8111701	1160016	88773989
Retirees	4535184	630359	48675030
Selfemployed	8261758	1119742	75313288
Unemployed	10111656	1111674	103030055
Total	55315410	7843382	575914439

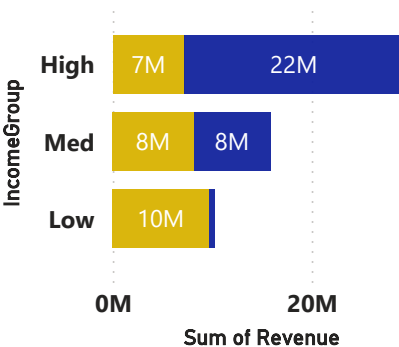
Top 5 States



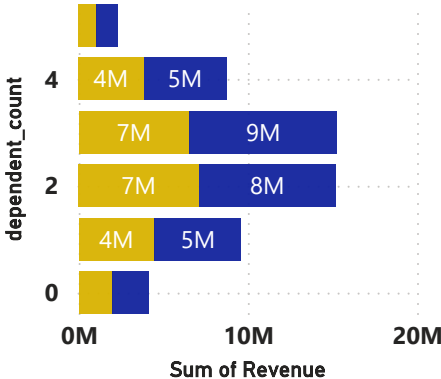
Revenue By Marital Status



Revenue by Income Group



Revenue By Dependent



Revenue by Education

