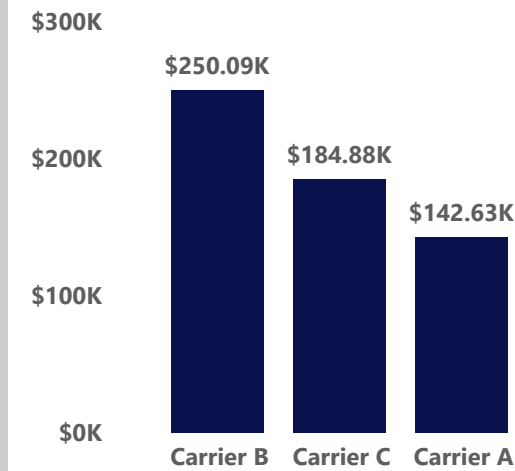


# Supply Chain Analysis Report

All



Revenue by Shipping carriers



Total Cost

\$52.92K

Total Revenue

\$577.6K

Profit

\$524.68K


Products Sold

46K

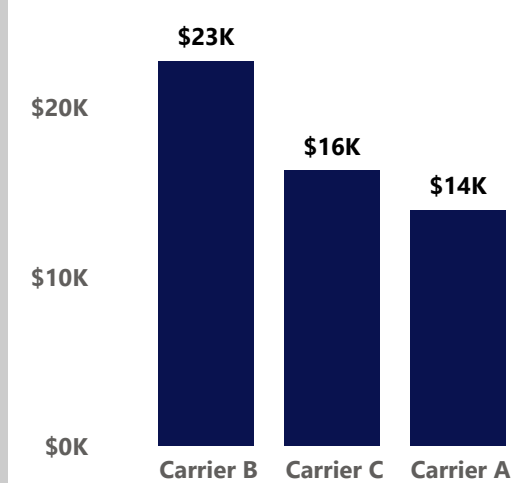
Order Quantities

4922

AVG Lead Time by Suppliers

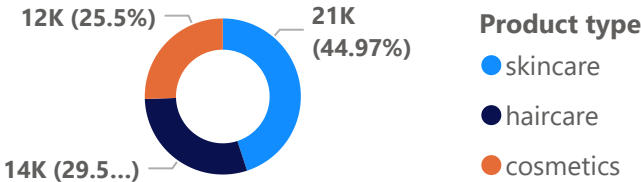


Shipping Cost by Shipping carriers



Product type	Average of Lead time	Average of Manufacturing costs
cosmetics	13.54	43.05
skincare	18.00	48.99
haircare	18.71	48.46
Total	17.08	47.27

Number of Products Sold by Product Type



Shipping carriers	Average of Shipping times	Average of Shipping costs
Carrier A	6.14	5.56
Carrier C	6.03	5.60
Carrier B	5.30	5.51
Total	5.75	5.55

Defect rates by Transportation modes

