

# Credit Card Transaction Report

Revanue  
57M

Total Interest  
7.98M

Amount  
46M

Count  
667K

Count of Client\_Num by Qtr



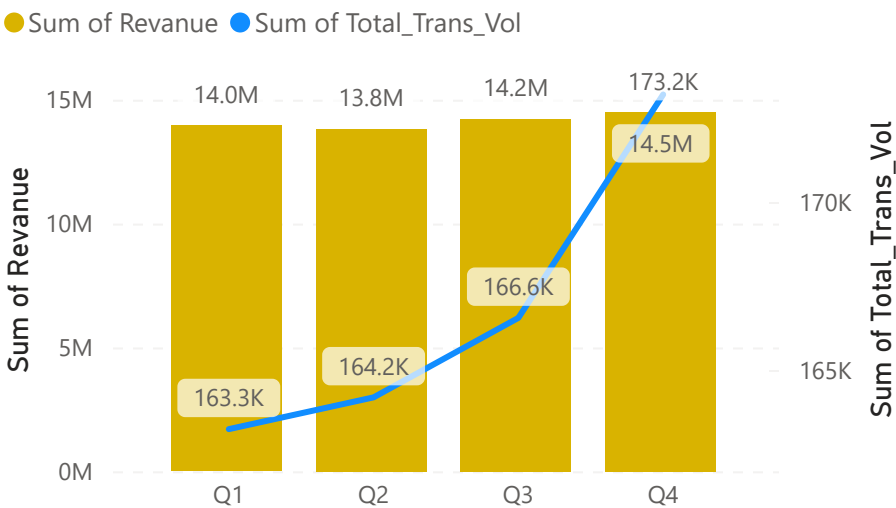
Week\_Start\_Date

All

Count of Client\_Num by Gender



QTR Revanue and total trans count

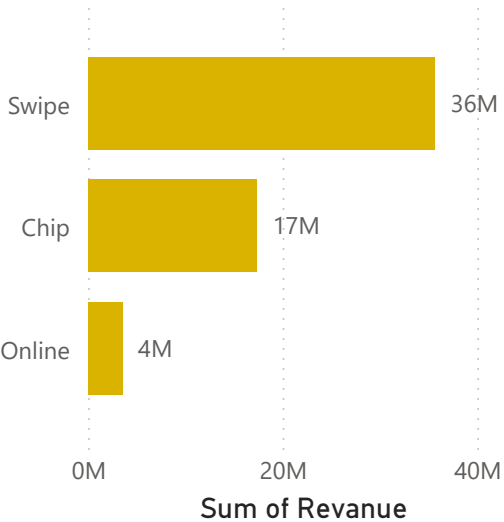


Income group

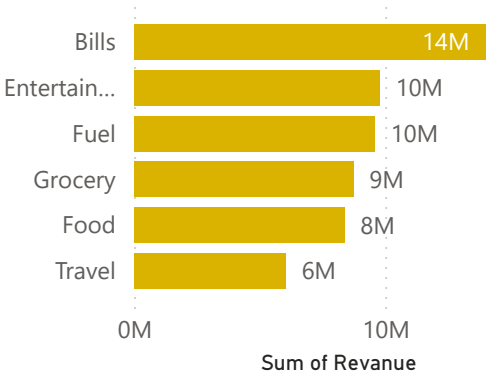


Card_Category	Sum of Revenue	Sum of Total_Trans_Amt	Sum of Interest_Earned
Blue	4,71,88,611.62	37840749	66,14,172.62
Silver	56,59,108.98	4647596	8,21,922.98
Gold	25,33,682.16	2091362	3,84,755.16
Platinum	11,35,608.05	953314	1,61,629.05
Total	5,65,17,010.81	45533021	79,82,479.81

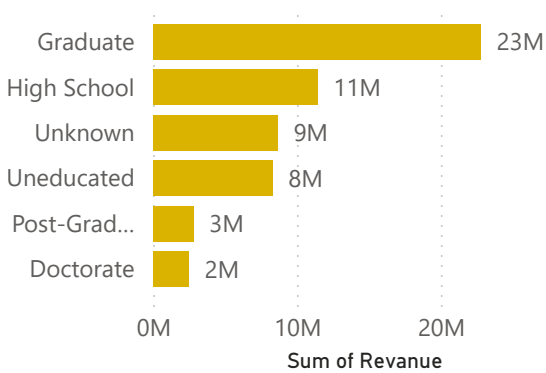
Sum of Revanue by Use Chip



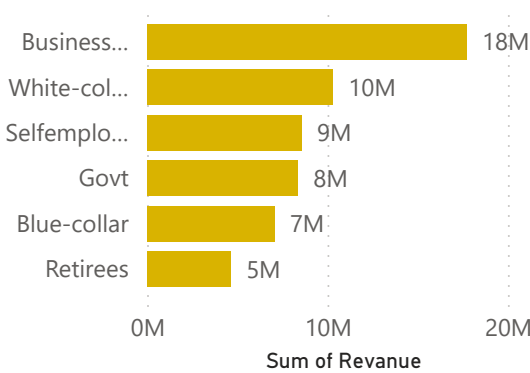
Sum of Revanue by Exp Type



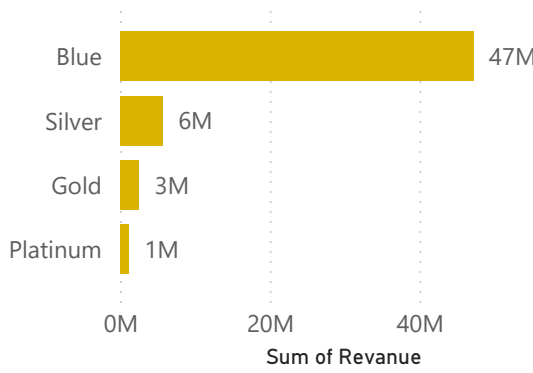
Sum of Revanue by Education\_Level



Sum of Revanue by Customer\_Job



Sum of Revanue by Card\_Category



# Credit Card Customer Report

Revenue

57M

Total Interest

8M

Income

588M

Css

3.19

Customer_Job	Sum of Revenue	Sum of Interest_Earned	Sum of Income
Blue-collar	70,40,606.42	9,67,751.42	73516911
Businessman	1,76,97,472.01	25,84,604.01	190350431
Govt	83,35,533.84	11,82,230.84	90834727
Retirees	46,17,448.22	6,41,692.22	49619308
Selfemployeed	85,42,826.40	11,41,510.40	77659931
Total	5,65,17,010.81	79,82,479.81	587599783

Count of Client\_Num by Qtr

Q4

Q2

Q3

Q1

Week\_Start\_Date

All

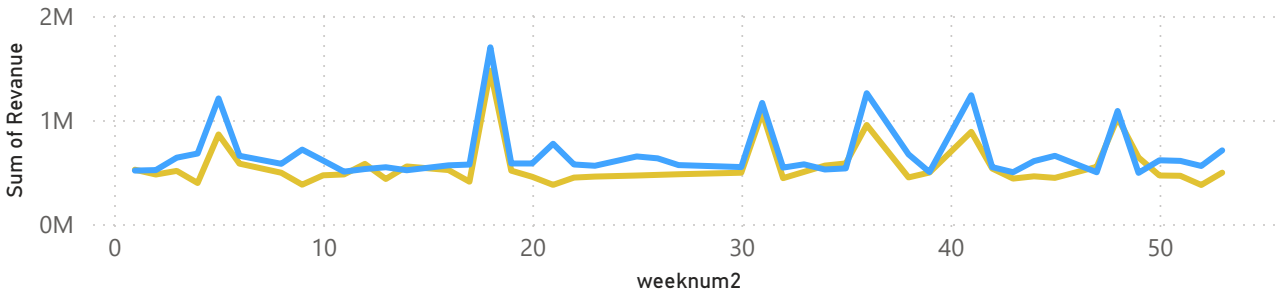
Count of Client\_Num by Gender

F

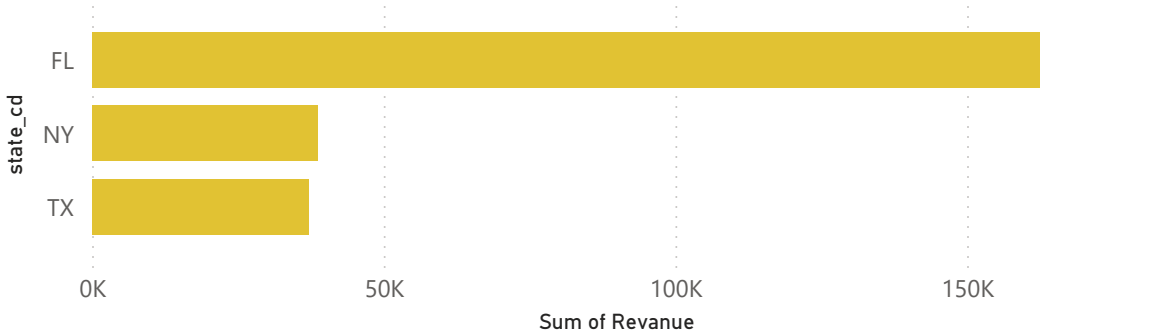
M

Revenue by week

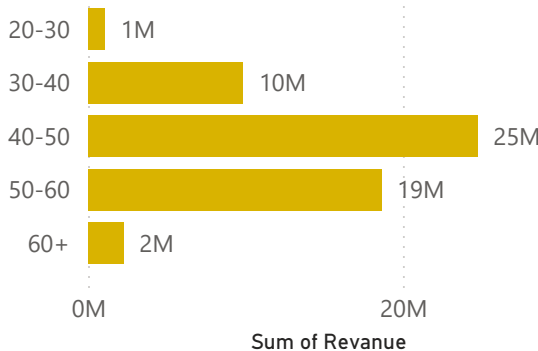
Gender ● F ● M



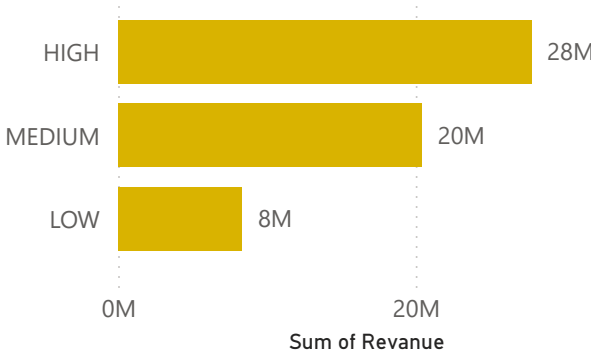
Top 5 States



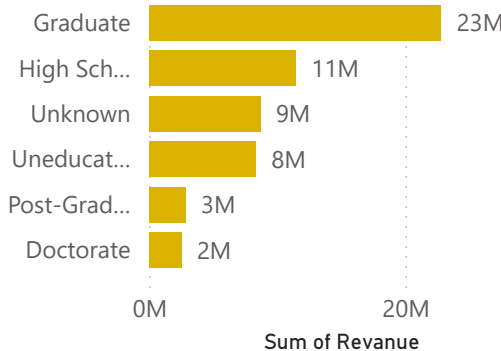
Sum of Revenue by Agegroup



Sum of Revenue by Incommegrooup



Sum of Revenue by Education\_Level



Sum of Revenue by Customer\_Job

