

# Credit Card Customer Report

Q2

Q3

Q1

Q4

Week Start Date

All

55M

Total Interest

45M

Income

576M

CSS

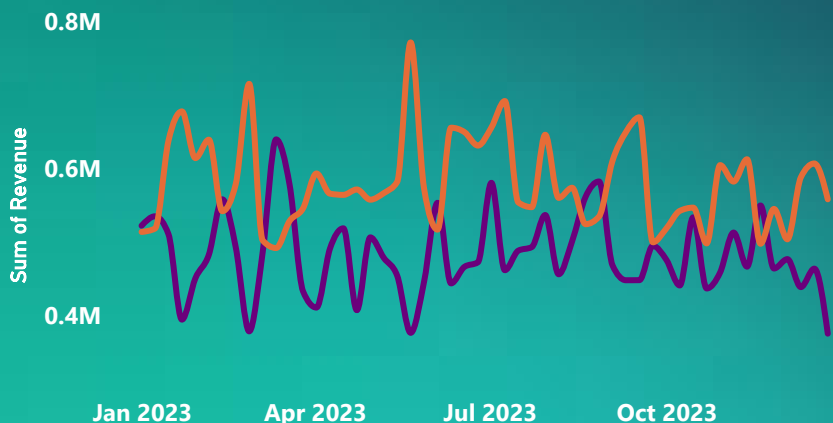
3.19

F

M

Blue

Revenue by Week




Revenue by AgeGroup




| Customer Job | Sum of Revenue | Sum of Income | Sum of Interest Earned |
|--------------|----------------|---------------|------------------------|
| White-collar | 10114656       | 103930055     | 14,41,073.93           |
| Selfemployed | 8261758        | 75313288      | 11,19,741.81           |
| Retirees     | 4535184        | 48675030      | 6,30,359.24            |
| Govt         | 8111701        | 88773989      | 11,60,016.37           |
| Businessman  | 17387832       | 186959919     | 25,39,390.31           |
| Blue-collar  | 6904279        | 72262158      | 9,52,800.57            |
| Total        | 55315410       | 575914439     | 78,43,382.23           |


Top 5 State




Revenue by Marital Status



Revenue by Income Group



Revenue by Dependent Count



Revenue by Education

