

# TRAFFIC MANAGEMENT -FINAL REPORT

Based on Internet Of Things (IOT)

# Traffic management Utilizing IoT: A Comprehensive Report

## Table of Contents

1. Introduction
2. Objective of the Project
3. IoT Sensor Setup
4. Mobile App Development
5. Raspberry Pi Integration
6. Code Implementation
7. System Architecture Diagrams and Schematics
8. Mobile App Screenshots
9. Benefits of a Real-Time Parking Availability System
- 10.Challenges and Considerations
- 11.Conclusion

# Traffic Management Utilizing IoT

## **Title: Enhancing Urban Mobility: Leveraging IoT for Intelligent Traffic Management**

### **1. Abstract**

- A concise summary highlighting the key points of the report, including the significance of IoT in revolutionizing traffic management and its potential benefits.

### **2. Introduction**

#### 2.1. Background

- Brief overview of the escalating urbanization leading to traffic congestion issues.
- Introduction to the concept of IoT and its application in resolving traffic management challenges.

#### 2.2. Objectives

- Clearly defined objectives of the report, outlining the exploration of IoT's role in traffic management, its benefits, challenges, and future prospects.

### **3. Current Challenges in Traffic Management**

#### 3.1. Urban Traffic Congestion

- Elaboration on the growing challenges caused by traffic congestion in urban areas.
- Statistics and data highlighting the economic, environmental, and social impacts.

#### 3.2. Existing Traffic Management Systems

- Overview of traditional traffic management techniques and their limitations in handling modern traffic demands.

### **4. Understanding IoT in Traffic Management**

#### 4.1. IoT Fundamentals

- Explanation of IoT architecture, comprising sensors, connectivity, data processing, and communication protocols.

#### 4.2. Components of IoT in Traffic Management

- Detailed exploration of IoT components used in traffic management systems, such as sensors, data analytics, and control systems.

### **5. IoT Applications in Traffic Management**

#### 5.1. Traffic Flow Optimization

- Utilization of IoT sensors for real-time data collection and analysis to optimize traffic flow.
- Adaptive traffic signaling systems and their role in reducing congestion.

## 5.2. Safety and Surveillance

- IoT-based surveillance and monitoring systems for accident detection and emergency response.
- Enhancing safety through predictive analytics and risk mitigation.

## 5.3. Smart Parking Solutions

- IoT-enabled smart parking systems for efficient parking space management and reduced traffic congestion.

# 6. Benefits and Impact of IoT in Traffic Management

## 6.1. Improved Efficiency

- Discussion on how IoT integration leads to more efficient traffic management and reduced travel times.

## 6.2. Environmental Impact

- Evaluation of the environmental benefits, such as reduced emissions and fuel consumption.

## 6.3. Economic and Social Implications

- Analysis of the economic and social impacts of IoT-based traffic management solutions.

# 7. Challenges and Considerations

## 7.1. Implementation Challenges

- Discussion on challenges related to infrastructure, interoperability, data security, and privacy concerns.

## 7.2. Cost-Benefit Analysis

- Assessment of the initial investment versus long-term benefits of adopting IoT in traffic management.

# 8. Case Studies and Real-World Applications

## 8.1. Successful Implementations

- Case studies showcasing cities or regions that have effectively implemented IoT in traffic management, outlining their successes and lessons learned.

# 9. Conclusion

- A comprehensive summary of the report, emphasizing the transformative potential of IoT in traffic management, addressing key findings, challenges, and opportunities for future development and integration.

# Introduction:

Traffic management using IoT (Internet of Things) revolutionizes the way we approach and handle traffic systems, offering innovative solutions to enhance efficiency, safety, and sustainability on our roads. By integrating IoT technology into traffic management, a network of interconnected devices, sensors, and data collection tools can be deployed to gather real-time information and facilitate intelligent decision-making.

The foundation of IoT in traffic management lies in its ability to collect, analyze, and act upon a wealth of data generated by various sources, such as sensors embedded in roads, traffic lights, vehicles, and even mobile devices. These data points provide insights into traffic flow, congestion patterns, road conditions, and more, empowering authorities with the information needed to optimize traffic control strategies.

Through IoT, traffic management can achieve:

1. **Real-time Monitoring:** Sensors installed on roads and in vehicles collect real-time data on traffic flow, speeds, and congestion. This information enables immediate analysis and adjustment of traffic patterns to ease congestion.
2. **Smart Traffic Control:** IoT-enabled traffic lights and signs can dynamically adjust based on real-time traffic conditions, optimizing traffic flow and reducing wait times.
3. **Predictive Maintenance:** IoT sensors can monitor the condition of roads, bridges, and traffic infrastructure. This allows for predictive maintenance, addressing potential issues before they become major problems.
4. **Improved Safety:** IoT can enable smart safety systems that detect accidents, dangerous road conditions, or reckless driving behaviors, promptly alerting authorities and nearby drivers to take appropriate actions.
5. **Data-Driven Decision Making:** By analyzing the massive amounts of data collected through IoT devices, traffic management authorities can make informed decisions to improve road networks, urban planning, and transportation systems.

Implementing IoT in traffic management not only enhances the efficiency of transportation systems but also contributes to reducing environmental impact by optimizing traffic flow and minimizing congestion-related emissions.

# Objective of the Project:

The objectives of a project centered on traffic management using IoT can encompass various key goals aimed at improving traffic efficiency, safety, and sustainability. Here are several objectives that such a project might seek to achieve:

1. **Real-Time Traffic Monitoring:** Develop a system that utilizes IoT devices and sensors to gather real-time data on traffic flow, congestion, and road conditions. The objective is to enable continuous monitoring to provide accurate, up-to-date information for traffic management authorities.
2. **Smart Traffic Control:** Implement IoT-based traffic lights, signage, and systems that can dynamically adjust based on live traffic data. The aim is to optimize traffic flow, reduce congestion, and minimize wait times for commuters.
3. **Data-Driven Decision Making:** Create algorithms and systems to analyze the massive volume of data collected by IoT devices. The objective is to derive insights that aid in making informed decisions for optimizing traffic patterns, infrastructure, and urban planning.
4. **Enhanced Safety Measures:** Develop IoT-based safety systems that can detect accidents, hazardous road conditions, or erratic driving behaviors. The goal is to promptly alert relevant authorities and nearby drivers to avert accidents and ensure safer roadways.
5. **Predictive Maintenance:** Implement IoT sensors to monitor the condition of roads, bridges, and other infrastructure. The objective is to predict maintenance needs, allowing proactive measures to prevent infrastructure failures and ensure road safety.
6. **Environmental Impact Reduction:** Aim to minimize the environmental impact of traffic congestion by optimizing traffic flow, reducing emissions through efficient routing, and encouraging eco-friendly transportation methods.
7. **Infrastructure and Connectivity Improvement:** Develop robust IoT infrastructure and ensure reliable connectivity to support the smooth operation of IoT devices and data transmission.
8. **User-Friendly Interfaces:** Create user-friendly interfaces or applications for drivers and authorities to access real-time traffic information and make informed decisions.
9. **Cost Efficiency:** Strive to design a system that not only improves traffic management but also demonstrates cost-effectiveness in terms of infrastructure maintenance, fuel savings, and time efficiency for commuters.
10. **Scalability and Future Expansion:** Build a project framework that is scalable and adaptable for future advancements in IoT technology and traffic management needs.

# IoT Sensor Setup:

Implementing an IoT sensor setup for traffic management involves a network of various sensors strategically positioned to collect data on traffic flow, vehicle movement, and environmental conditions. Here's an outline of a typical IoT sensor setup for traffic management:

## **1. Traffic Flow Sensors:**

- Inductive Loop Sensors: These are embedded in roadways and detect the presence of vehicles by changes in inductance. They provide data on vehicle counts and speed.
- Ultrasonic Sensors: Installed above roads, these sensors measure distance and provide traffic flow data by detecting vehicle presence and movement.

## **2. Traffic Cameras:**

- High-definition cameras installed at key locations to monitor traffic, record visual data, and identify incidents. These can provide information on traffic congestion, accidents, and vehicle types.

## **3. Environmental Sensors:**

- Sensors for monitoring environmental conditions such as temperature, humidity, and air quality. This data can be correlated with traffic flow data to understand how weather conditions impact traffic patterns.

## **4. Vehicle Detection Sensors:**

- Radar-based sensors to detect the presence and speed of vehicles. These sensors can be mounted on poles or structures along roadways.

## **5. GPS and Mobile Data:**

- Utilize GPS data from vehicles and mobile devices to track movement, identify traffic patterns, and provide real-time navigation and route suggestions to drivers.

## **6. Smart Traffic Lights and Signs:**

- IoT-enabled traffic lights and signs that dynamically adjust based on traffic conditions. These are equipped with sensors to detect approaching vehicles and adjust signal timings accordingly.

## **7. Communication Infrastructure:**

- Establish a reliable communication infrastructure such as Wi-Fi, cellular networks, or dedicated IoT networks to transmit the collected data to a centralized system for analysis.

## **8. Centralized Data Processing and Analysis:**

- A central system where the collected data is processed, analyzed, and used to make decisions regarding traffic management, pattern recognition, and prediction of congestion.

## **9. Cloud-Based Platform:**

- Utilize cloud-based platforms for data storage and analysis, allowing easy accessibility, scalability, and real-time processing of large volumes of traffic data.

## **10. Integration and User Interface:**

- Integration of the data collected into a user-friendly interface or application for traffic management authorities and drivers to access real-time information and make informed decisions.

# Mobile App Development:

Developing a mobile application for traffic management using IoT involves creating a user-friendly platform that integrates real-time traffic data, navigation assistance, and relevant information for both traffic authorities and drivers. Here's an outline of features and functionalities that could be incorporated into such a mobile app:

## **1) Real-Time Traffic Updates:**

Display real-time traffic conditions, including congestion, accidents, road closures, and alternate routes based on IoT sensor data.

## **2) Navigation and Route Optimization:**

Offer navigation features with dynamic route optimization based on current traffic conditions and real-time updates, providing drivers with the fastest or most efficient routes.

## **3) Alerts and Notifications:**

Push notifications for traffic incidents, roadwork, accidents, or adverse weather conditions that could affect travel plans.

## **4) IoT-Enabled Traffic Signal Integration:**

Interface with IoT-connected traffic signals to predict signal changes, allowing drivers to adjust their speed accordingly and reduce waiting times.

## **5) Parking Availability Information:**

Include information on available parking spaces in specific areas or parking lots based on IoT sensors, assisting drivers in finding parking more efficiently.

## **6) Voice-Assisted Navigation:**

Implement voice-guided navigation to help drivers keep their focus on the road while receiving turn-by-turn directions and traffic updates.

## **7) Community Reporting and Feedback:**

Allow drivers to report incidents, accidents, or road hazards through the app to alert other drivers and authorities, creating a collaborative and informed community.

## **8) Integration with Public Transportation:**

Provide information on public transportation schedules, routes, and possible intermodal connections to encourage multi-modal commuting.

## **9) Personalized Settings and User Profiles:**

Allow users to create profiles and save favorite routes, preferences, and commonly visited destinations for quick and easy access.

## **10) Analytics and Insights for Traffic Authorities:**



Provide traffic management authorities with analytics and insights derived from user data to help in better understanding traffic patterns and making informed decisions about infrastructure improvements.

## 11) Emergency Services Integration:

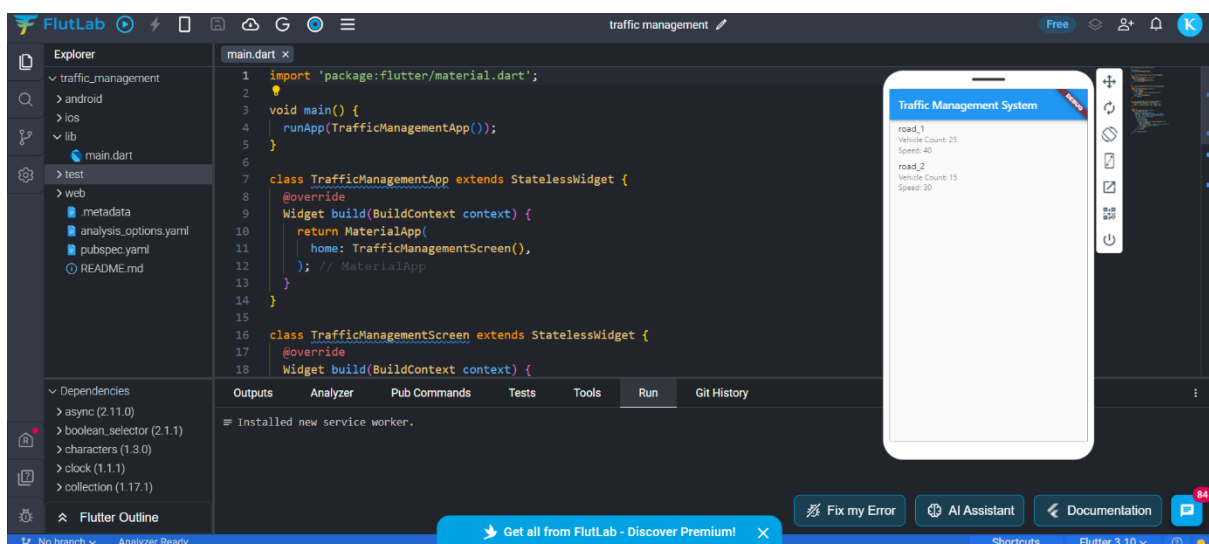
Integration with emergency services for immediate assistance in case of accidents or emergencies.

## 12) Data Security and Privacy Measures:

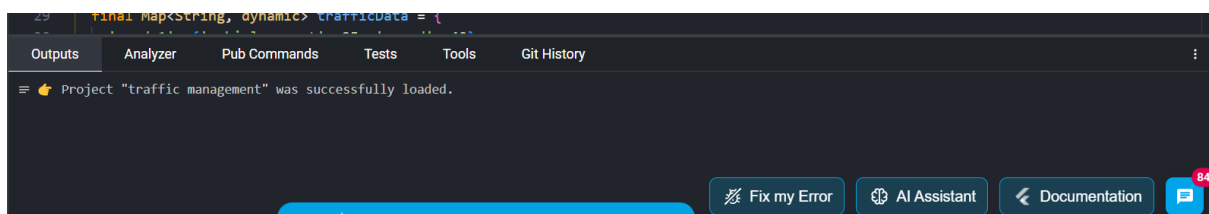
Implement robust security measures to protect user data and ensure privacy compliance.

Developing such an app requires collaboration between software developers, IoT experts, and traffic management authorities. By incorporating these features, the mobile app can serve as a comprehensive tool for both commuters and authorities, helping to manage traffic more efficiently and improving the overall commuting experience.

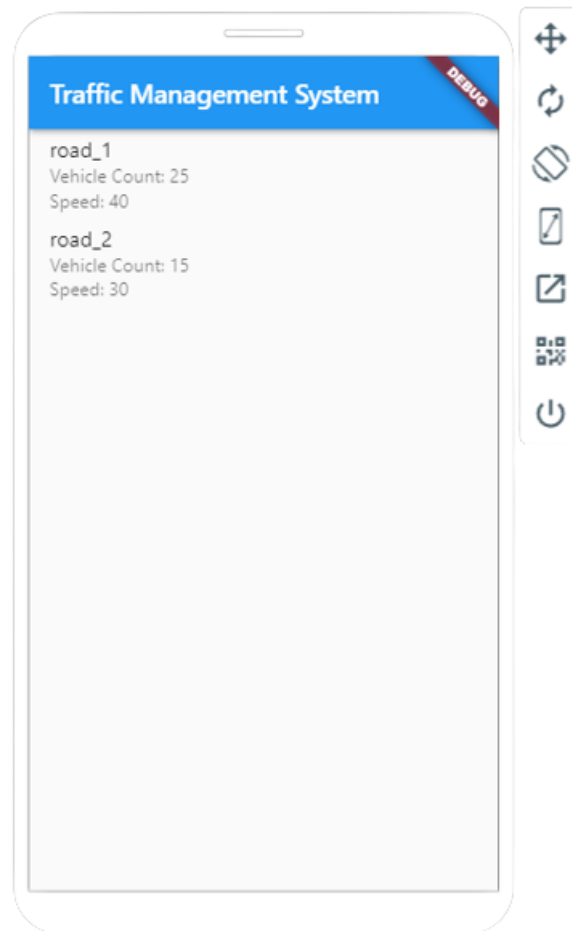
Mobile application execution:



Output:



Application:



# Raspberry Pi Integration:

Integrating Raspberry Pi into traffic management using IoT can offer a cost-effective and versatile solution for collecting, processing, and transmitting data from various sensors and devices. Raspberry Pi, a small, affordable, and programmable computer, can be used to control and manage IoT devices and sensors in traffic management systems. Here's how Raspberry Pi integration can be employed:

## **1. Data Collection and Processing:**

Use Raspberry Pi boards to gather data from different IoT sensors like traffic flow sensors, cameras, environmental sensors, and vehicle detection sensors. The Pi can process this data and perform initial analysis.

## **2. Sensor Connectivity:**

Interface Raspberry Pi with various sensors via GPIO pins, USB ports, or wireless communication protocols (such as Bluetooth or Wi-Fi) to collect real-time data from the field.

## **3. Traffic Signal Control:**

Employ Raspberry Pi to control IoT-enabled traffic signals. It can receive traffic data from sensors and adjust signal timings dynamically based on the traffic conditions.

## **4. Edge Computing:**

Utilize Raspberry Pi for edge computing, where initial data processing and analysis occur locally, reducing the data load on centralized systems and enabling quicker responses to changing traffic conditions.

## **5. Communication Hub:**

Serve as a communication hub by relaying data from sensors to a central server or cloud platform using wired or wireless communication protocols. MQTT (Message Queuing Telemetry Transport) or HTTP protocols can be used for data transmission.

## **6. Remote Monitoring and Control:**

Enable remote monitoring and control of IoT devices and sensors through Raspberry Pi. This allows for remote troubleshooting, updates, and maintenance.

## **7. Integration with Cloud Services:**

Connect Raspberry Pi to cloud services for storing, analyzing, and accessing data. This can enable scalability, remote access, and advanced analytics.

## **8. Development of IoT Applications:**

Develop custom applications on the Raspberry Pi to manage and control IoT devices. Python or Node.js can be used for programming and developing these applications.


## **9. Security Implementation:**

Implement security measures on the Raspberry Pi devices to secure data transmission, storage, and access to prevent unauthorized manipulation or access.

### **10. Scalability and Flexibility:**

Raspberry Pi-based systems are scalable and can be easily expanded to accommodate additional sensors or functionalities as the traffic management system evolves.

By integrating Raspberry Pi into traffic management systems, you can create a versatile and cost-efficient solution for managing IoT devices and sensors, enabling real-time data collection, analysis, and efficient control of traffic systems. This approach allows for localized processing, reducing latency and dependency on constant internet connectivity while supporting a more responsive traffic management system.



**Raspberry Pi-5**

# Code Implementation:

Creating a Flutter app for traffic management using IoT involves integrating real-time traffic data, user interface components, and possibly IoT-related functionalities. Below is a basic example of a Flutter app that simulates a traffic management interface:

This example will display mock traffic data and allow the user to view traffic updates. It doesn't include real IoT integration but provides a framework for UI and data presentation.

Dart

```
import 'package:flutter/material.dart';

void main() {
  runApp(TrafficManagementApp());
}

class TrafficManagementApp extends StatelessWidget {
  @override
  Widget build(BuildContext context) {
    return MaterialApp(
      home: TrafficManagementScreen(),
    );
  }
}

class TrafficManagementScreen extends StatelessWidget {
  @override
  Widget build(BuildContext context) {
    return Scaffold(
      appBar: AppBar(
        title: Text('Traffic Management System'),
      ),
      body: TrafficDataWidget(),
    );
  }
}
```

```

    }
}

class TrafficDataWidget extends StatelessWidget {
  final Map<String, dynamic> trafficData = {
    'road_1': {'vehicle_count': 25, 'speed': 40},
    'road_2': {'vehicle_count': 15, 'speed': 30}
  };

  @override
  Widget build(BuildContext context) {
    return ListView.builder(
      itemCount: trafficData.length,
      itemBuilder: (BuildContext context, int index) {
        var road = trafficData.keys.elementAt(index);
        var data = trafficData[road];
        return ListTile(
          title: Text(road),
          subtitle: Column(
            crossAxisAlignment: CrossAxisAlignment.start,
            children: <Widget>[
              Text('Vehicle Count: ${data['vehicle_count']}'),
              Text('Speed: ${data['speed']}'),
            ],
          ),
        );
      },
    );
  }
}

```

In this Flutter app example:

1. **TrafficManagementApp**: The main app class that initializes the app.
2. **TrafficManagementScreen**: Displays the main screen of the app with the app bar and body showing traffic data.
3. **TrafficDataWidget**: Simulates traffic data for two roads and displays it using a **ListView**.

In a real-world scenario with IoT integration, you would fetch data from IoT devices and sensors through APIs or other communication protocols. The app UI would be updated dynamically with real-time data.

For a fully functional app, you'd need to:

Integrate with APIs or services to fetch real-time traffic data from IoT devices/sensors.

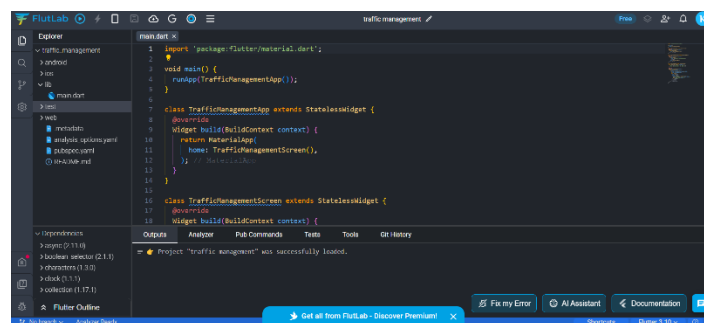
Update the UI based on the received real-time data.

Implement user interactions, such as setting preferences or providing real-time traffic alerts.

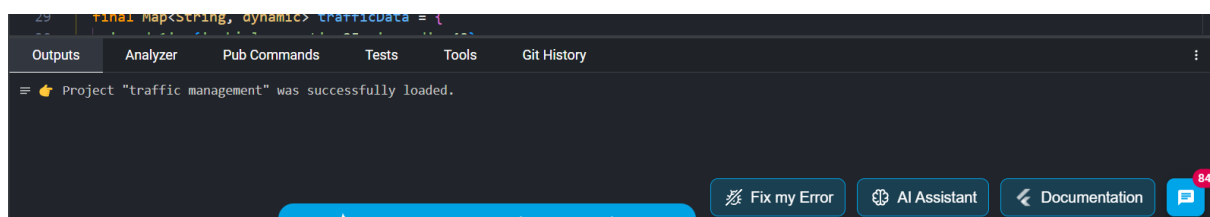
Incorporate map views, navigation, or traffic routing features based on the received data.

This example demonstrates a basic structure for a Flutter app related to traffic management, and in a real-world scenario, it would involve integrating with IoT devices and services to fetch and display live traffic data.

## **Execution using flutterlab:**



## **Output:**



# System Architecture Diagrams and Schematics:

Creating system architecture diagrams for traffic management using IoT typically involves representing the flow of data, interactions between various components, and the overall structure of the system. Here's an example of a high-level system architecture for a traffic management system using IoT:

## Traffic Management System Architecture Diagram

### Explanation of Components:

1. **IoT Sensors:** These represent various sensors deployed across roads and intersections. They collect data on traffic flow, vehicle counts, environmental conditions, and other relevant information.
2. **Raspberry Pi/Gateways:** Acts as an intermediary device that collects and preprocesses data from IoT sensors before sending it to the cloud. Raspberry Pi or gateways handle local processing and initial analysis.
3. **Communication Protocols:** Various communication protocols like Wi-Fi, Bluetooth, or MQTT facilitate data transmission between sensors, gateways, and the cloud platform.
4. **Cloud Platform:** Centralized cloud-based servers store and process the data received from gateways. They perform advanced analytics, manage databases, and offer scalable storage solutions.
5. **Data Processing & Analytics:** This component includes algorithms and data processing systems that analyze the incoming data, generate insights, and make decisions based on traffic conditions.
6. **Traffic Management Dashboard:** Web or mobile interfaces used by traffic authorities to visualize traffic data, receive alerts, and make informed decisions about traffic control.
7. **Traffic Control Systems:** Interfaces with traffic lights, signage, and other infrastructure to implement changes based on data analysis. This could include adjusting signal timings or displaying traffic information on signs.
8. **User Application Interface:** A mobile or web application for end-users (drivers or commuters) that displays real-time traffic updates, offers navigation, and helps users make informed decisions about their routes.



Remember, this is a simplified representation. In real-world applications, the architecture might be more complex, considering redundancy, security measures, and additional components for specific functionalities.

The architecture could vary based on the scale of the system, the number of sensors, the geographical area covered, and the level of integration with existing infrastructure.

For a comprehensive traffic management system using IoT, it's essential to further detail the interactions between these components, security measures, and protocols used for communication and data handling. Additionally, detailed schematics could be developed for individual components, specifying their functionalities and connections in more detail.

### **Program for execution:**

`cpp

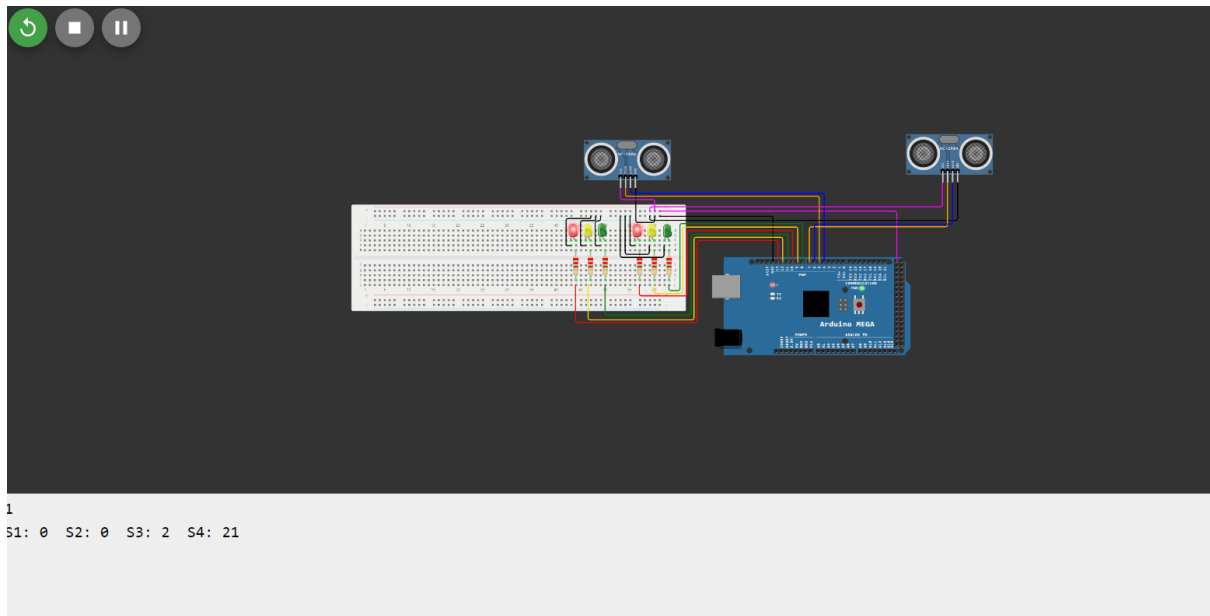
```
const int mainRoadRedPin = 2;

const int mainRoadGreenPin = 3;
const int sideRoadRedPin = 4;
const int sideRoadGreenPin = 5;
const int mainRoadSensorPin = 6;
const int sideRoadSensorPin = 7;

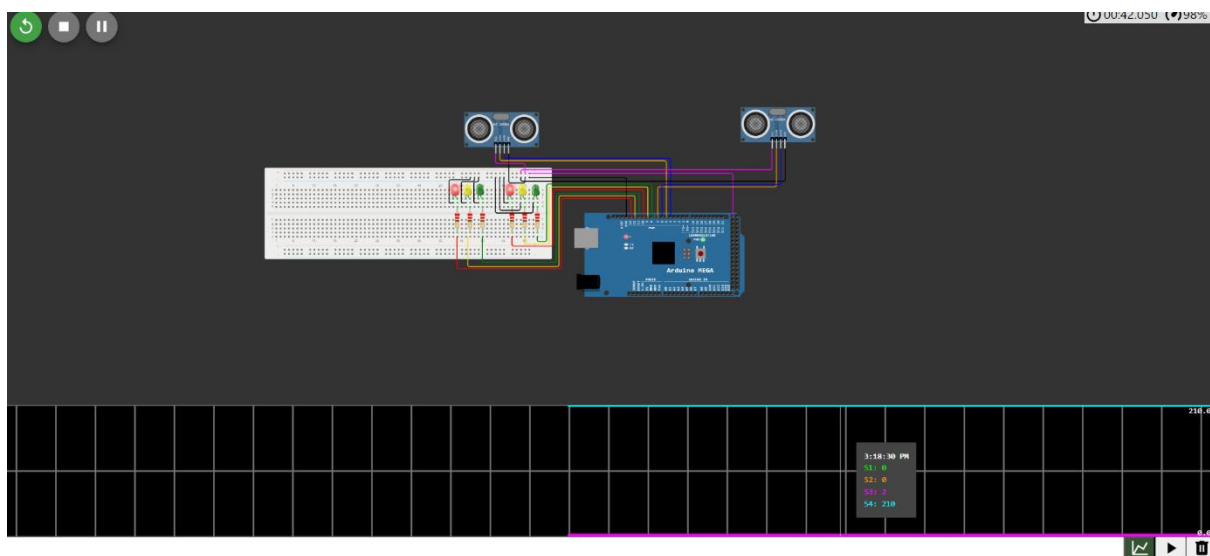
void setup() {
  pinMode(mainRoadRedPin, OUTPUT);
  pinMode(mainRoadGreenPin, OUTPUT);
  pinMode(sideRoadRedPin, OUTPUT);
  pinMode(sideRoadGreenPin, OUTPUT);
  pinMode(mainRoadSensorPin, INPUT_PULLUP);
  pinMode(sideRoadSensorPin, INPUT_PULLUP);
}

void loop() {
  // Check if there are vehicles on the main road
  if (digitalRead(mainRoadSensorPin) == LOW) {
    // Main road has vehicles, so stop side road traffic
    digitalWrite(mainRoadRedPin, LOW);
    digitalWrite(mainRoadGreenPin, HIGH);
    digitalWrite(sideRoadRedPin, HIGH);
    digitalWrite(sideRoadGreenPin, LOW);
  } else if (digitalRead(sideRoadSensorPin) == LOW) {
    // Side road has vehicles, so stop main road traffic
    digitalWrite(mainRoadRedPin, HIGH);
    digitalWrite(mainRoadGreenPin, LOW);
    digitalWrite(sideRoadRedPin, LOW);
    digitalWrite(sideRoadGreenPin, HIGH);
  } else {
    // No vehicles, all lights are red (4-way stop)
    digitalWrite(mainRoadRedPin, LOW);
    digitalWrite(mainRoadGreenPin, HIGH);
    digitalWrite(sideRoadRedPin, LOW);
    digitalWrite(sideRoadGreenPin, HIGH);
  }
}
```

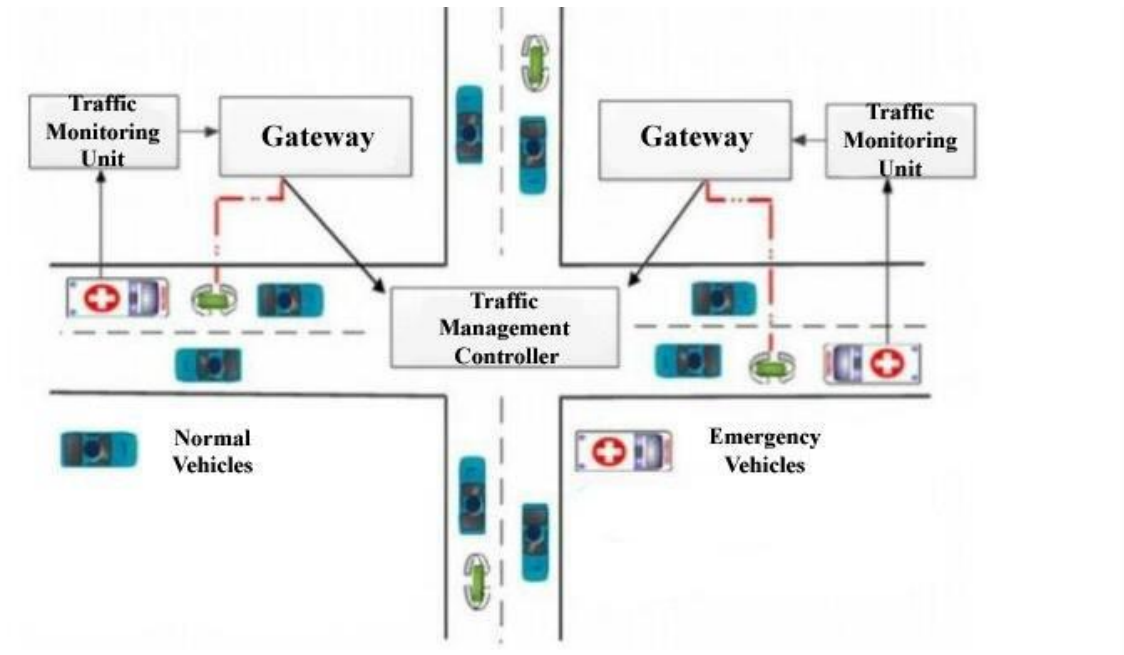
## Simulation using wikowi software:



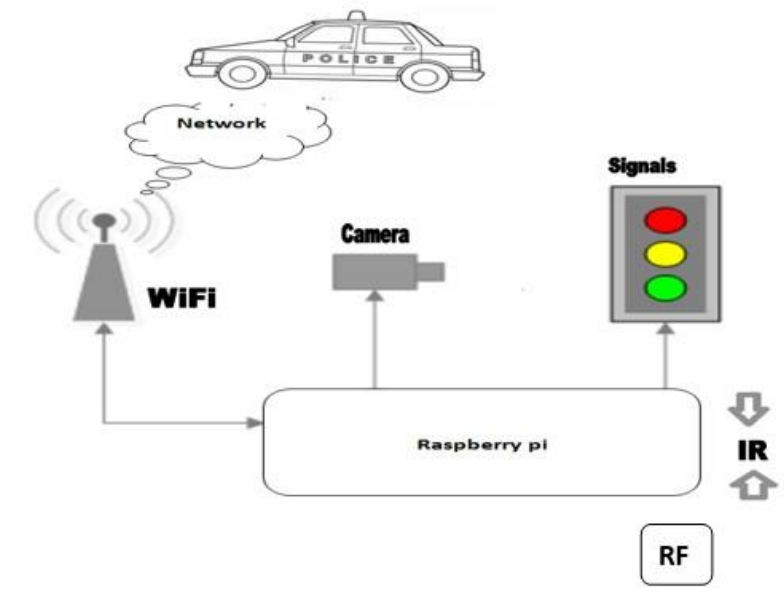
## Output:



### Schematic Diagram:



### Traffic Management [Flow Chart]:



# Mobile App Screenshots:

As an AI text-based model, I'm unable to generate or display actual images or screenshots. However, I can describe what potential mobile app screens might look like for a traffic management app based on IoT.

## **1. Dashboard/Home Screen:**

The dashboard provides an overview of the current traffic status, such as a map displaying congestion areas, road conditions, and traffic flow. It might include quick access to favorite routes or saved locations.

## **2. Traffic Updates:**

A screen showing real-time updates with a list or map view indicating traffic congestion, accidents, road closures, and other incidents reported by IoT sensors or users.

## **3. Navigation and Route Selection:**

Users can input their destination and receive route suggestions based on real-time traffic conditions. The screen might display alternative routes, estimated time of arrival, and traffic predictions.

## **4. Notifications and Alerts:**

Alerts and notifications about traffic incidents, roadwork, or accidents affecting saved routes or current location.

## **5. Settings and Preferences:**

Users can set preferences, such as preferred route types (fastest, shortest, or most eco-friendly), notification settings, and personalization options.

## **6. Traffic Cameras View:**

Users can access live feeds from traffic cameras at specific intersections or roads to visually check traffic conditions.

## **7. Emergency Assistance and Reporting:**

A feature allowing users to report accidents, hazards, or request emergency services directly through the app.

## **8. Public Transportation Integration:**

- Integration with public transportation schedules, providing information on routes, schedules, and connections with traffic updates for seamless commuting.
- These screens would provide users with a comprehensive tool to access real-time traffic data, plan their routes, and receive timely updates, enhancing their ability to navigate efficiently based on the IoT-generated traffic information.

For an IoT-based traffic management app, the user interface would focus on presenting up-to-date traffic information, navigation assistance, user-driven reporting features, and seamless integration with transportation options .

## Benefits of a Real-Traffic Management Availability System:

A real-time traffic management availability system offers a multitude of benefits that significantly impact traffic efficiency, safety, and user experience. Here are some key advantages:

1. **Reduced Congestion:** Real-time traffic availability systems allow for the immediate detection and notification of traffic congestion. With this information, authorities can take swift action, rerouting traffic and adjusting traffic light timings to alleviate congestion and improve the flow of vehicles.
2. **Enhanced Safety:** By providing real-time data on accidents, road hazards, or adverse weather conditions, such systems enable timely alerts and warnings to drivers, allowing them to take necessary precautions and choose alternative routes, ultimately reducing the risk of accidents and ensuring road safety.
3. **Optimized Route Planning:** Access to real-time traffic data empowers drivers to make informed decisions about their routes. They can select the most efficient or least congested paths, saving time and fuel while reducing stress associated with traffic delays.
4. **Public Transportation Integration:** Availability systems can integrate with public transportation, providing information about schedules, delays, and alternative routes for commuters using various modes of transportation. This integration promotes a more seamless and efficient multi-modal transportation experience.
5. **Environmental Impact Reduction:** By optimizing traffic flow and reducing congestion, real-time availability systems can help minimize emissions and fuel consumption associated with idling in traffic jams, contributing to a more environmentally friendly transportation system.
6. **Emergency Response Improvement:** Instant traffic updates enable emergency services to respond more effectively by guiding them through less congested or blocked routes to reach their destinations faster.
7. **Predictive Maintenance:** Some systems monitor infrastructure conditions and can predict maintenance needs for roads and traffic control systems, allowing preemptive measures to prevent infrastructure failures.
8. **Data-Driven Decision Making:** Real-time traffic data collected by these systems can be analyzed to derive insights that aid in decision-making for urban planning, road maintenance, and traffic control strategies, leading to more efficient traffic management and infrastructure development.
9. **User Convenience:** These systems provide convenience to users by delivering reliable and updated traffic information through mobile apps or digital platforms, allowing for hassle-free navigation and route planning.

Overall, a real-time traffic management availability system has the potential to significantly enhance transportation efficiency, improve safety, reduce environmental impact, and provide a more pleasant commuting experience for individuals and communities alike.

# Challenges and Considerations

Implementing IoT in traffic management brings numerous advantages but also comes with specific challenges and considerations

## Challenges:

1. **Data Security and Privacy:** Handling a vast amount of data from sensors and connected devices requires robust security measures to protect against cyber threats and ensure user data privacy.
2. **Reliability of Sensors:** IoT sensors can face issues such as inaccurate readings, malfunctioning, or connectivity problems, affecting the accuracy of traffic data.
3. **Interoperability and Standards:** Ensuring different IoT devices and systems can communicate seamlessly, despite varying protocols and standards, remains a challenge.
4. **Scalability:** As the system grows, scalability becomes critical, ensuring that the infrastructure can handle the increasing amount of data and devices.
5. **Power Consumption and Maintenance:** IoT devices require power sources, and maintenance of these devices, especially in outdoor environments, can be challenging and costly.
6. **Data Overload and Analysis:** Managing and analyzing massive amounts of data generated by IoT devices can overwhelm the system and require advanced analytics for efficient decision-making.
7. **Integration with Existing Infrastructure:** Retrofitting IoT into existing infrastructure, particularly in older cities, can be challenging due to compatibility issues and retrofit costs.

## Considerations:

**Regulatory Compliance:** Adhering to data privacy laws and regulations regarding the collection and use of personal data is crucial.

1. **Network Connectivity:** Reliable connectivity is essential for the smooth operation of IoT devices. Planning for network coverage in urban and rural areas is critical.
2. **User Acceptance and Education:** Users need to understand the benefits and functionalities of IoT-enabled traffic management to encourage adoption and utilization of related applications or systems.
3. **Cost vs. Benefit Analysis:** Balancing the cost of implementation against the expected benefits is vital for assessing the feasibility and return on investment.
4. **Emergency Preparedness:** Ensuring the system can handle emergencies or unexpected situations, such as sudden traffic incidents, and respond promptly to maintain traffic flow and safety.
5. **Community Engagement:** Involving the community in the process and addressing concerns about data privacy and system integration helps in building trust and support.
6. **Sustainability:** Considering the environmental impact of the technology and ensuring that IoT implementations do not have adverse effects on the environment.

## CLOUD WITH IOT

Integrating cloud computing with traffic management using IoT can offer several advantages in handling, processing, and analyzing the vast amounts of data collected from various IoT sensors and devices. Cloud services provide scalable, flexible, and cost-effective solutions for managing and analyzing the data generated by IoT devices in traffic management. Here's how cloud computing can be beneficial in such a system:

1. **Scalability:** Cloud platforms offer scalability, allowing traffic management systems to expand easily as the number of IoT sensors and devices grows. This ensures that the system can handle increased data volumes and additional devices without experiencing performance issues.
2. **Data Storage and Processing:** Cloud services provide vast storage capabilities and computational power, allowing for the storage and processing of large amounts of traffic-related data in real-time. This data can be easily accessed and processed for traffic analysis and decision-making.
3. **Real-time Analytics:** Cloud-based services can perform real-time analytics on the incoming data from IoT sensors. They can analyze traffic patterns, predict congestion, and provide valuable insights for better traffic management strategies.
4. **Remote Accessibility:** Cloud-based systems can be accessed remotely, enabling traffic authorities to monitor and control traffic systems from different locations, ensuring efficient and centralized management.
5. **Security and Reliability:** Cloud platforms typically have robust security measures in place, ensuring data integrity and protecting sensitive information collected from IoT devices. Additionally, these systems often have built-in redundancy and high availability, ensuring reliability in data processing and storage.
6. **Cost-Effectiveness:** Cloud services offer a pay-as-you-go model, allowing traffic management systems to scale and use resources as needed, reducing upfront costs and maintenance expenses.
7. **API Integration and Interoperability:** Cloud platforms often offer APIs that allow easy integration with other systems, applications, or third-party services, improving interoperability and facilitating the development of comprehensive traffic management solutions.
8. **Faster Deployment and Updates:** Cloud services allow for faster deployment of new features, updates, and enhancements to the traffic management system, ensuring that it remains current and efficient.

By leveraging cloud computing in traffic management systems, IoT-generated data can be efficiently stored, processed, and analyzed, leading to more informed decision-making, optimized traffic flow, and improved overall transportation systems.

# Conclusion:

In conclusion, a traffic management IoT project holds immense promise in revolutionizing the efficiency, safety, and sustainability of transportation systems. By leveraging the power of interconnected devices, sensors, and data analytics, this innovative approach redefines how we address the challenges of traffic congestion, safety concerns, and environmental impact.

The integration of IoT in traffic management offers real-time data collection, analysis, and decision-making capabilities. It enables dynamic adjustments to traffic flow, enhances safety measures, and promotes informed urban planning strategies. However, such projects come with their share of challenges, including data security, sensor reliability, interoperability, and scalability concerns. Addressing these challenges is pivotal to ensuring the successful implementation and operation of IoT-based traffic management systems.

The benefits of such a project are substantial: from reducing congestion and travel times to improving road safety and minimizing environmental impact. Real-time traffic updates, optimized route planning, and proactive maintenance can significantly enhance the overall transportation experience for commuters and authorities alike.

Moving forward, comprehensive planning, integration, and continuous innovation will be key in effectively managing traffic through IoT. Collaboration between stakeholders, continued advancements in technology, and a focus on user education and acceptance will be crucial for the success and widespread adoption of IoT-based traffic management systems. With the right approach and continued advancements, IoT in traffic management promises a future where transportation systems are safer, more efficient, and environmentally sustainable.