



PIZZA SALES REPORT

Jan/15 - Dec/15

Pizza Category

All

01-01-2015

31-12-2015



Home



Best/Worst Sellers

BUSIEST DAYS & TIMES

DAYS

Orders are **highest** on weekends, **Fri./Sat.** evenings.

MONTHLY

There are **maximum** orders from month of **Jul. and Jan.**

SALES PERFORMANCE

CATEGORY

Classic Category contributes to **maximum** sales & total orders.

SIZE

Large size pizza contributes to **maximum** sales.

817.86K

total Revenue



38.31

avg order value



49574

total pizza sold



21350

total orders

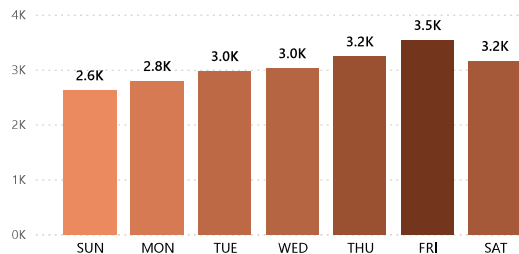


2.32

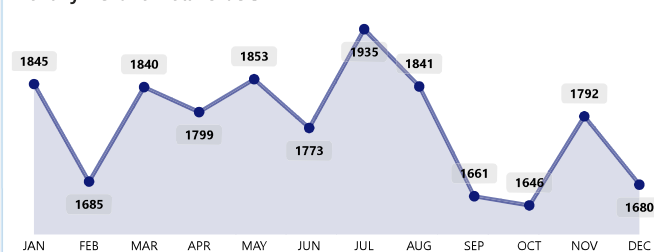
avg pizzas p...



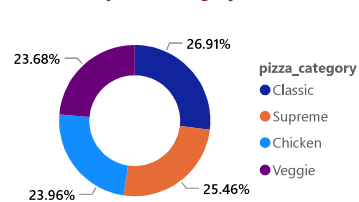
Daily Trend for Total Orders



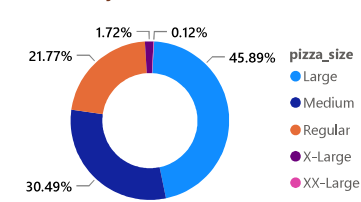
Monthly Trend for Total Orders




% of Sales by Pizza Category



% of Sales by Pizza Size



Total Pizza Sold By Pizza Category





PIZZA SALES REPORT

Jan/15 - Dec/15

Pizza Category

All

01-01-2015

31-12-2015



Home



Best/Worst Sellers



BEST SELLERS

REVENUE

The Thai Chicken Pizza Contributes to maximum Revenue

QUANTITY

The Classic Deluxe Pizza Contributes to maximum Total Quantities

TOTAL ORDERS

The Classic Deluxe Pizza Contributes to maximum Total Orders

WROST SALERS

REVENUE

The Brie Carre minimum Revenue

QUANTITY

The Brie Carre Pizza Contributes to minimum Total Quantities

TOTAL ORDERS

The Brie Carre Pizza Contributes to minimum Total Orders

817.86K



total Revenue

38.31



avg order value

49574



total pizza sold

21350



total orders

2.32



avg pizzas p...

Top 5 pizza s by Revenue

| | |
|-------------------|-----|
| The Thai Chic... | 43K |
| The Barbecue... | 43K |
| The Californi... | 41K |
| The Classic D... | 38K |
| The Spicy Ital... | 35K |

Top 5 pizza s by quantity

| | |
|------------------|------|
| The Classic D... | 2.5K |
| The Barbecue... | 2.4K |
| The Hawaiian... | 2.4K |
| The Peppero... | 2.4K |
| The Thai Chic... | 2.4K |

Top 5 pizza s by quantity

| | |
|------------------|------|
| The Classic D... | 2.3K |
| The Hawaiian... | 2.3K |
| The Peppero... | 2.3K |
| The Barbecue... | 2.3K |
| The Thai Chic... | 2.2K |

Bottom 5 pizza s by Revenue

| | |
|------------------|-----|
| The Spinach ... | 16K |
| The Mediterr... | 15K |
| The Spinach ... | 15K |
| The Green Ga... | 14K |
| The Brie Carr... | 12K |

Bottom 5 pizza s by quantity

| | |
|------------------|-----|
| The Soppress... | 961 |
| The Spinach ... | 950 |
| The Calabres... | 937 |
| The Mediterr... | 934 |
| The Brie Carr... | 490 |

Bottom 5 pizza s by quantity

| | |
|------------------|-----|
| The Chicken ... | 938 |
| The Calabres... | 918 |
| The Spinach ... | 918 |
| The Mediterr... | 912 |
| The Brie Carr... | 480 |