

Cucumber Report

Feb 12, 2025, 3:46:13 PM

Start : Feb 12, 3:46:01.572 PM

End : Feb 12, 3:46:11.980 PM

Duration : 10.408 s

Features

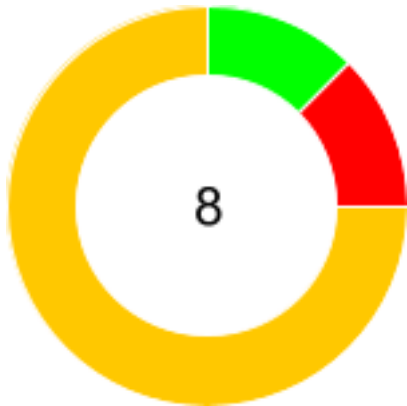
Scenarios

Steps

PASSED - 0
FAILED - 1
SKIPPED - 0

PASSED - 0
FAILED - 1
SKIPPED - 0

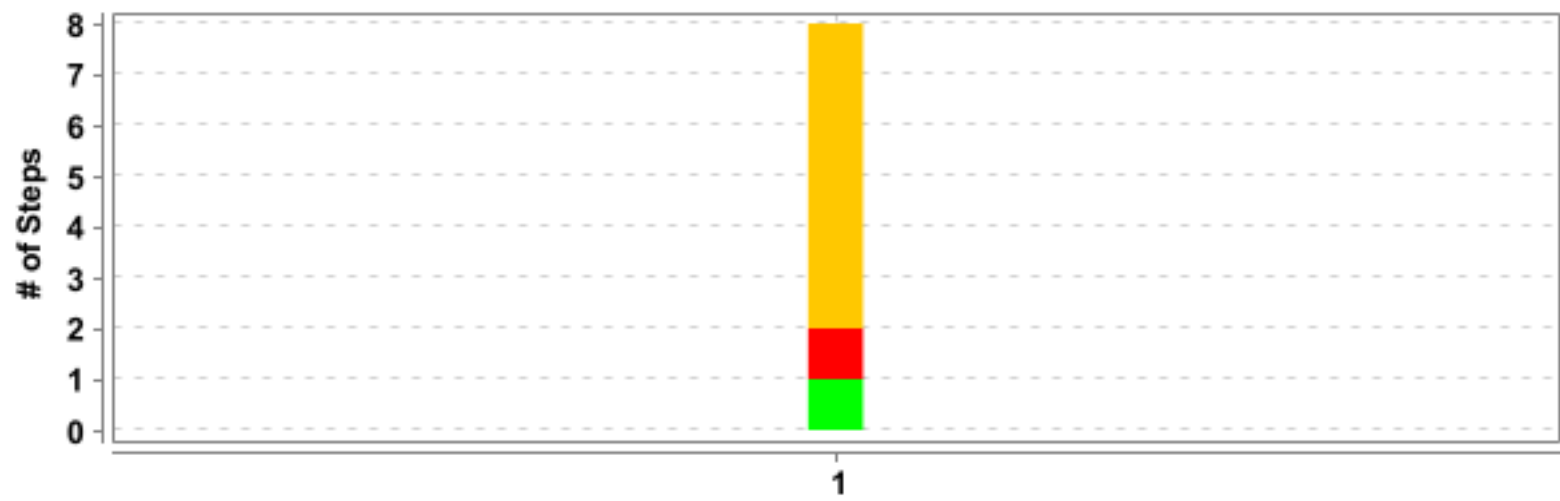
PASSED - 1
FAILED - 1
SKIPPED - 6



Feature		Scenario				Step			
Name	Duration	T	P	F	S	T	P	F	S
<u>MStock Login functionality</u>	10.408 s	1	0	1	0	8	1	1	6





#	Feature Name	T	P	F	S	Duration
1	<u>MStock Login functionality</u>	1	0	1	0	10.408 s

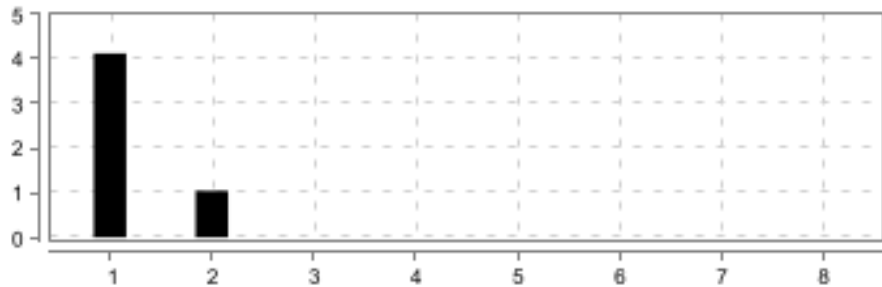
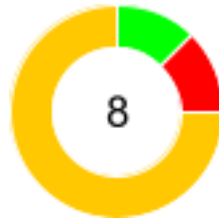



#	Feature Name	Scenario Name	T	P	F	S	Duration
1	<u>MStock Login functionality</u>	<u>To Validate the Mstock Login with valid credentials</u>	8	1	1	6	10.405 s

MStock Login functionality

FAILED	DURATION - 10.408 s	Scenarios		Steps	
/ 3:46:01.572 PM // 3:46:11.980 PM /		Total - 1		Total - 8	
		Pass - 0		Pass - 1	
		Fail - 1		Fail - 1	
		Skip - 0		Skip - 6	

To Validate the Mstock Login with valid credentials

<div><div>FAILED</div><div>DURATION - 10.405 s</div></div>		<div></div>	<div>Steps</div> <div>Total - 8</div> <div>Pass - 1</div> <div>Fail - 1</div> <div>Skip - 6</div> <td rowspan="4"><div></div></td>	<div></div>
/ 3:46:01.575 PM // 3:46:11.980 PM /				
MStock Login functionality				

#	Step / Hook Details	Status	Duration
1	Given the user is on the login page	PASSED	4.119 s
2	When the user enters username and password	FAILED	1.041 s
	<p>org.openqa.selenium.NoSuchElementException: no such element: Unable to locate element: {"method":"xpath","selector":"/input[@name='username']"} (Session info: chrome=132.0.6834.110) For documentation on this error, please visit: https://www.selenium.dev/documentation/webdriver/troubleshooting/errors/no-such-element-exception Build info: version: '4.25.0', revision: '8a8aea2337' System info: os.name: 'Windows 11', os.arch: 'amd64', os.version: '10.0', java.version: '23.0.1' Driver info: org.openqa.selenium.chrome.ChromeDriver Command: [c0f04a23b4502d415555e83c1b23d56d, findElement {using=xpath, value=/input[@name='username']}] Capabilities {acceptInsecureCerts: false, browserName: chrome, browserVersion: 132.0.6834.110, chrome: {chromedriverVersion: 132.0.6834.159 (2d77d3fc445..., userDataDir: C:\Users\VIVEK~1.NIT\AppData..., fedcm:accounts: true, goog:chromeOptions: {debuggerAddress: localhost:52639}, networkConnectionEnabled: false, pageLoadStrategy: normal, platformName: windows, proxy: Proxy(), se:cdp: ws://localhost:52639/devtoo..., se:cdpVersion: 132.0.6834.110, setWindowRect: true, strictFileInteractability: false, timeouts: {implicit: 0, pageLoad: 300000, script: 30000}, unhandledPromptBehavior: dismiss and notify, webauthn:extension:credBlob: true, webauthn:extension:largeBlob: true, webauthn:extension:minPinLength: true, webauthn:extension:prf: true, webauthn:virtualAuthenticators: true} Session ID: c0f04a23b4502d415555e83c1b23d56d</p> <p>at java.base/jdk.internal.reflect.DirectConstructorHandleAccessor.newInstance(DirectConstructorHandleAccessor.java:62) at java.base/java.lang.reflect.Constructor.newInstanceWithCaller(Constructor.java:501) at java.base/java.lang.reflect.Constructor.newInstance(Constructor.java:485) at org.openqa.selenium.remote.ErrorCodec.decode(ErrorCodec.java:167) at org.openqa.selenium.remote.codec.w3c.W3CHttpResponseCodec.decode(W3CHttpResponseCodec.java:138)</p>		

#	Step / Hook Details	Status	Duration
	<pre> at org.openqa.selenium.remote.codec.w3c.W3CHttpResponseCodec.decode(W3CHttpResponseCodec.java:50) at org.openqa.selenium.remote.HttpCommandExecutor.execute(HttpCommandExecutor.java:190) at org.openqa.selenium.remote.service.DriverCommandExecutor.invokeExecute(DriverCommandExecutor.java:216) at org.openqa.selenium.remote.service.DriverCommandExecutor.execute(DriverCommandExecutor.java:174) at org.openqa.selenium.remote.RemoteWebDriver.execute(RemoteWebDriver.java:545) at org.openqa.selenium.remote.ElementLocation\$ElementFinder\$2.findElement(ElementLocation.java:165) at org.openqa.selenium.remote.ElementLocation.findElement(ElementLocation.java:59) at org.openqa.selenium.remote.RemoteWebDriver.findElement(RemoteWebDriver.java:368) at org.openqa.selenium.remote.RemoteWebDriver.findElement(RemoteWebDriver.java:362) at org.openqa.selenium.support.pagefactory.DefaultElementLocator.findElement(DefaultElementLocator.java:68) at org.openqa.selenium.support.pagefactory.internal.LocatingElementHandler.invoke(LocatingElementHandler.java:38) at jdk.proxy2/jdk.proxy2.\$Proxy26.sendKeys(Unknown Source) at Page_Object_Modul.Mstock_Login_page.enterusername(Mstock_Login_page.java:87) at MstockStep.Mstock_login_Step.the_user_enters_username_and_password(Mstock_login_Step.java:27) at ?.the user enters username and password(file:///C:/Users/vivek.nityo/git/New%20folder/Mstock_Web/src/test/resource/Mstock_Web/ Mstock_Login_Page.feature:5) * Not displayable characters are replaced by '?'. </pre>		
3	And the user clicks on the login button	SKIPPED	0.000 s
4	Then the user should be Redirect on OTP page	SKIPPED	0.000 s
5	And the user is able to see the 2FA Security page.	SKIPPED	0.000 s
6	When the User Entering the OTP in Input field	SKIPPED	0.001 s
7	Then the Risk Discloures page Should be open and able to click on continue button	SKIPPED	0.000 s
8	Then User Should be redirect on Landing page	SKIPPED	0.000 s