

1000

1000

Max of Life expectancy

Average of Life expectancy

Min of Life expectancy

Max of BMI

Average of BMI

Min of BMI

Max of thinness 1-19 years

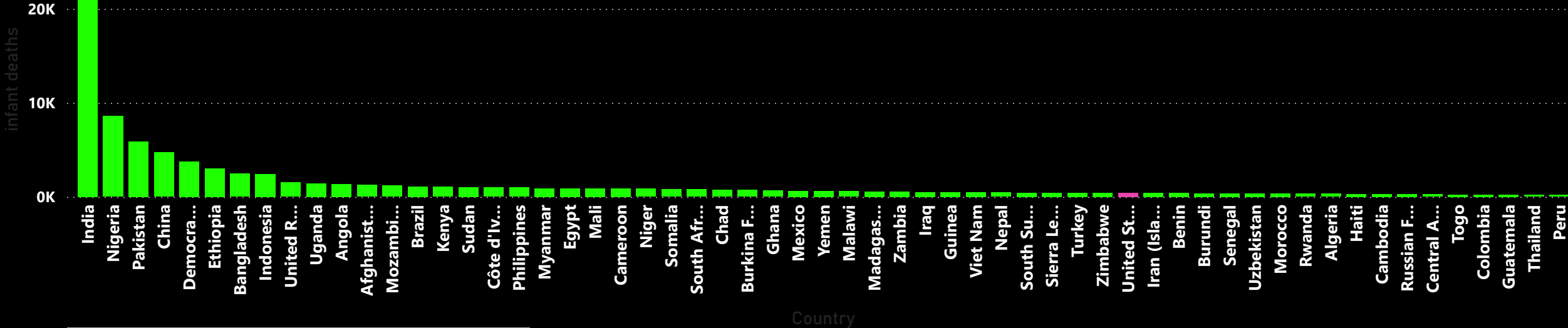
Average of thinness 1-19 ...

Min of thinness 1-19 y...



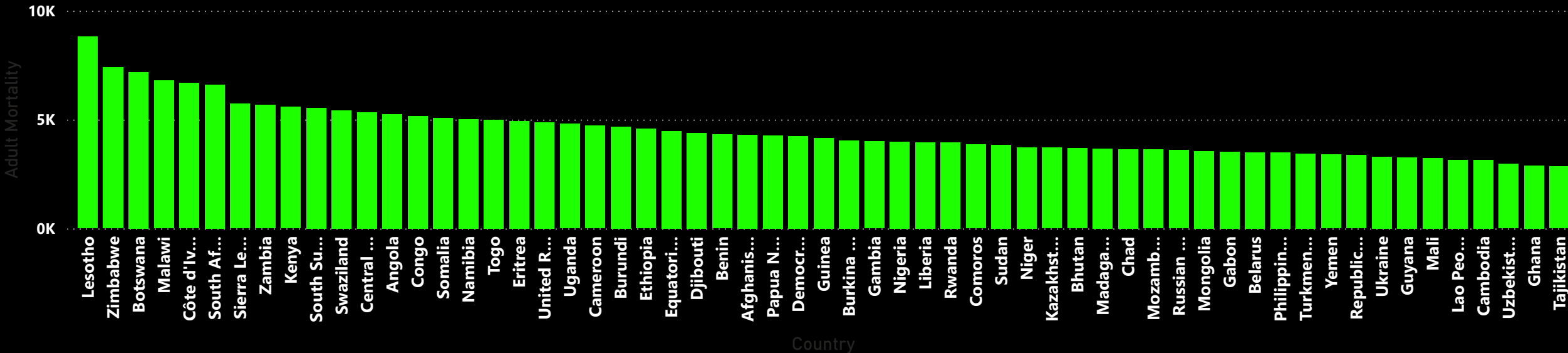
infant deaths by Country and Status

Status Developed Developing



Adult Mortality by Country and Status

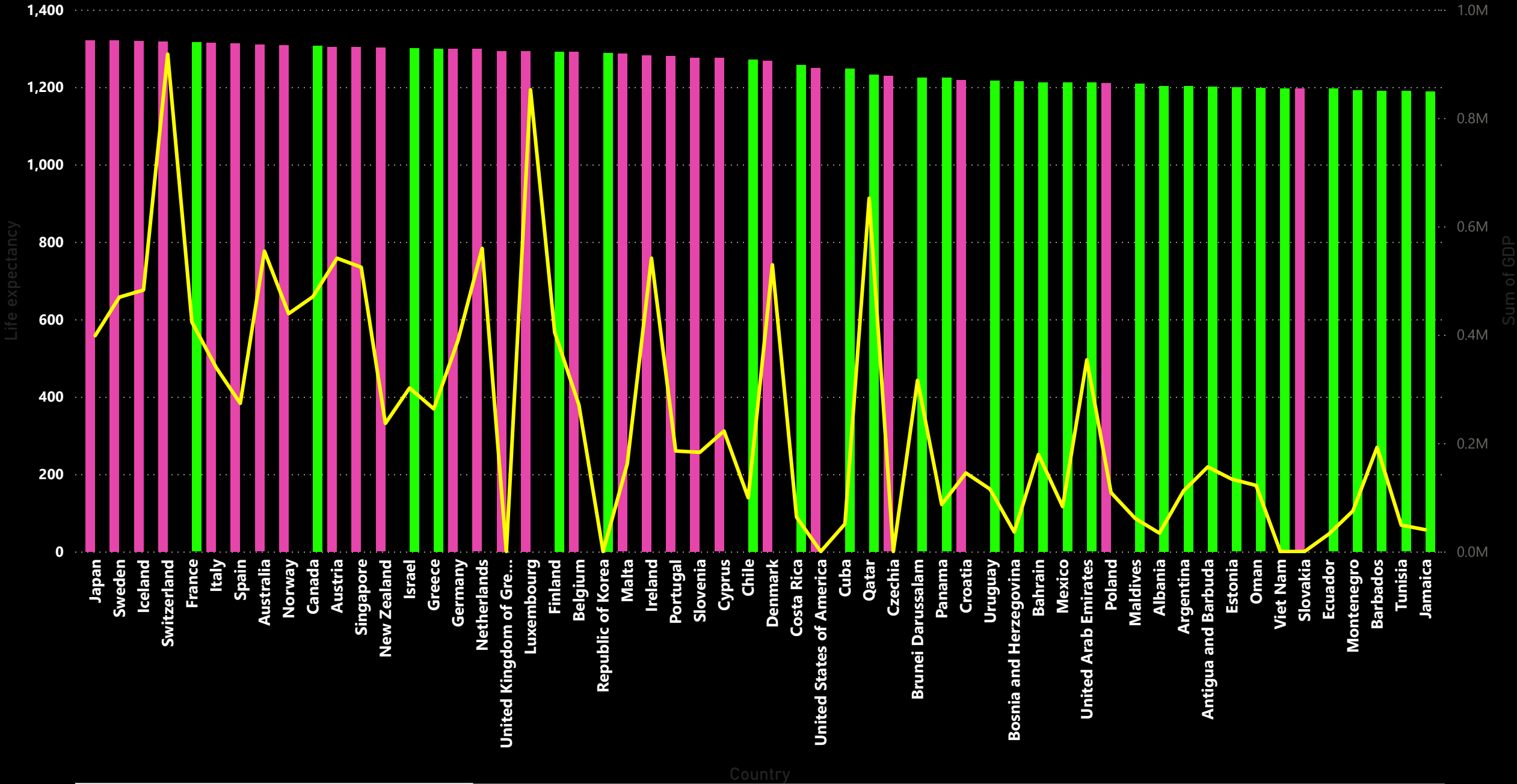
Status Developed Developing



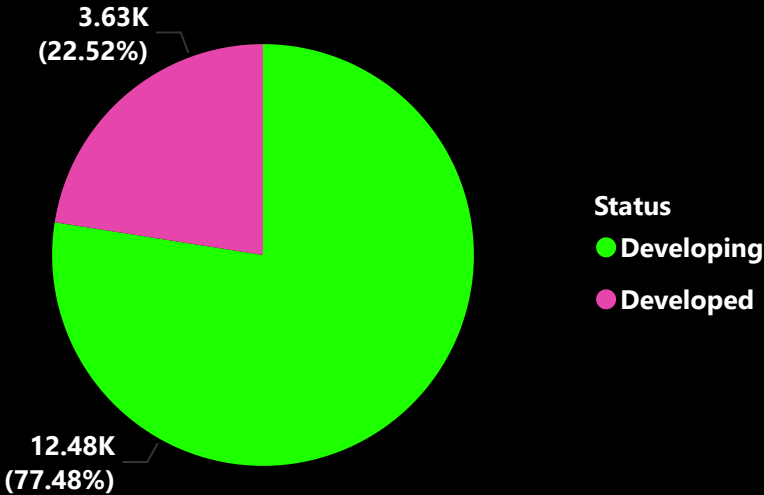
Country	Hepatitis B	Measles	Polio	under-five deaths	infant deaths	Diphtheria	HIV/AIDS	Alcohol
Afghanistan	1,033.00	37,796.00	774.00	1,721.00	1,252.00	837.00	1.60	0.23
Albania	1,568.00	854.00	1,570.00	15.00	11.00	1,569.00	1.60	77.58
Algeria	936.00	31,102.00	1,468.00	376.00	325.00	1,470.00	1.60	6.10
Angola	632.00	56,981.00	738.00	2,122.00	1,340.00	763.00	37.90	86.11
Antigua and Barbuda	1,474.00	0.00	1,551.00	0.00	0.00	1,573.00	2.00	119.24
Argentina	1,138.00	32.00	1,494.00	182.00	162.00	1,478.00	1.60	119.50
Armenia	1,401.00	4,388.00	1,426.00	16.00	16.00	1,398.00	1.60	55.54
Australia	1,401.00	1,663.00	1,388.00	22.00	16.00	1,390.00	1.60	152.33
Austria	1,297.00	1,236.00	1,376.00	0.00	0.00	1,388.00	1.60	183.54
Azerbaijan	829.00	9,571.00	1,213.00	115.00	97.00	1,317.00	1.60	14.88
Bahamas	1,254.00	0.00	1,520.00	0.00	0.00	1,532.00	1.90	154.07
Bahrain	1,570.00	107.00	1,568.00	0.00	0.00	1,569.00	1.60	29.02
Bangladesh	1,009.00	74,399.00	1,400.00	3,225.00	2,458.00	1,484.00	1.60	0.15
Barbados	1,261.00	0.00	1,285.00	0.00	0.00	1,439.00	4.10	123.10
Belarus	1,423.00	397.00	1,438.00	14.00	9.00	1,475.00	1.60	202.46
Belgium	1,192.00	1,305.00	1,564.00	16.00	4.00	1,557.00	1.60	165.64
Belize	1,516.00	0.00	1,528.00	0.00	0.00	1,523.00	6.90	93.79
Benin	876.00	17,870.00	1,083.00	628.00	400.00	1,087.00	27.30	15.00
Bhutan	1,506.00	1,284.00	1,430.00	15.00	11.00	1,502.00	5.70	4.18
Bolivia (Plurinational State of)	1,326.00	122.00	1,307.00	224.00	172.00	1,398.00	2.50	48.18
Bosnia and Herzegovina	860.00	5,107.00	1,253.00	0.00	0.00	1,256.00	1.60	66.08
Botswana	1,397.00	3,806.00	1,539.00	50.00	32.00	1,533.00	264.40	70.05
Brazil	1,539.00	1,526.00	1,573.00	1,236.00	1,092.00	1,567.00	1.60	108.20
Brunei Darussalam	1,566.00	117.00	1,560.00	0.00	0.00	1,549.00	1.60	5.68
Bulgaria	1,512.00	24,485.00	1,508.00	16.00	15.00	1,504.00	1.60	162.98
Burkina Faso	811.00	81,468.00	1,104.00	1,279.00	716.00	1,237.00	29.40	63.62
Burundi	1,120.00	21,592.00	1,386.00	569.00	372.00	1,372.00	49.40	61.55
Total	1,93,043.00	71,08,762.00	2,40,964.00	1,23,501.00	89,033.00	2,40,304.00	5,118.30	12,630.25

Life expectancy and Sum of GDP by Country and Status

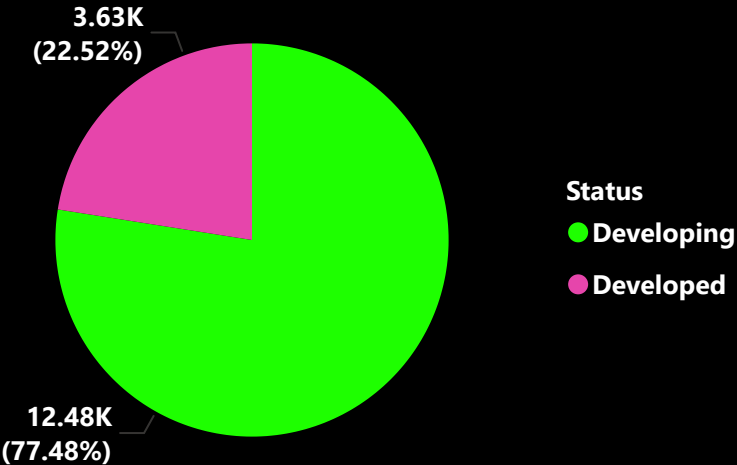
Status Developed Developing Sum of GDP



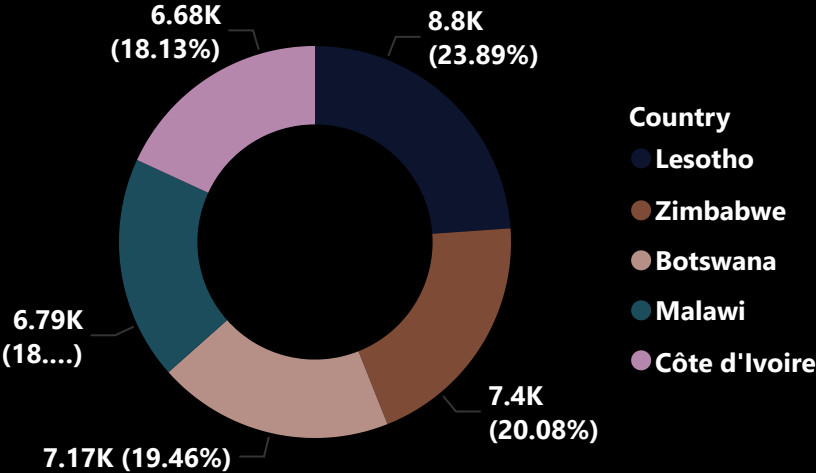
Total expenditure by Status



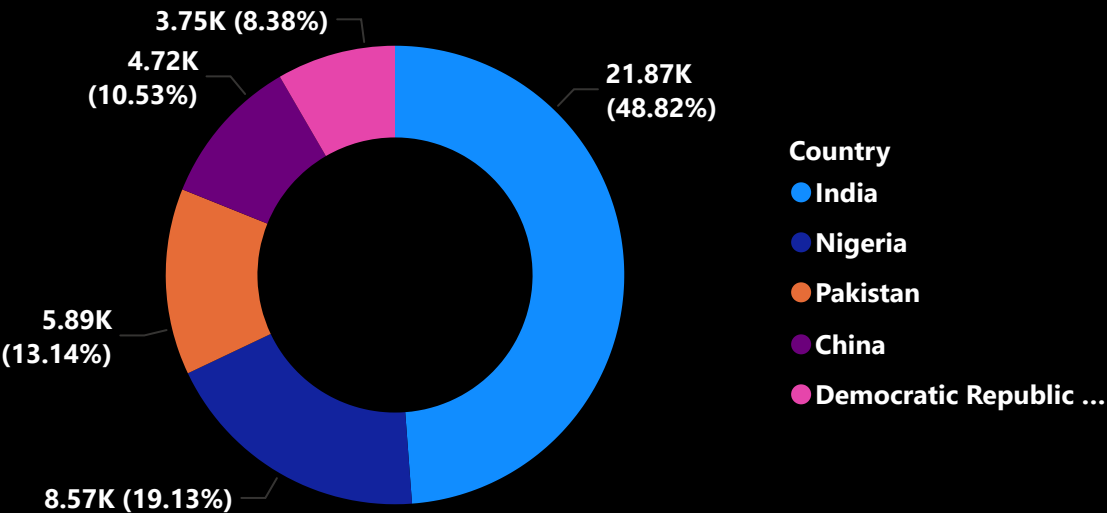
Total expenditure by Status



Adult Mortality by Country



infant deaths by Country



under-five deaths by Country

