

2.30M

Sum of Sales

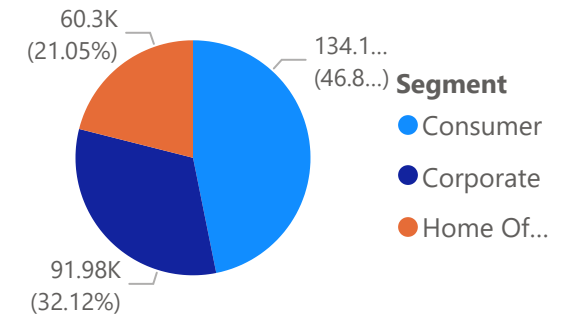
286.40K

Sum of Profit

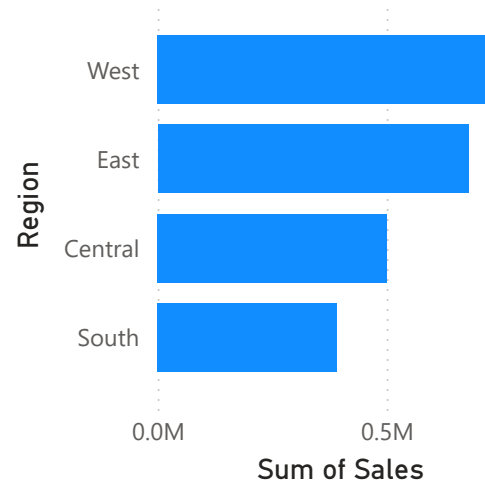
11K

Count of Order ID total for Order ID

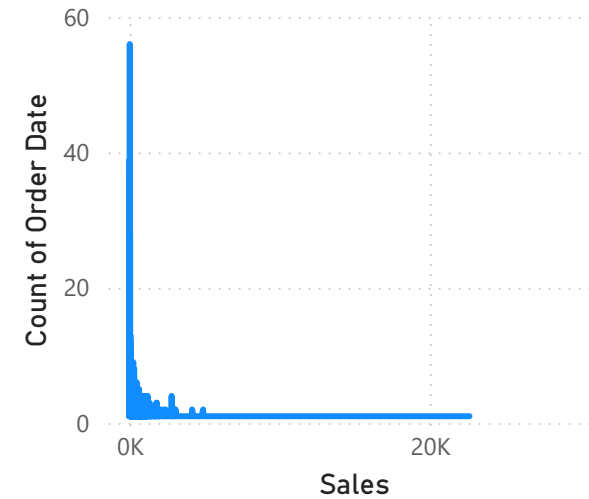
Sum of Profit by Segment



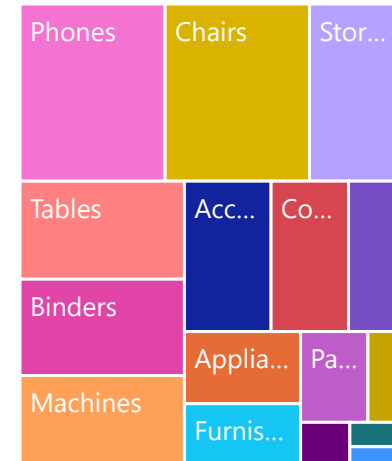
Sum of Sales by Region



Count of Order Date by Sales



Sum of Sales by Sub-Category



Region

- ☐
- ☐ Central
- ☐ East
- ☐ South
- ☐ West

Segment

- ☐
- ☐ Consumer
- ☐ Corporate
- ☐ Home Office

Category

- ☐
- ☐ Furniture
- ☐ Office Supplies
- ☐ Technology