

Credit Card Transaction Report



week_start_date

All

Revenue

55.3M

Total Interest

7.8M

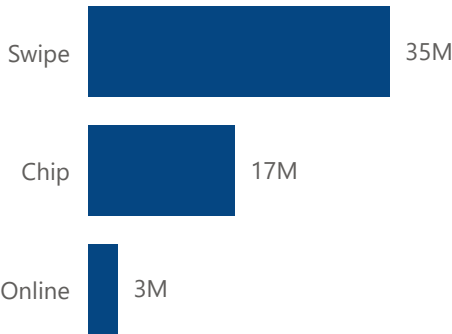
Total Trans Count

655.7K

Total Trans Amt

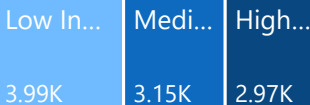
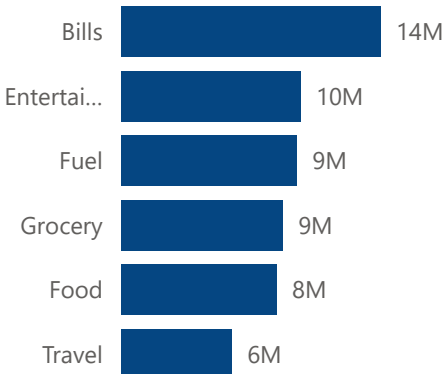
44.5M

Revenue by Use-chip

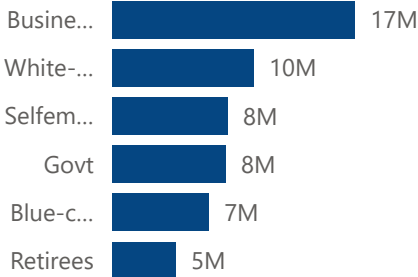


card_category	Sum of Revenue	Sum of total_trans_amt	Sum of interest_earned
Blue	4,61,39,397.74	36957875	6495888
Silver	55,86,332.28	4586746	812081
Gold	24,54,072.16	2024078	373784
Platinum	11,35,608.05	953314	161629
Total	5,53,15,410.23	44522013	7843382

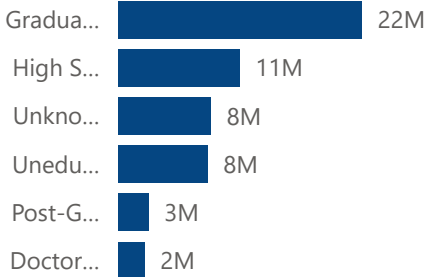
Revenue by exp_type



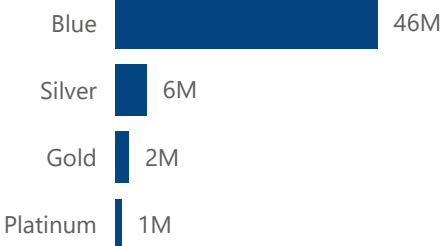
Revenue by Job



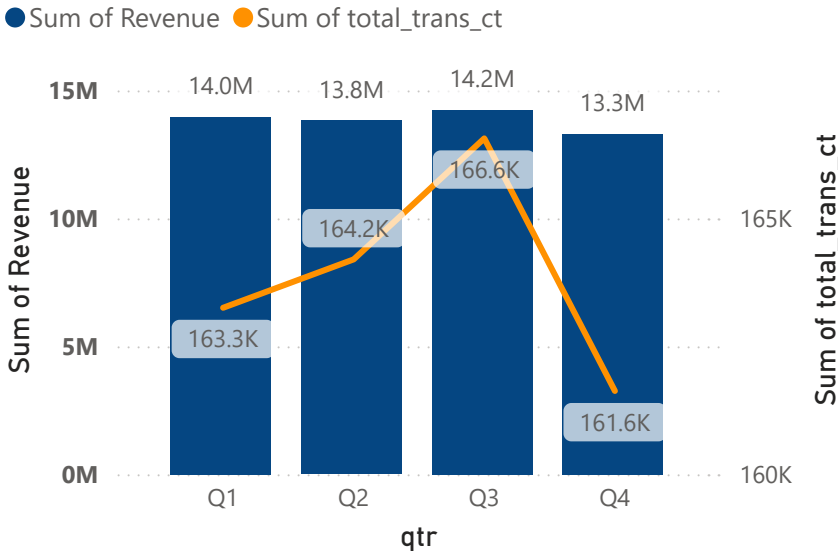
Revenue by Education



Revenue by Card Category



QTR Revenue and total trans count



Credit Card Customer Report



week_start_date

All

Revenue

55.3M

Total Interest

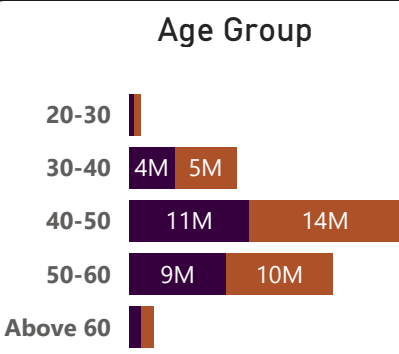
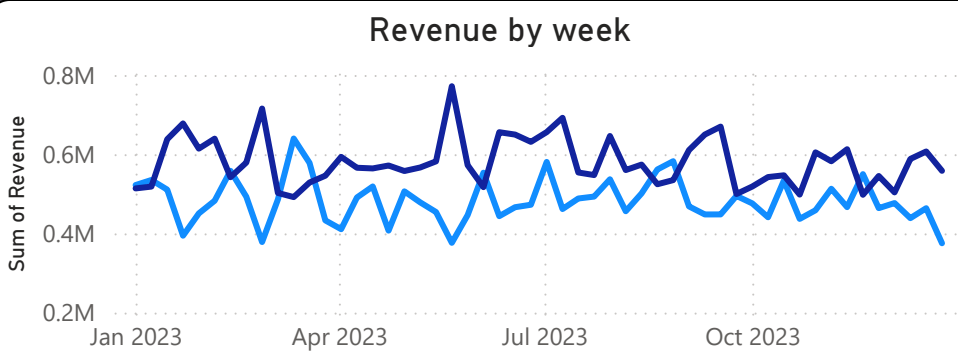
7.8M

Income

575.9M

Satisfaction Score

3.2



customer_job	Sum of Revenue	Sum of income	Sum of interest_earned
Businessman	1,73,87,832.31	\$18,69,59,919	25393
White-collar	1,01,14,655.93	\$10,39,30,055	14410
Selfemployeed	82,61,757.81	\$7,53,13,288	11197
Govt	81,11,701.37	\$8,87,73,989	11600
Blue-collar	69,04,278.57	\$7,22,62,158	9528
Total	5,53,15,410.23	\$57,59,14,439	78433

