



Sales Report

Home

Best/Worst Sellers

Pizza Category

All

Pizza Size

All

Month Name

All

818K

Total Revenue

\$38

Average Order Value

50K

Total Pizzas Sold

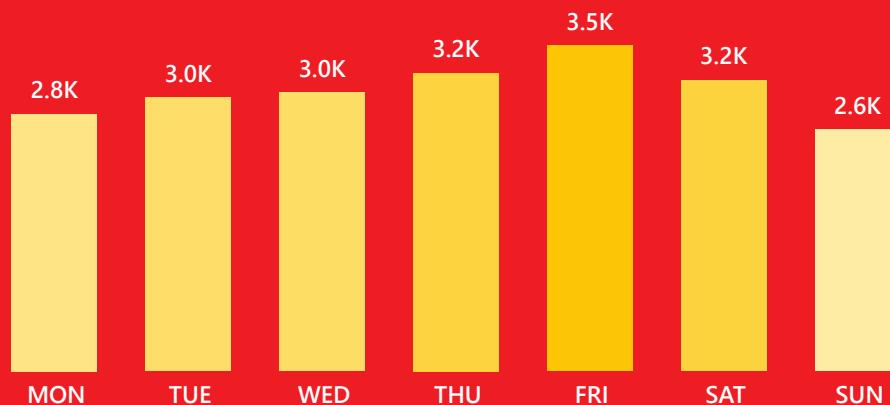
21K

Total Orders

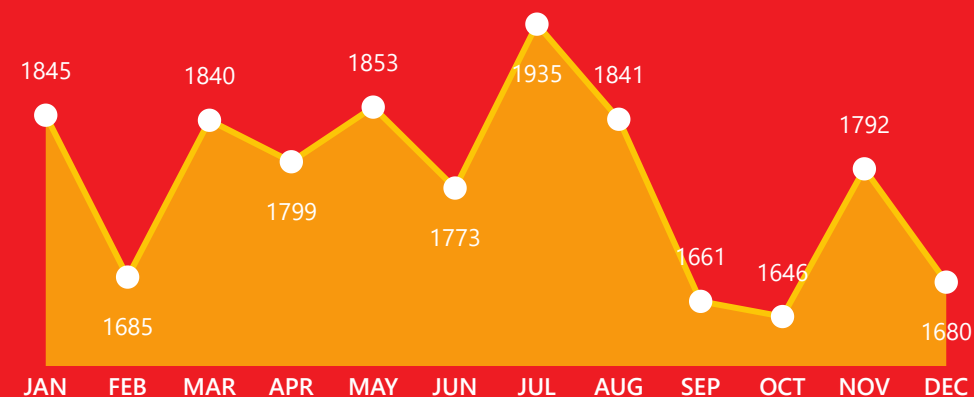
2.32

Avg Pizzas per Order

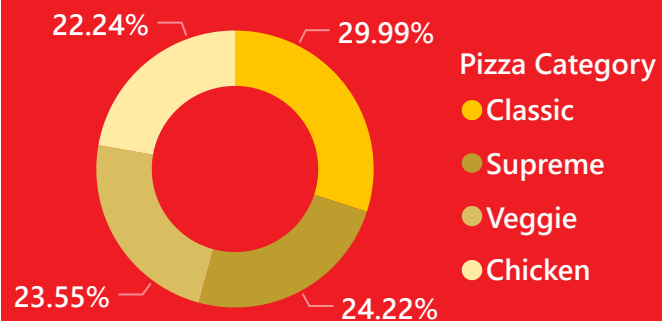
Daily trend for Total Orders



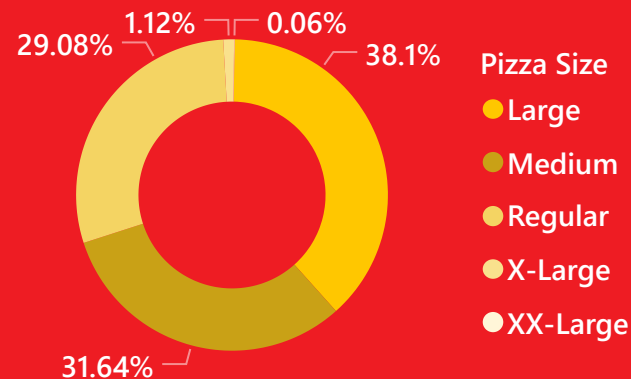
Monthly Trend for Total Orders



% Sales by Pizza Category



% Sales by Pizza Size



Total Pizzas Sold by Pizza Category

Classic	14579
Supreme	11777
Veggie	11449
Chicken	10815



Sales Report

Home

Best/Worst Sellers

Pizza Category

All

Pizza Size

All

Month Name

All

818K

Total Revenue

\$38

Average Order Value

50K

Total Pizzas Sold

21K

Total Orders

2.32

Avg Pizzas per Order

Top 5 Pizzas by Revenue

The Thai C...	43K
The Barbec...	43K
The Califor...	41K
The Classic ...	38K
The Spicy I...	35K

Top 5 Pizzas by Quantity

The Classic ...	2.5K
The Barbec...	2.4K
The Hawaii...	2.4K
The Pepper...	2.4K
The Thai C...	2.4K

Top 5 Pizzas by Total Orders

The Classic ...	2.3K
The Hawaii...	2.3K
The Pepper...	2.3K
The Barbec...	2.3K
The Thai C...	2.2K

Bottom 5 Pizzas by Revenue

The Spinac...	16K
The Medite...	15K
The Spinac...	15K
The Green ...	14K
The Brie Ca...	12K

Bottom 5 Pizzas by Quantity

The Soppre...	961
The Spinac...	950
The Calabr...	937
The Medite...	934
The Brie Ca...	490

Bottom 5 Pizzas by Total Orders

The Chicke...	938
The Calabr...	918
The Spinac...	918
The Medite...	912
The Brie Ca...	480