

# HR ANALYTICS DASHBOARD

## Attrition by Gender

Male  
145

Female  
84

## Department

Human...

Research &...

Sales

count of employee

1413

Attrition

229

AttritionRate

16.2%

AvegAge

37

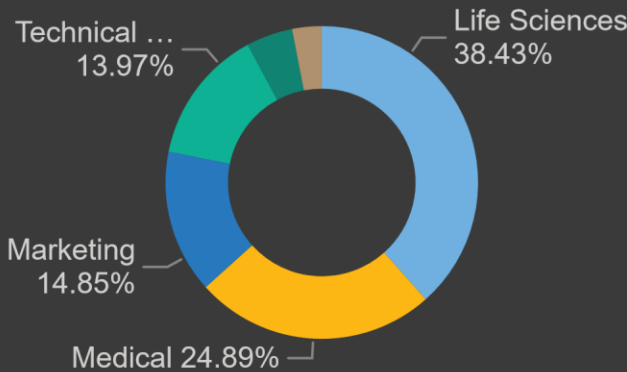
Avg salary

6.5K

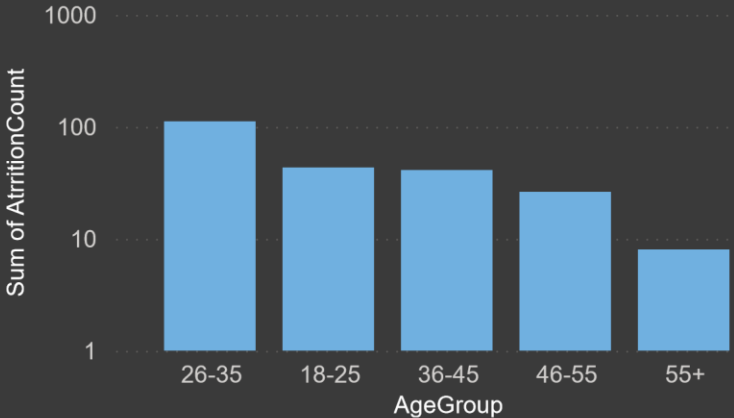
Avg Years

7

## Attrition by Education

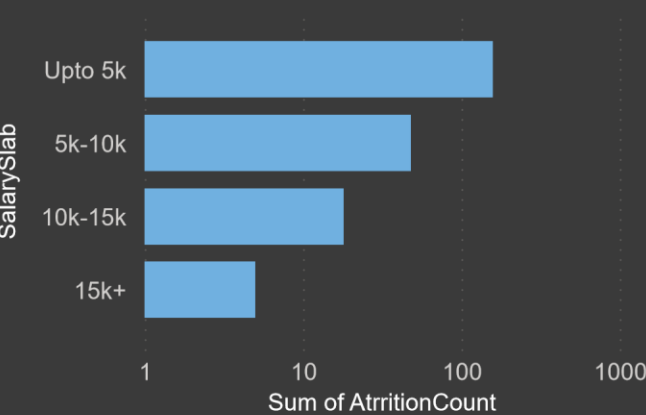


## Sum of AttritionCount by AgeGroup

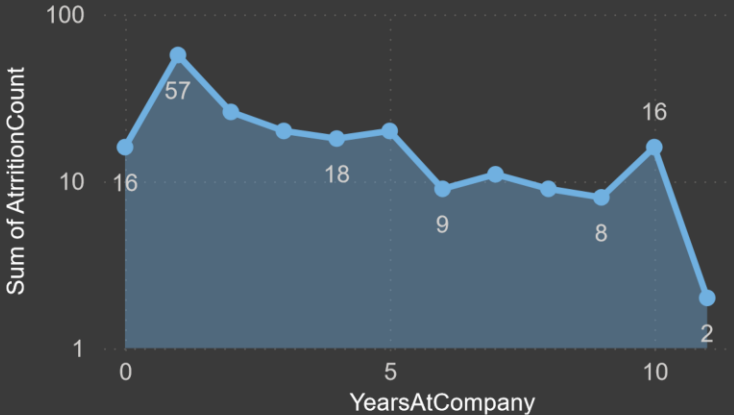


| JobRole                   | 1  | 2  | 3  | 4  | Total |
|---------------------------|----|----|----|----|-------|
| Healthcare Representative | 2  | 2  | 1  | 4  | 9     |
| Human Resources           | 5  | 2  | 3  | 2  | 12    |
| Laboratory Technician     | 18 | 8  | 21 | 13 | 60    |
| Manager                   | 1  | 2  | 1  | 1  | 5     |
| Manufacturing Director    | 2  | 2  | 3  | 2  | 9     |
| Research Director         | 0  | 1  | 1  | 0  | 2     |
| Research Scientist        | 11 | 10 | 14 | 9  | 44    |
| Sales Executive           | 16 | 9  | 18 | 12 | 55    |
| Total                     | 62 | 46 | 71 | 50 | 229   |

## AttritionCount by SalarySlab



## Attrition by YearsAtCompany



## Attrition by JobRole

