



Overall



Vehicle Type



Revenue



Cancellation



Ratings

DATE

All



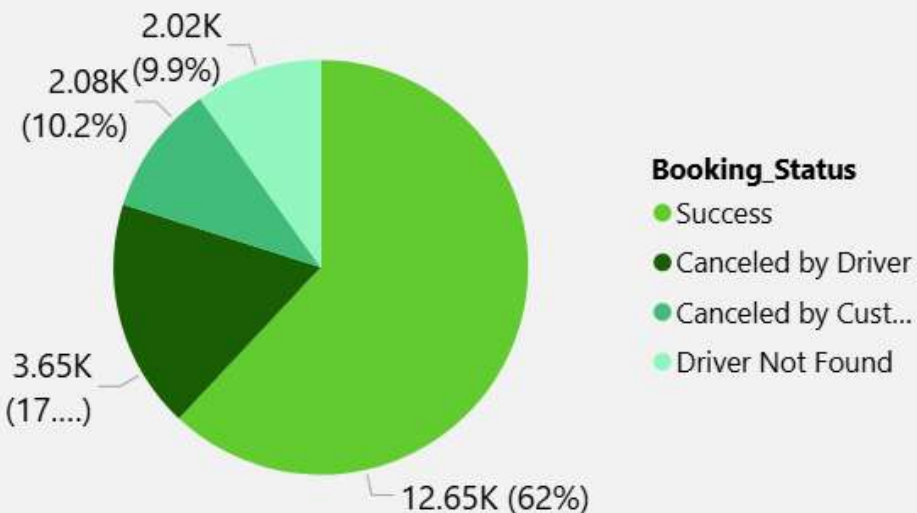
Total Bookings

20.41K

Booking Value

7M

Booking status Breakdown



Ride volume over Time





Overall



Vehicle Type



Revenue



Cancellation



Ratings

| Vehicle Type   | Total Booking Value | Success Booking Value | Avg. Distance Travelled | Total Distance Travelled |
|--|---------------------|-----------------------|-------------------------|--------------------------|
| <br>Prime Sedan | 1.67M               | 1.06M                 | 15.27                   | 44.97K                   |
| <br>Prime SUV   | 1.58M               | 0.96M                 | 15.19                   | 44.73K                   |
| <br>Prime Plus  | 1.67M               | 0.93M                 | 14.87                   | 41.46K                   |
| <br>Mini        | 1.57M               | 0.97M                 | 15.72                   | 45.06K                   |
| <br>Auto       | 3.25M               | 0.99M                 | 6.21                    | 18.12K                   |
| <br>Bike      | 3.25M               | 0.99M                 | 16.16                   | 47.64K                   |
| <br>E-Bike    | 3.28M               | 0.99M                 | 15.68                   | 46.99K                   |



Overall



Vehicle Type



Revenue



Cancellation



Ratings


Date

All

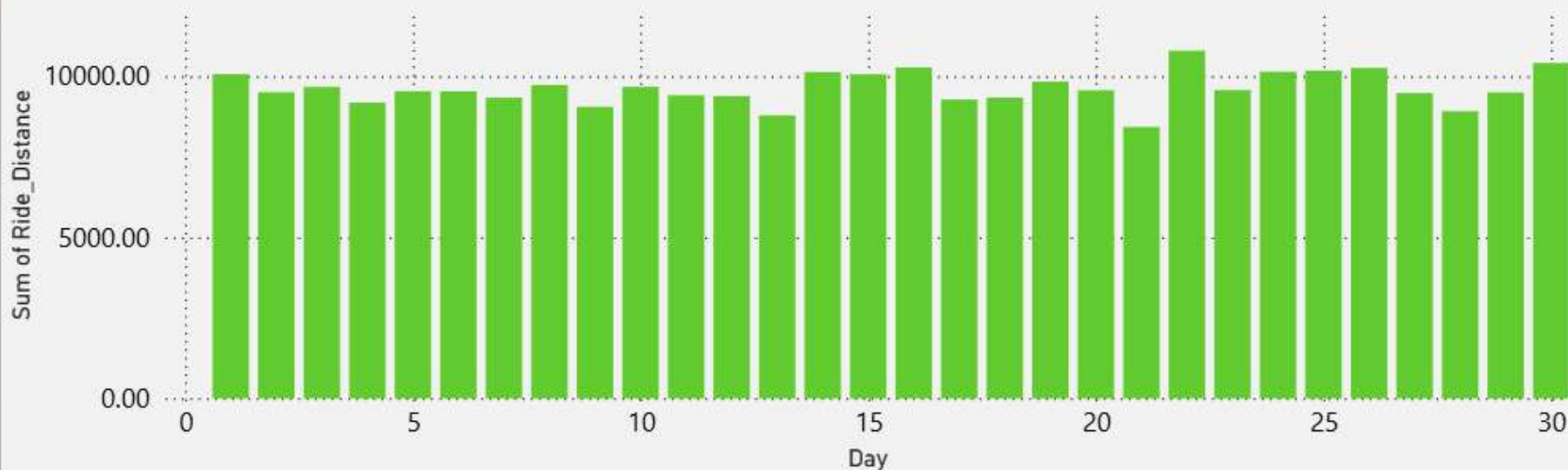
### Revenue by Payment Method



### Top 5 Customers BY Total Booking Value



### Ride Distance Distribution Per Day





Overall



Vehicle Type



Revenue



Cancellation



Ratings

Date

All



Total Bookings

20407

Success Bookings

12652

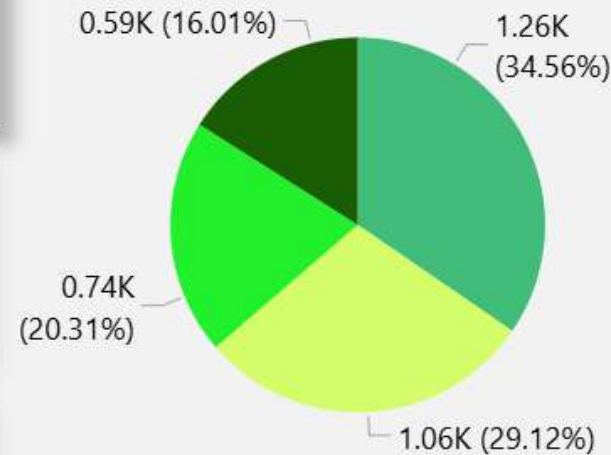
Canceled Bookings

7755

Cancellation Rate(%)

17.91

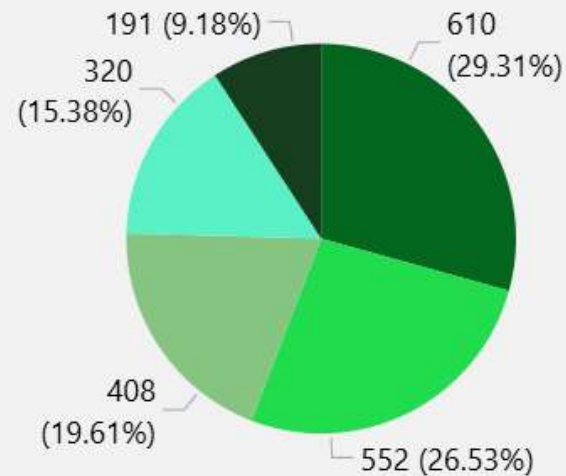
Cancelled By Driver



Canceled\_Rides\_by...

- Personal & Car re...
- Customer related...
- Customer was co...
- More than permi...

Cancelled Ride By Customers



Canceled\_Rides\_by...

- Driver is not mov...
- Driver asked to c...
- Change of plans
- AC is Not working
- Wrong Address



Overall



Vehicle Type



Revenue



Cancellation



Ratings

## Driver Ratings

|             |           |            |      |      |      |        |
|-------------|-----------|------------|------|------|------|--------|
|             |           |            |      |      |      |        |
| Prime Sedan | Prime SUV | Prime Plus | Mini | Auto | Bike | E-Bike |
| 4.00        | 4.00      | 4.01       | 3.99 | 3.99 | 3.99 | 4.00   |

## Customer

|             |           |            |      |      |      |        |
|-------------|-----------|------------|------|------|------|--------|
|             |           |            |      |      |      |        |
| Prime Sedan | Prime SUV | Prime Plus | Mini | Auto | Bike | E-Bike |
| 3.99        | 3.98      | 4.00       | 4.02 | 4.00 | 3.98 | 3.98   |