

Credit Card Transaction Report

Revenue

55M

Amount

44.5M


Total Interest

7.8M

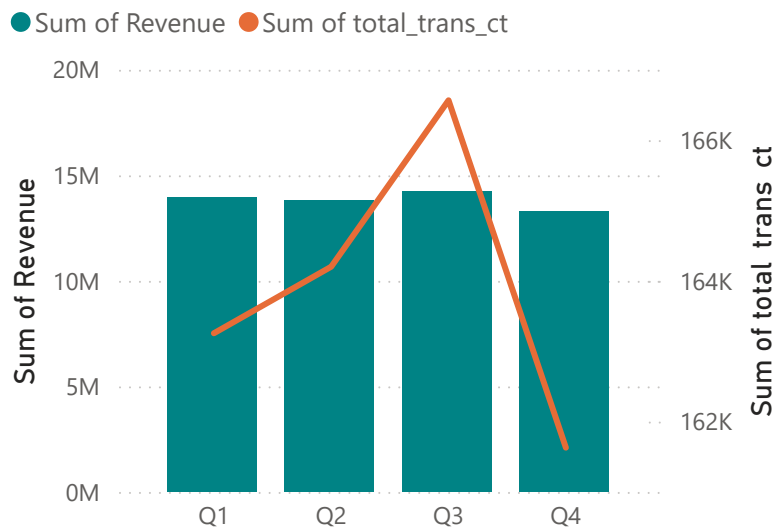
Count

655.7K

| card_category | Sum of Revenue | Sum of total_trans_amt | Sum of interest_earned |
|---------------|----------------|------------------------|------------------------|
| Blue | 4,61,39,397.74 | 36957875 | 64,95,887.74 |
| Silver | 55,86,332.28 | 4586746 | 8,12,081.28 |
| Gold | 24,54,072.16 | 2024078 | 3,73,784.16 |
| Platinum | 11,35,608.05 | 953314 | 1,61,629.05 |
| Total | 5,53,15,410.23 | 44522013 | 78,43,382.23 |



Revenue and Sum of total_trans_ct by qtr



week_start_date

All

F

M

Silver

Blue

Gold


Platinum

Medium

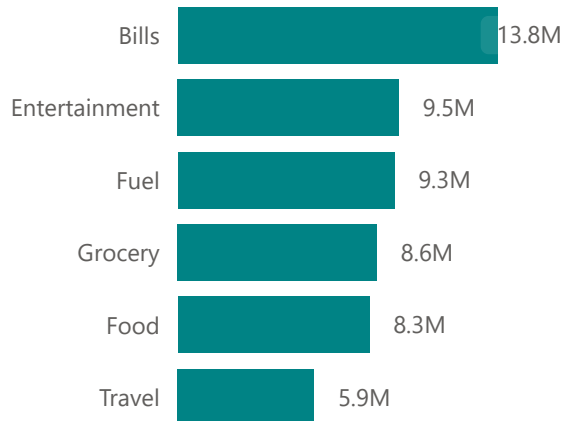
low

High

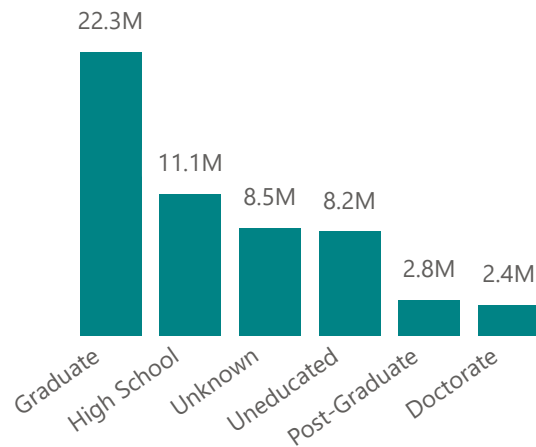
Revenue By Use_chip



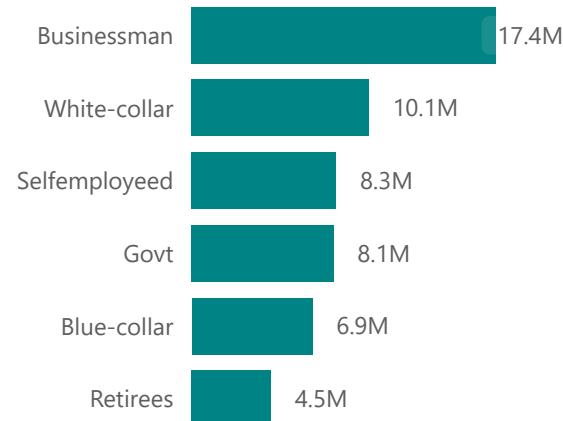
Revenue By Expenditure



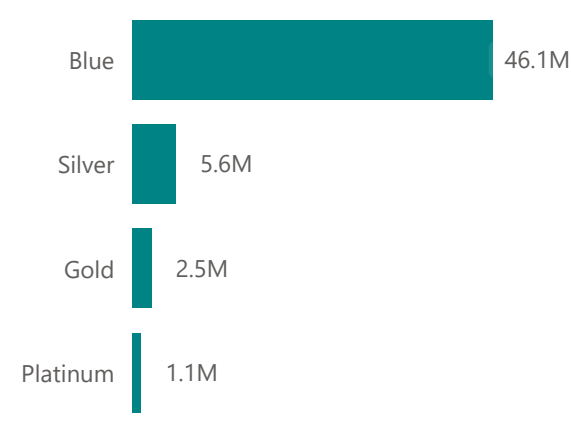
Revenue By Education



Revenue By Profession



Revenue By Category



Credit Card Customer Report

Revenue

55M

Total Interest

7.8M

Income

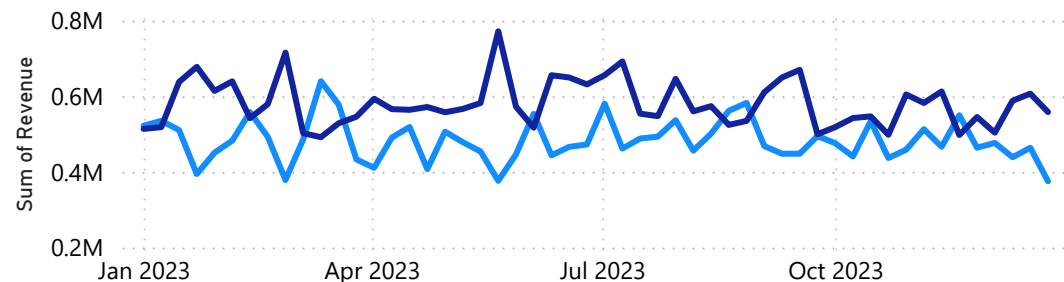
576M

CSS

3.2

Revenue by Week

gender ● F ● M



Q2

Q3

Q1

Q4

week_start_date

All

M

30M

F

25M

Swipe

Online

Chip

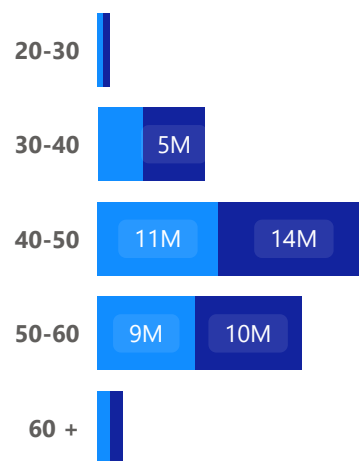
Silver

Blue

Gold

Platinum

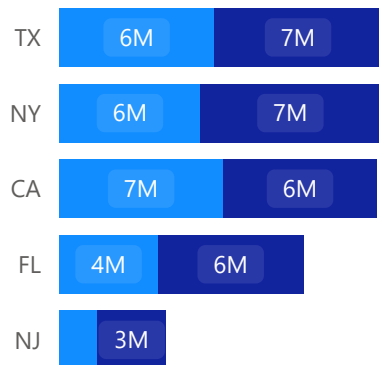
Revenue By Age Group



| customer_job | Sum of Revenue | Sum of interest_earned | Sum of income |
|---------------|----------------|------------------------|---------------|
| Businessman | 1,73,87,832.31 | 25,39,390.31 | 186959919 |
| White-collar | 1,01,14,655.93 | 14,41,073.93 | 103930055 |
| Govt | 81,11,701.37 | 11,60,016.37 | 88773989 |
| Selfemployeed | 82,61,757.81 | 11,19,741.81 | 75313288 |
| Blue-collar | 69,04,278.57 | 9,52,800.57 | 72262158 |
| Retirees | 45,35,184.24 | 6,30,359.24 | 48675030 |
| Total | 5,53,15,410.23 | 78,43,382.23 | 575914439 |

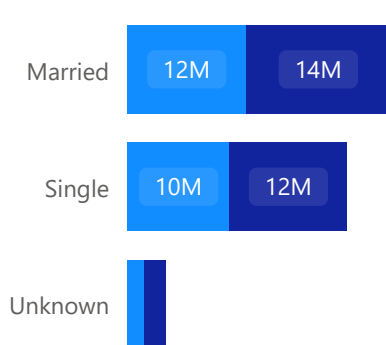
Top 5 States

gender ● F ● M



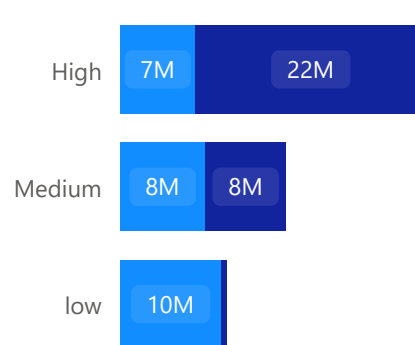
Top 5 States

gender ● F ● M



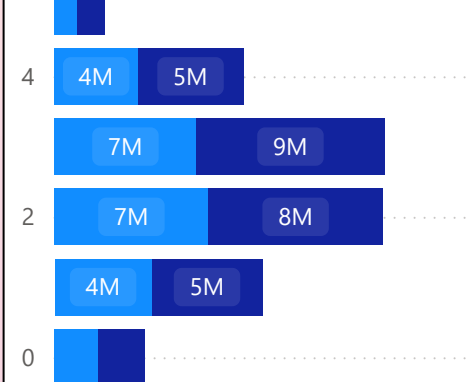
Revenue By Income Group

gender ● F ● M



Dependent Count

gender ● F ● M



Revenue By Education_Level

gender ● F ● M

