

Dashboard

Details

Sales Dashboard - Monthly

Year, Month

Multiple selections

\$80.79K

Sum of Sales

\$7,276

Sum of Profit

17.2%

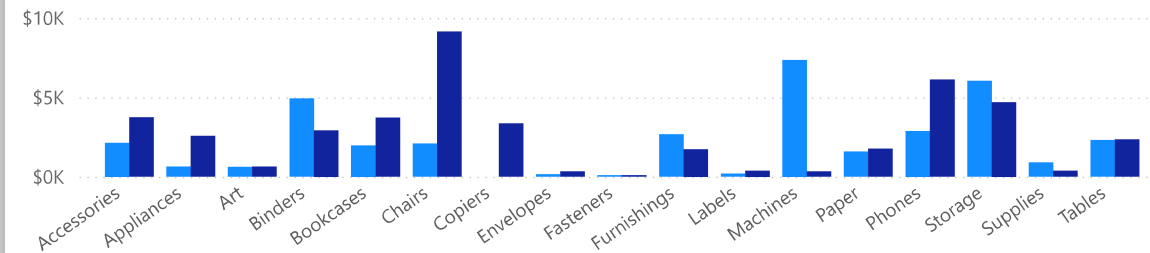
Average of Discount

1620

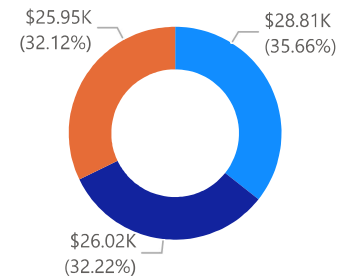
Sum of Quantity

Sum of Sales by Sub-Category and Month

Month ● April ● May

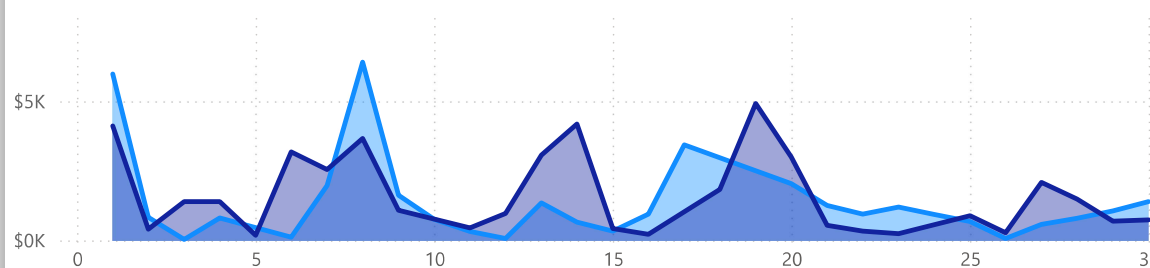


Sum of Sales by Category



Sum of Sales by Day and Month

Month ● April ● May



Customer Name Sum of Sales

Nick Crebassa	\$5,282.70
Caroline Jumper	\$3,740.50
Penelope Sewall	\$3,377.00
Denise Monton	\$2,747.30
Karen Ferguson	\$2,633.60
Sharelle Roach	\$2,613.30
Shahid Collister	\$2,361.50
Brian Moss	\$2,229.20
Total	\$24,985.10